

General Notes

ALL WORK SHALL CONFORM TO NEW YORK STATE ENERGY

CONTRACTORS SHALL FAMILIARIZE THEMSELVES WITH THE EXTENT AND SCOPE OF THE WORK PRIOR TO SUBMITTING BIDS

CONTRACTOR SHALL REVIEW DRAWINGS AND FIELD VERIFY ALL

DIMENSIONS AND CONDITIONS PRIOR TO COMMENCING WORK. THE CONTRACTOR SHALL REPORT ANY DISCREPANCIES, AND ADDRESS ALL QUESTIONS TO ARCHITECT/ENGINEER PRIOR TO

THE CONTRACTOR SHALL SECURE AND PAY FOR ALL REQUIRED

WORK. UPON COMPLETION OF WORK THE CONTRACTOR SHALL

TABLE 3 INDICATES THE SIZE OF THE WATER ARRESTER REQUIRED FOR LONG

RUNS OF PIPING WHICH FEED A SINGLE REMOTE FIXTURE OR APPLIANCE. THE

WATER ARRESTER UNIT SHOULD BE SIZED BY USING TABLE 3 AND LOCATED AS

WATER HAMMER ARRESTER SELECTION CHART

TABLE 3

USED SHOULD BE THE LENGTH OF PIPE FROM POINT OF VALVE CLOSURE TO A POINT OF

RELIEF, SUCH AS LARGE PIPE RISER TWICE THE SIZE OF THE BRANCH LINE, MAIN LINE OR

ALL SIZING RECOMMENDATIONS SHOWN IN TABLE 3 ARE BASED ON AN OPERATING WATER

PRESSURE OF 65 PSI OR UNDER AN AVERAGE VELOCITY BETWEEN 5 AND 10 FEET PER

SECOND. IF OPERATING PRESSURES ARE OVER 65 PSI USE THE NEXT LARGER WATER

HAMMER ARRESTER UNIT. WHEN PRESSURES ARE ANTICIPATED ABOVE 85 PSI A

CLOSURE

SHOCK -

1-5005

1-5030

1-5040

2-5050 3-5050

VALVE

OUTLET —

PERMITS, FEES AND INSPECTIONS PRIOR TO COMMENCING

CONTRACTOR SHALL BE RESPONSIBLE TO DISPOSE OF ALL

CONTRACTOR SHALL BE RESPONSIBLE FOR CLEANING UP

WORK AREAS UPON COMPLETION OF WORK.

SECURE CERTIFICATE OF OCCUPANCY.

AUTHORITY HAVING JURISDICTION.

COMMENCING WORK.

Sizing and Placement of

Water Hammer Arrester (WHA)

5020

PRESSURE REDUCING VALVE IS RECOMMENDED.

OF PIPE

125'

WATER TANK.

CLOSE TO THE POINT OF QUICK CLOSURE AS POSSIBLE.

LONG RUN OF PIPING

WATER

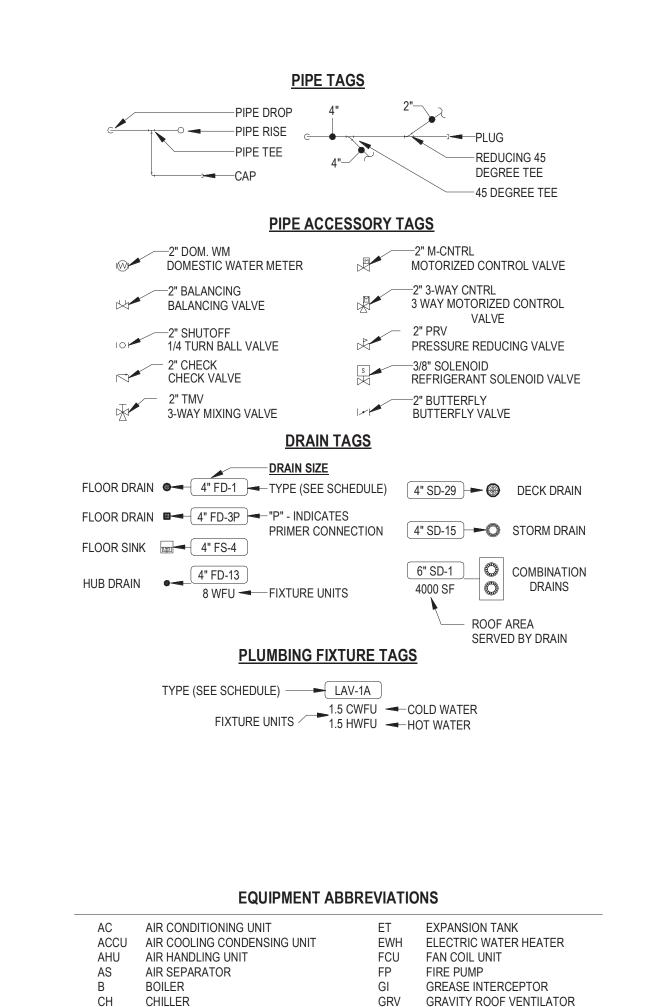
HAMMER

ARRESTER

5030

TABLE 3 SHOWS LENGTHS OF RUN OF BRANCH PIPING. THE LENGTH OF RUN

CODE. NATIONAL STANDARD PLUMBING CODE 20158 AND ALL OTHER APPLICABLE CODES, ORDINANCES, AND LOCAL



COOLING TOWER

DUCT MOUNTED COIL

DBP DOMESTIC WATER BOOSTER PUMP

DOMESTIC WATER CIRCULATING PUMP

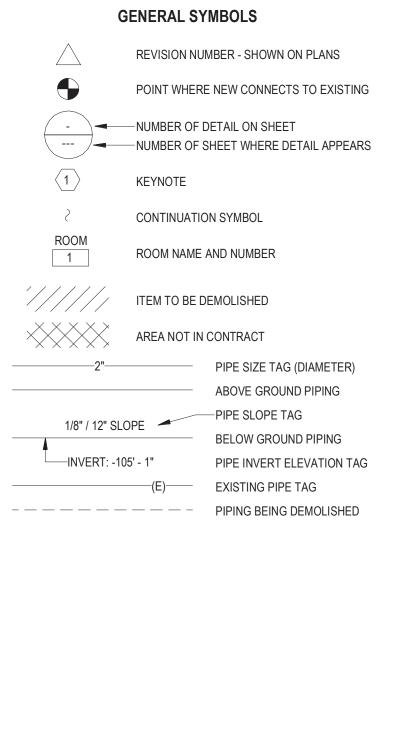
Plumbing General Notes

CUH CABINET UNIT HEATER

CHWP CHILLED WATER PUMP

EXHAUST FAN

EDC ELECTRIC DUCT COIL



Plumbing System Materials

PIPE LEGEND

------REF-S----

REF-HG

_____STM____

------CDR-----

_____CWV____

_____CA____

_____CW___

______F-CW____

______HW____

———————HW-R——

— — — — — — GV- —

_____GW___

- - - - - - - - - - IW- - -

_ _ _ _ _ _ OV_ _

_____PD-___

PIPING SHALL BE SCHEDULE 40 SOLID WALL PVC WITH PRIMED &

PIPING SHALL BE SCHEDULE 40 SOLID WALL PVC WITH PRIMED &

WEIGHT CAST IRON PIPE WITH NEOPRENE (TY-SEAL) GASKETS

PIPING SHALL BE SCHEDULE 40 SOLID WALL PVC WITH PRIMED &

PIPING SHALL BE SCHEDULE 40 SOLID WALL PVC WITH PRIMED &

PIPING SHALL BE SCHEDULE 40 SOLID WALL PVC WITH PRIMED &

PIPING SHALL BE SCHEDULE 40 SOLID WALL PVC WITH PRIMED &

PIPING SHALL BE PIPING SHALL BE CPVC WITH SOLVENT WELD JOINTS. PIPING SHALL BE PIPING SHALL BE CPVC WITH SOLVENT WELD JOINTS.

PIPING SHALL BE PIPING SHALL BE CPVC WITH SOLVENT WELD JOINTS

PIPING SHALL BE PEX, HOME RUN MANIFOLD SYSTEM. CONNECT PEX WITH ASTM F2080 EXPANSION FITTINGS AND COMPRESSION SLEEVES – WITH

CEMENTED PVC SOCKET FITTINGS

CEMENTED PVC SOCKET FITTINGS.

CEMENTED PVC SOCKET FITTINGS.

CEMENTED PVC SOCKET FITTINGS

CEMENTED PVC SOCKET FITTINGS.

CEMENTED PVC SOCKET FITTINGS.

CHILLED WATER RETURN

CHILLED WATER SUPPLY

CONDENSATE DRAINAGE

CONDENSER WATER RETURN

CONDENSER WATER SUPPLY

GEOTHERMAL WATER RETURN

GEOTHERMAL WATER SUPPLY

HEATING WATER RETURN

HEATING WATER SUPPLY

NATURAL GAS

PROPANE GAS

REFRIGERANT-LIQUID

REFRIGERANT-SUCTION

REFRIGERANT-HOT GAS

STEAM

CONDENSATE RETURN

COMBINATION WASTE & VENT

COMPRESSED AIR

DOMESTIC COLD WATER

HARD COLD WATER

SOFT COLD WATER

FILTERED COLD WATER

REVERSE OSMOSIS WATER

HOT WATER

HOT WATER 140°

HOT WATER RECIRCULATION

HOT WATER RECIRCULATION 140°

GREASE VENT

GREASE WASTE

INDIRECT WASTE

OIL VENT

OIL WASTE

PUMP DISCHARGE

SANITARY VENT

SANITARY SEWER

SOLAR HOT WATER RETURN

SOLAR HOT WATER SUPPLY

OVERFLOW STORM DRAINAGE

| Sheet
Number | Sheet Name |
|-----------------|--|
| P0.01 | NOTES, SYMBOLS & ABBREVIATIONS |
| P2.01 | PLUMBING / SANITARY SEWER AND VENTING PLAN LEVEL 1 |
| P2.01 | PLUMBING / SANITARY SEWER AND VENTING PLAN LEVEL 1 PLUMBING / SANITARY SEWER AND VENTING PLAN LEVEL 2 |
| | PLUMBING / SANITARY SEWER AND VENTING PLAN LEVEL 2 PLUMBING / DOMESTIC WATER PLAN LEVEL 1 |
| P2.03 | PLUMBING / DOMESTIC WATER PLAN LEVEL 1 PLUMBING / DOMESTIC WATER PLAN LEVEL 2 |
| P2.04 | |
| P2.05 | PLUMBING / GAS PIPING PLAN LEVEL 1 |
| P2.06 | PLUMBING / GAS PIPING PLAN LEVEL 2 |
| P2.07 | PLUMBING / STORM PIPING PLAN LEVEL 1 |
| P2.08 | PLUMBING / STORM PIPING PLAN LEVEL 2 |
| P2.09 | PLUMBING / SANITARY, STORM & GAS ROOF PLAN |
| P4.01 | ENLARGED SANITARY SEWER AND VENTING PLANS 1 |
| P4.02 | ENLARGED SANITARY SEWER AND VENTING PLANS 2 |
| P4.03 | ENLARGED DOMESTIC WATER PIPING PLANS LEVEL 1 |
| P4.04 | ENLARGED DOMESTIC WATER PIPING PLANS LEVEL 2 |
| P5.01 | SANITARY RISERS - LEVEL 1 |
| P5.02 | SANITARY RISERS - LEVEL 2 |
| P5.05 | DOMESTIC WATER RISERS - LEVEL 1 |
| P5.06 | DOMESTIC WATER RISERS - LEVEL 2 |
| P5.07 | GAS RISERS & DETAILS |
| P5.08 | STORM RISERS & DETAILS |
| P6.01 | PLUMBING SCHEDULE & DETAILS |
| P6.02 | PLUMBING DETAILS |

Merlino Design Partnership, Inc. 2200 Renaissance Blvd, Suite 300, Gulph Mills, PA 19406 p. 610.313.9550 **MEPFP ENGINEER** LAN Associates Engineering, Planning, Architecture Surveying, LLP 252 Main Street, Goshen, NY 10924 p. 201.447.6400 HCM/LCS BROADVIEW SENIOR LIVING AT PURCHASE COLLEGE

700 E. Pratt St, Suite 1200, Baltimore, MD 21202

952 Ridgebrook Road, suite 1700, Sparks MD 21152

300 West Chestnut Street, Suite 201, Ephrata, PA 17522

ARCHITECT HCM Design, Inc.

p. 410. 837. 7311

p. 410.467.2377

FOOD SERVICE

p. 717.733.5810

STRUCTURAL ENGINEER

Scopos Hospitality Group

INTERIOR DESIGNER

Morabito Consultants

- SI NO

hord coplan macht

ARCHITECTURE LANDSCAPE ARCHITECTURE PLANNING INTERIOR DESIGN



LAN ASSOCIATES Engineering, Planning, Architecture, Surveying, LLP PROFESSIONAL CERTIFICATION: I CERTIFY THAT THESE DOCUMENTS WERE PREPARED OR APPROVED BY ME, AND THAT I AM A DULY LICENSED ENGINEER UNDER THE LAWS OF THE STATE OF NEW YORK. LICENSE NUMBER: 090385 EXPIRATION DATE: 10/31/23

no. date revision

BROADVIEW - SENIOR LIVING AT PURCHASE COLLEGE - ASSISTED LIVING & MEMORY CARE (AL/MC)

4.1308.01

4/30/21 Scale

1/8" = 1'-0" Drawing NOTES, SYMBOLS &

ABBREVIATIONS

PERMIT / GMP SET

© Hord Coplan Macht, Inc.

DEMOLISHED MATERIAL OF SITE IN AN APPROVED MANNER.

PLUMBING CONTRACTOR TO PROCURE AND PAY FOR ALL NECESSARY PERMITS AND LICENSES REQUIRED TO CARRY OUT WORK, OBTAIN AND PAY FOR ALL NECESSARY

INSTALLATION TO COMPLY WITH ALL FEDERAL, STATE, MUNICIPAL LAWS, AND ALL CODES, RULES, ORDINANCES, AND REGULATIONS OF HEALTH, PUBLIC OR OTHER AUTHORITIES CONTROLLING OR LIMITING THE METHODS, MATERIALS TO BE USED OR ACTIONS OF THOSE EMPLOYED IN THE WORK

HWP HEATING WATER PUMP

HRU HEAT RECOVERY UNIT

RE RETURN/EXHAUST FAN

RTU ROOFTOP UNIT SUMP PUMP

WH WATER HEATER

UH UNIT HEATER

PRV POWER ROOF VENTILATOR

PIPE INSTALLATION AS FOLLOWS: 3.A. RUN ALL PIPING CONCEALED IN CEILINGS, WALLS AND PARTITIONS ALL PIPING TO BE PITCHED TO LOW POINTS WITH DRAIN VALVES, SOIL, STORM, AND

WASTE TO BE SLOPED @ 1/8" PER FOOT MIN. SLEEVE PIPING THAT PASSES THROUGH WALLS FLASH ALL PIPING THAT PASSES THROUGH ROOF.

PROVIDE ROD HANGERS WITH CLEVIS PIPE SUPPORT PER NATIONAL PLUMBING PROVIDE VALVES REQUIRED FOR COMPLETE CONTROL OF ALL SYSTEMS. STOP

VALVES FOR SUPPLY TO ALL FIXTURES TO BE CHROME PLATED WHERE EXPOSED. PROVIDE ACCESS DOORS FOR ALL CONCEALED VALVES AND CLEANOUTS

PLUMBING CONTRACTOR TO CARRY OUT PERIODIC CLEANING TO REMOVE RUBBISH ETC. LEAVE PREMISES FREE FROM DEBRIS, AND DISCARDED MATERIALS. AFTER INSTALLATION. CLEAN FIXTURES, FITTINGS, ETC. AND LEAVE READY FOR USE.

BRASS FITTINGS AND SLEEVES. HOT PIPING SHALL BE PEX, HOME RUN MANIFOLD SYSTEM. CONNECT PEX WITH ASTM F2080 EXPANSION FITTINGS AND COMPRESSION SLEEVES - WITH BRASS FITTINGS AND SLEEVES CERTIFICATES OF APPROVAL FOR WORK, AND PAY FOR ANY LEGAL FEES. CONDENSATE: PIPING SHALL BE SCHEDULE 40 SOLID WALL PVC WITH SOLVENT WELD ADDITIONAL INFORMATION - PVC PIPE AND FITTINGS: SOLID-WALL PVC PIPE: ASTM D 2665, DRAIN, WASTE, AND VENT. PVC SOCKET FITTINGS: ASTM D 2665, MADE TO ASTM D 3311, DRAIN, WASTE, AND VENT PATTERNS AND TO FIT SCHEDULE 40 PIPE ADHESIVE PRIMER: ASTM F 656. ADHESIVE PRIMER SHALL HAVE A VOC CONTENT OF 550 G/L OR LESS WHEN CALCULATED ACCORDING TO 40 CFR 59, SUBPART D (EPA METHOD 24). ASTM D 2564. PVC SOLVENT CEMENT SHALL HAVE A VOC CONTENT SOLVENT CEMENT: OF 510 G/L OR LESS WHEN CALCULATED ACCORDING TO 40 CFR 59, SUBPART D (EPA METHOD 24). GAS (NATURAL GAS): ABOVE GROUND PIPING SHALL BE SHALL BE SCHEDULE 40 BLACK STEEL WITH MALLEABLE IRON SCREWED FITTINGS (PIPE SIZES 2-1/2" & SMALLER) AND WELDED FITTINGS (PIPE SIZES 3" & LARGER) BELOW GROUND PIPE SHALL BE POLYETHYLENE (PE) PLASTIC PIPE WITH HEAT-FUSED JOINTS & FITTINGS IN ACCORDANCE WITH ASTM D 2513. ("JM EAGLE" OR APPROVED EQUAL). PROVIDE APPROVED ANODELESS RISERS TO TRANSITION BETWEEN UNDERGROUND PE PIPE AND ABOVE GROUND BLACK IRON PIPE. PROVIDE A YELLOW INSULATED COPPER TRACER WIRE ADJACENT TO ALL UNDERGROUND NONMETALLIC GAS PIPE. THE TRACER WIRE SHALL TERMINATE ABOVE GRADE AT EACH END OF THE NONMETALLIC PIPE. **INSULATION:** ALL DOMESTIC HOT AND COLD WATER PIPING SHALL BE INSULATED WITH FIBERGLASS PIPE INSULATION WITH ASJ JACKET. REFER TO SPECIFICATIONS FOR INSULATION THICKNESS. ALL STORM PIPING, CONDUCTORS, LEADERS, AND ROOF DRAIN PANS ABOVE GRADE SHALL BE INSULATED WITH FIBERGLASS PIPE INSULATION WITH ASJ JACKET. REFER TO SPECIFICATIONS FOR INSULATION THICKNESS.

WASTE: ABOVE GROUND **BELOW GROUND** CENTRAL KITCHEN PIPING FROM CENTRAL KITCHEN SHALL BE BELL AND SPIGOT SERVICE BELOW GROUND BELOW GROUND **DOMESTIC WATER:** (EXCEPT WITHIN IL APARTMENTS) HOT RETURN DOMESTIC WATER FOR WITHIN IL APARTMENTS ONLY: ALL CONDENSATE DRAIN PIPING SHALL BE INSULATED WITH 1" THICK FLEXIBLE ELASTOMERIC

PROJECT.

SPECIFICATIONS, THE MOST STRINGENT REQUIREMENTS SHALL BE APPLIED FOR

WHEN THE DISCREPANCY OCCURS BETWEEN DESIGN DRAWINGS AND

INSTALL INSULATION AT EXPOSED PIPING AT ALL LAVATORIES AS FOLLOW: LAVATORY P-TRAP

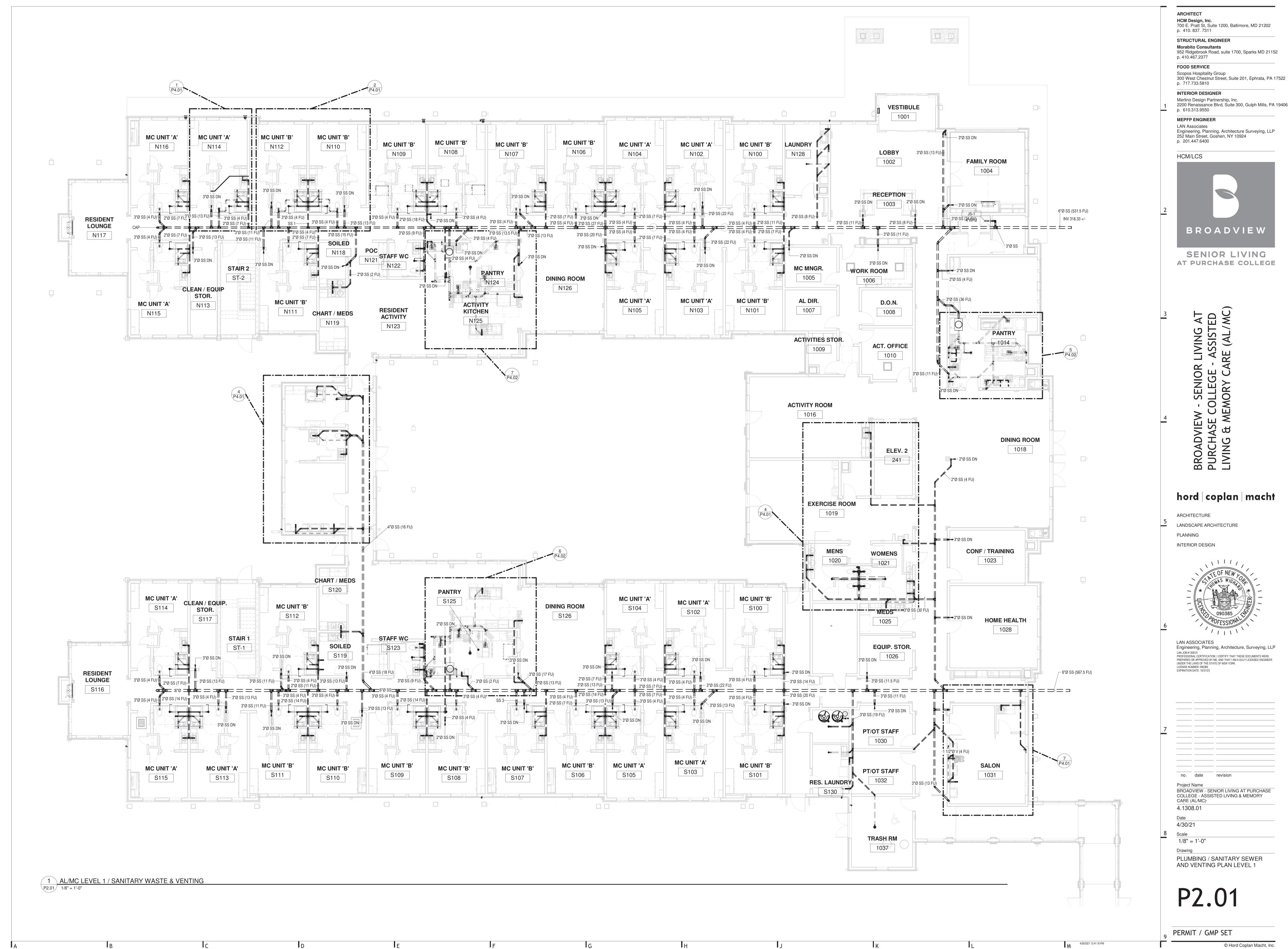
AND ANGLE VALVE ASSEMBLIES SHALL BE INSULATED WITH "HANDI LAV-GUARD" FULLY MOLDED

INSULATION (AP ARMAFLEX BLACK LAPSEAL OR APPROVED EQUAL).

PVC INSULATION KIT #102 BY TRUEBRO OR APPROVED EQUAL.

ACCESSIBLE PIPE INSULATION:

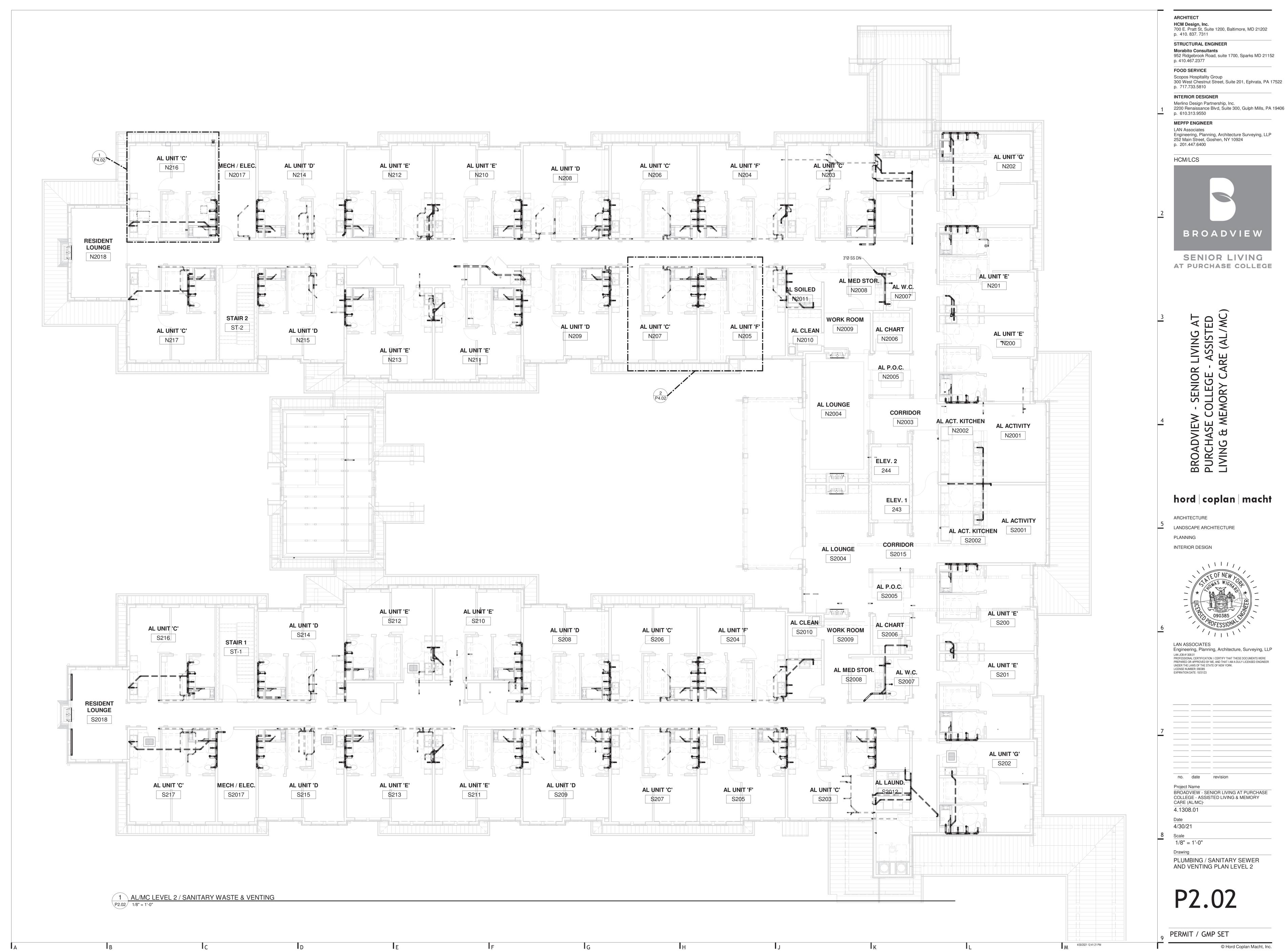
4/30/2021 12:40:57 PM



SENIOR LIVING

Engineering, Planning, Architecture, Surveying, LLP

© Hord Coplan Macht, Inc.



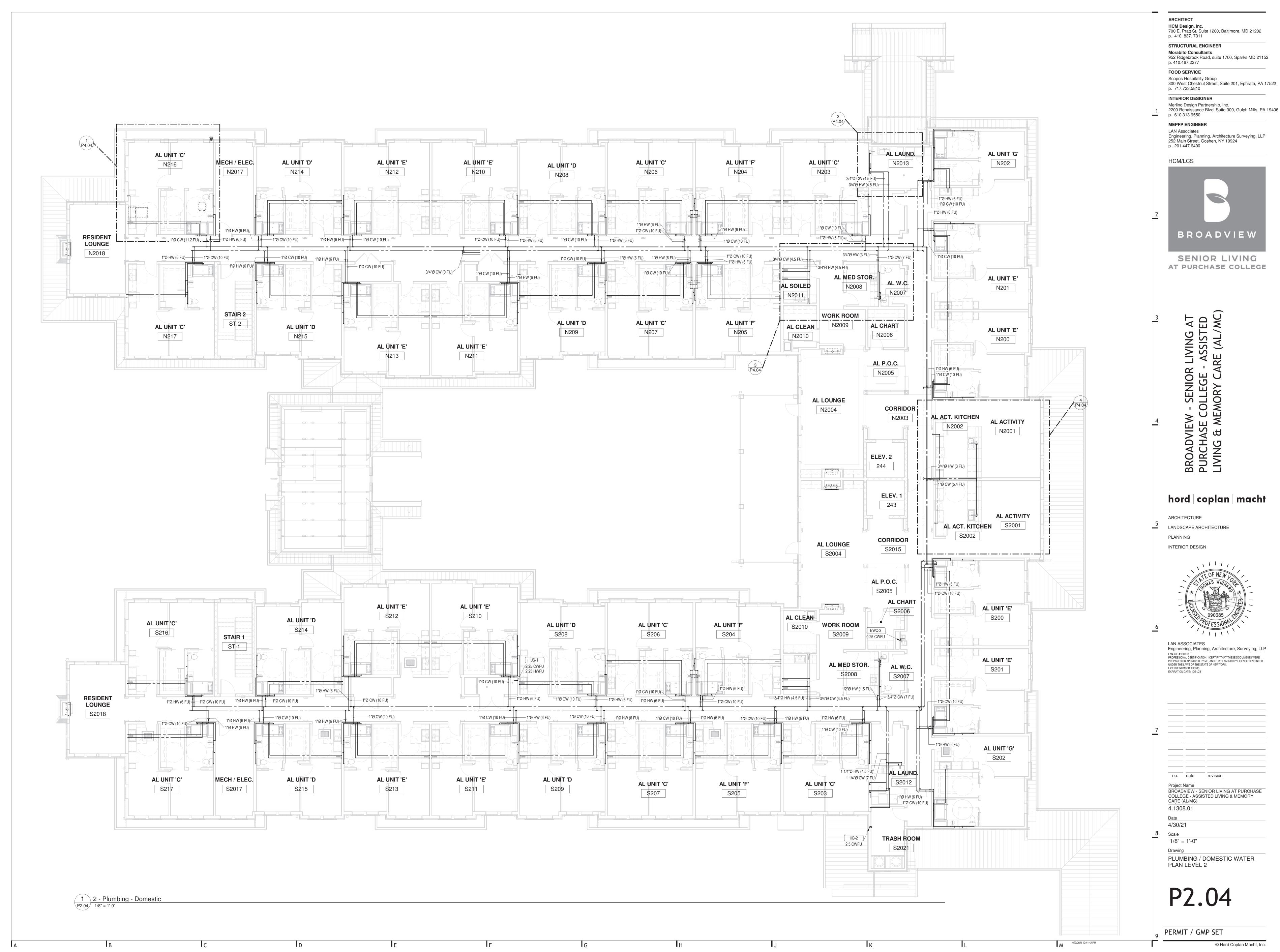




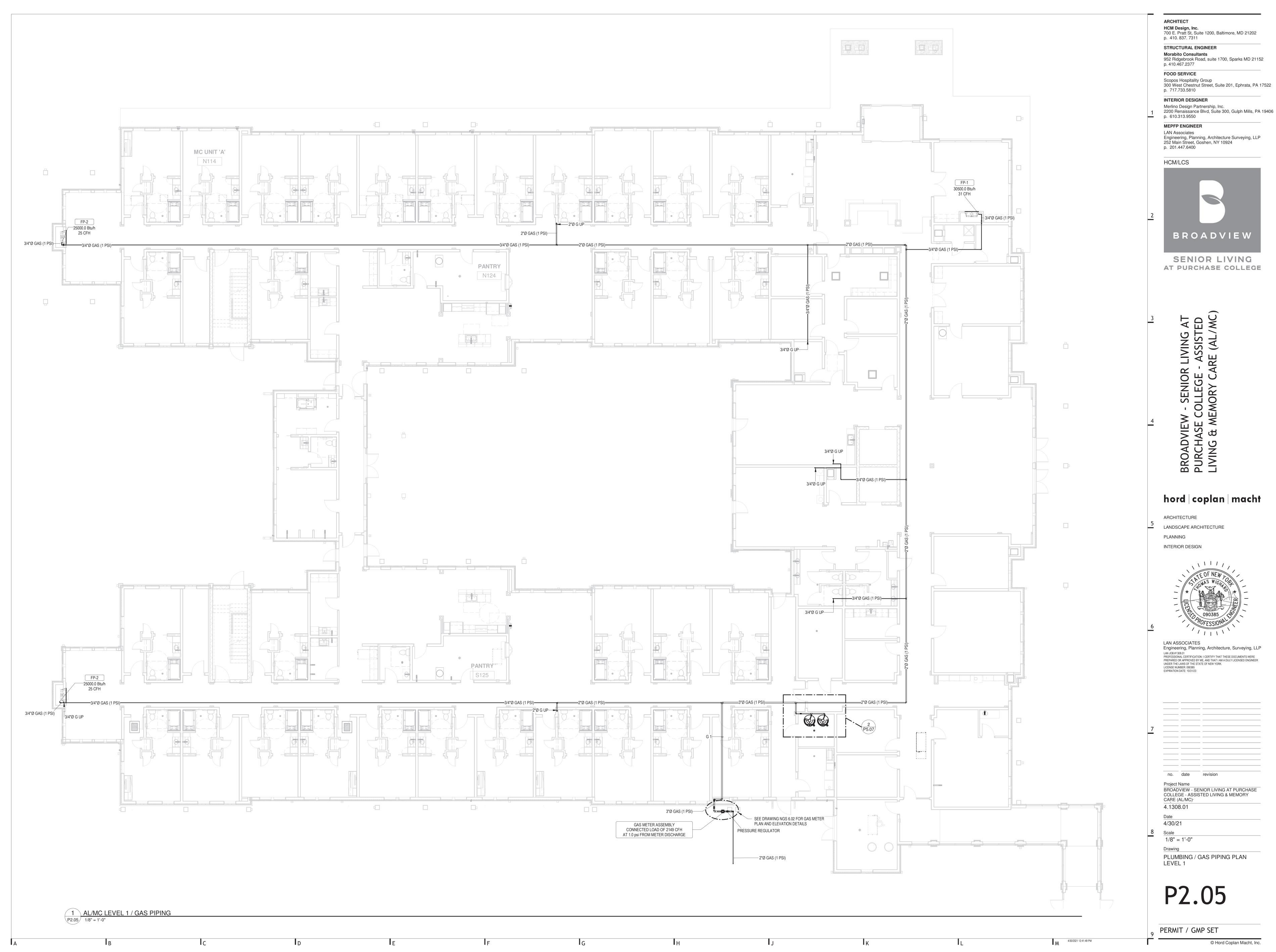


SENIOR LIVING

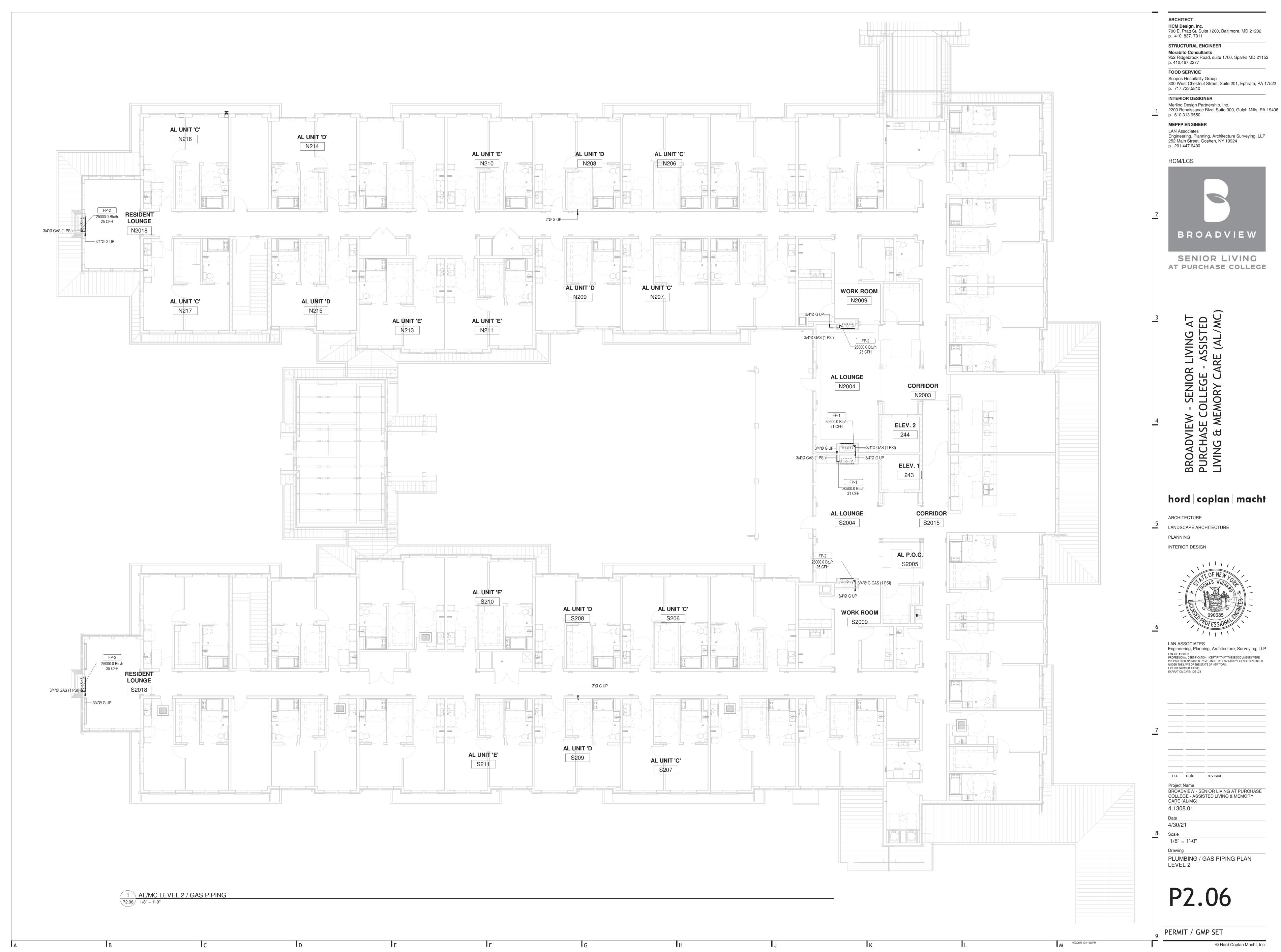
Engineering, Planning, Architecture, Surveying, LLP PREPARED OR APPROVED BY ME, AND THAT I AM A DULY LICENSED ENGINEER





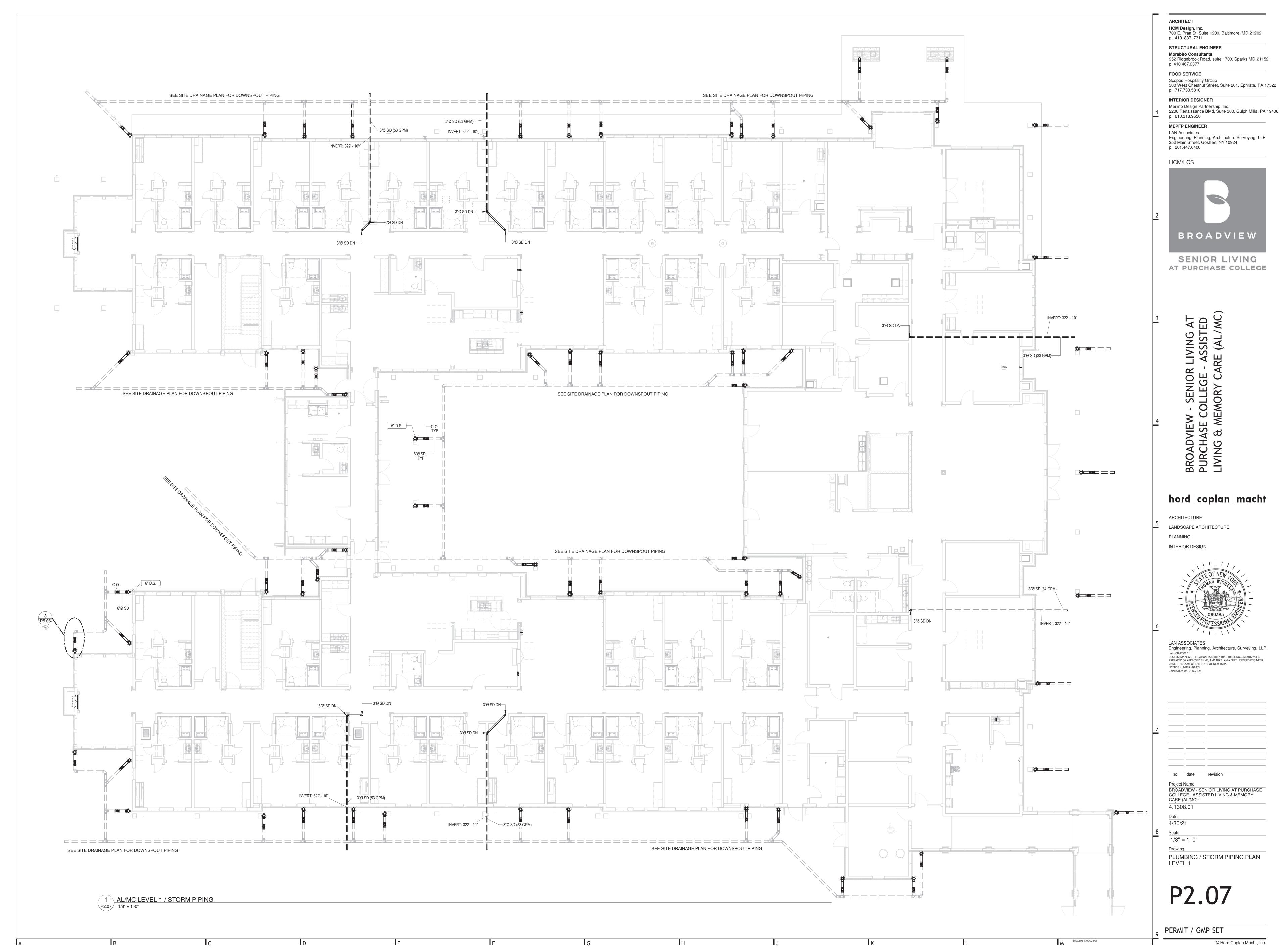


Scopos Hospitality Group 300 West Chestnut Street, Suite 201, Ephrata, PA 17522



Scopos Hospitality Group 300 West Chestnut Street, Suite 201, Ephrata, PA 17522



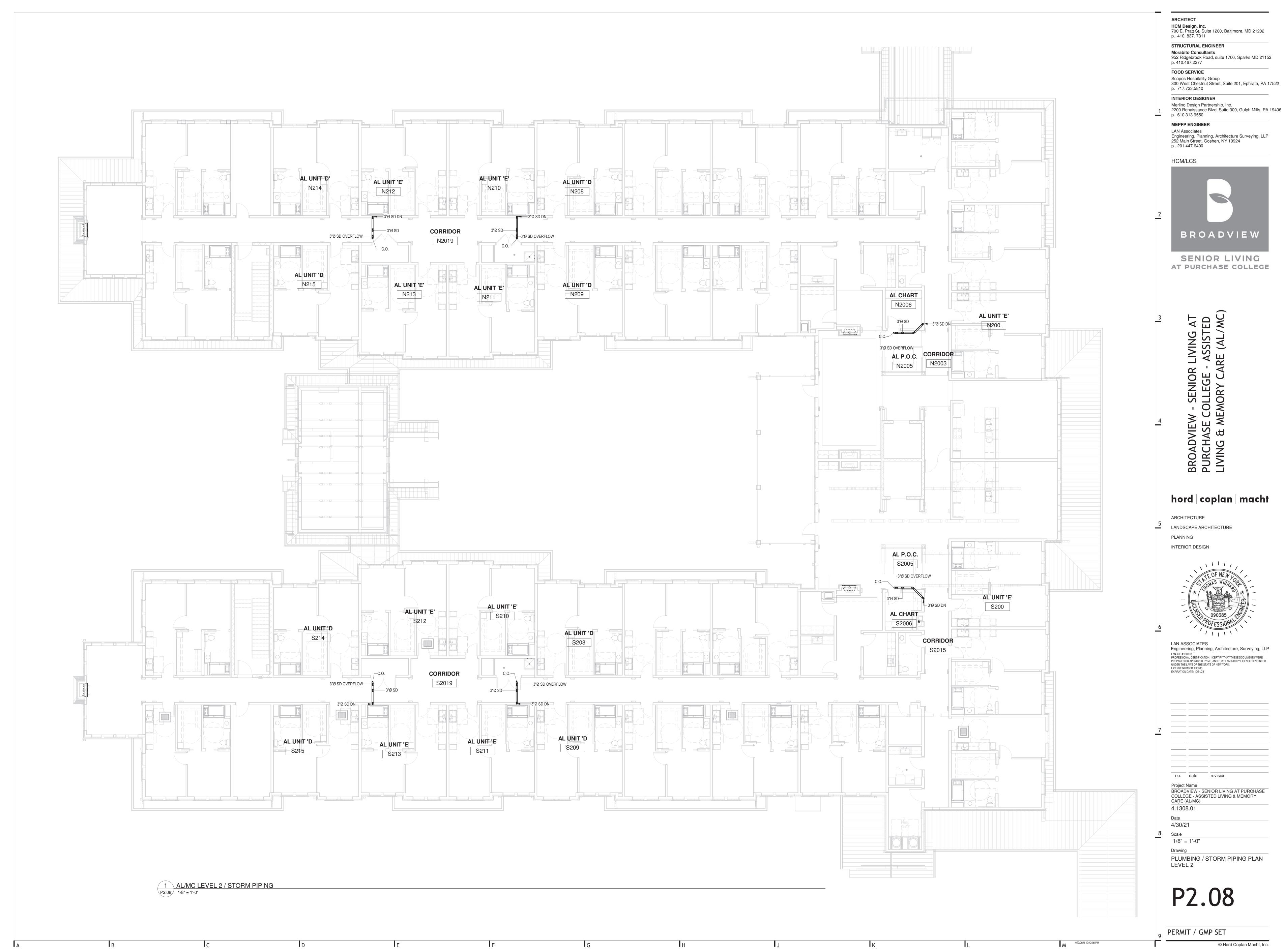




SENIOR LIVING



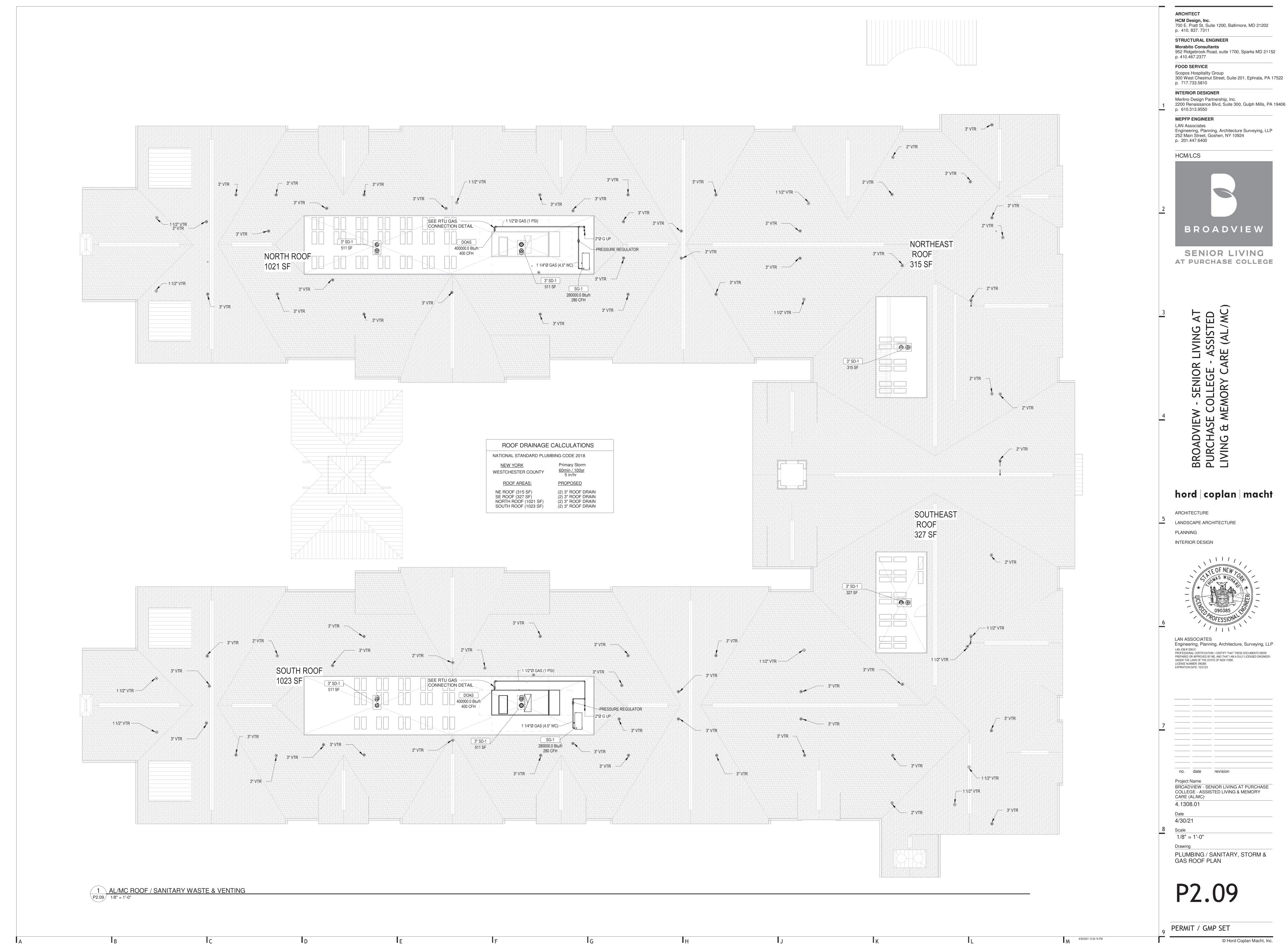
LAN ASSOCIATES Engineering, Planning, Architecture, Surveying, LLP



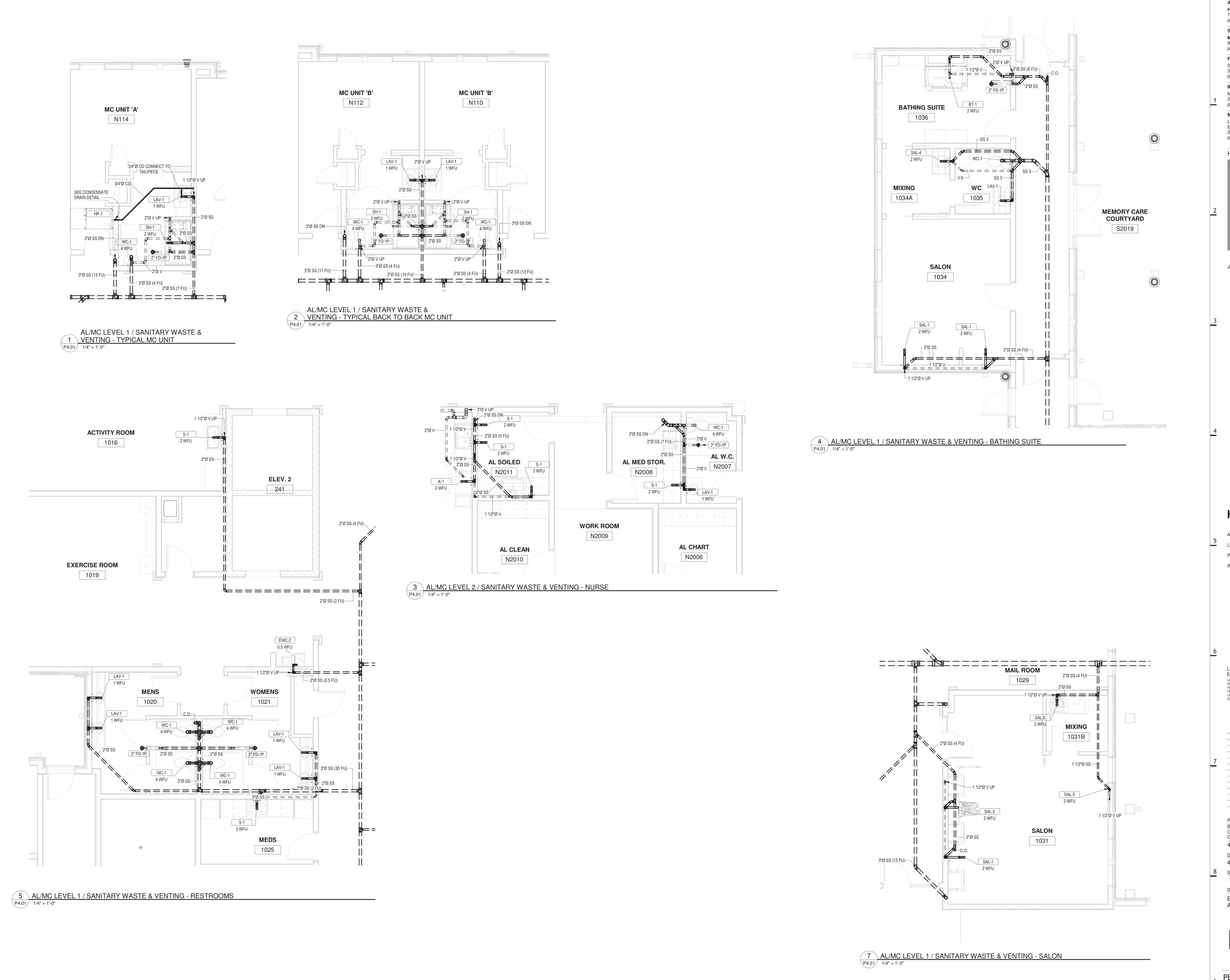
HCM Design, Inc. 700 E. Pratt St, Suite 1200, Baltimore, MD 21202

Morabito Consultants 952 Ridgebrook Road, suite 1700, Sparks MD 21152





BROADVIEW



ARCHITECT **HCM Design, Inc.** 700 E. Pratt St, Suite 1200, Baltimore, MD 21202 p. 410. 837. 7311

STRUCTURAL ENGINEER

Morabito Consultants 952 Ridgebrook Road, suite 1700, Sparks MD 21152 p. 410.467.2377

FOOD SERVICE

Scopos Hospitality Group 300 West Chestnut Street, Suite 201, Ephrata, PA 17522 p. 717.733.5810 INTERIOR DESIGNER

Merlino Design Partnership, Inc. 2200 Renaissance Blvd, Suite 300, Gulph Mills, PA 19406 p. 610.313.9550

MEPFP ENGINEER LAN Associates Engineering, Planning, Architecture Surveying, LLP 252 Main Street, Goshen, NY 10924 p. 201.447.6400

HCM/LCS BROADVIEW

SENIOR LIVING AT PURCHASE COLLEGE

hord | coplan | macht

ARCHITECTURE LANDSCAPE ARCHITECTURE PLANNING

INTERIOR DESIGN



LAN ASSOCIATES Engineering, Planning, Architecture, Surveying, LLP LAN JOB #1308.01
PROFESSIONAL CERTIFICATION: I CERTIFY THAT THESE DOCUMENTS WERE
PREPARED OR APPROVED BY ME, AND THAT I AM A DULY LICENSED ENGINEER
UNDER THE LAWS OF THE STATE OF NEW YORK.
LICENSE NUMBER: 090385
EXPIRATION DATE: 10/31/23

BROADVIEW - SENIOR LIVING AT PURCHASE COLLEGE - ASSISTED LIVING & MEMORY

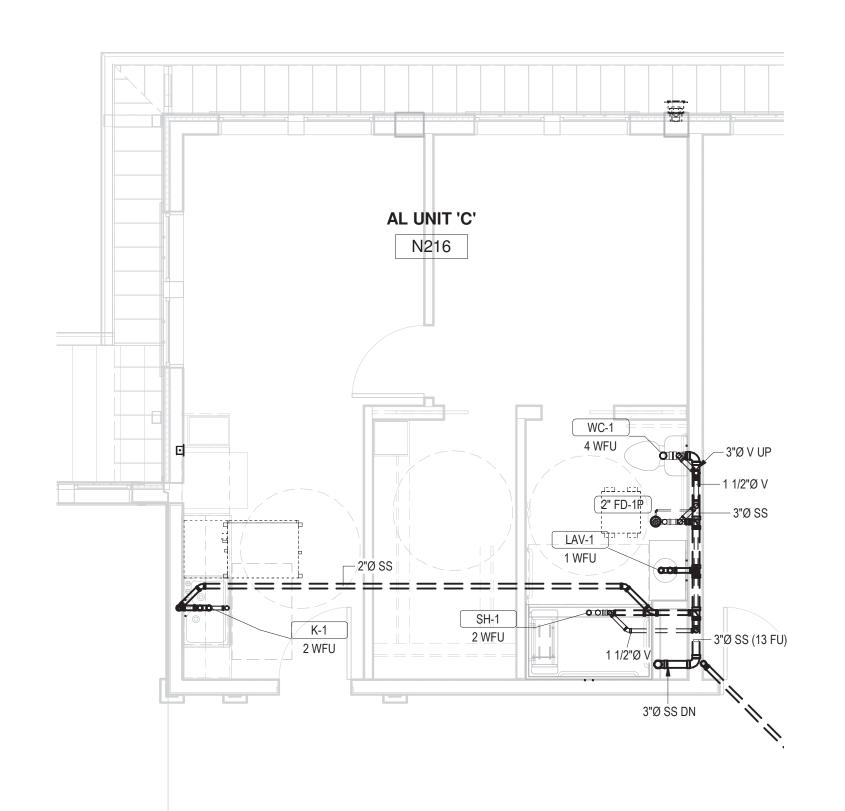
CARE (AL/MC)-4.1308.01 Date 4/30/21

Scale 1/4" = 1'-0" Drawing
ENLARGED SANITARY SEWER
AND VENTING PLANS 1

P4.01

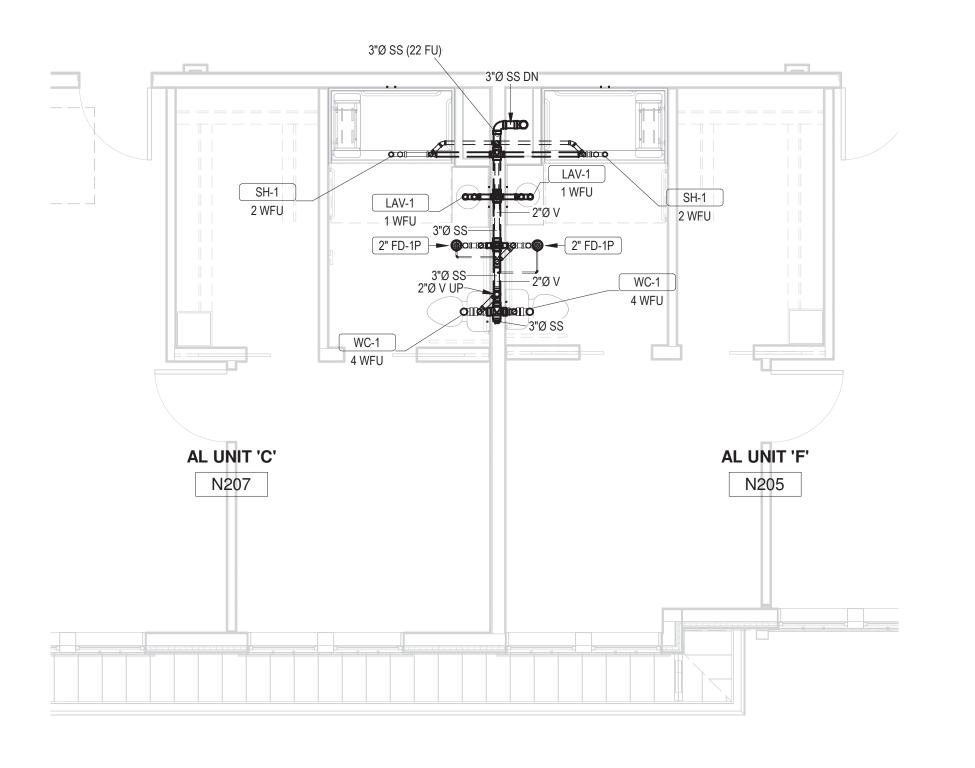
4/30/2021 12:42:24 PM

PERMIT / GMP SET © Hord Coplan Macht, Inc.

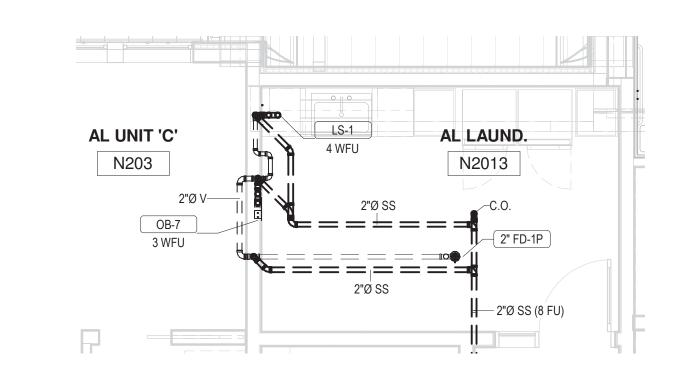


1 AL/MC LEVEL 2 / SANITARY WASTE & VENTING - TYPICAL AL UNIT

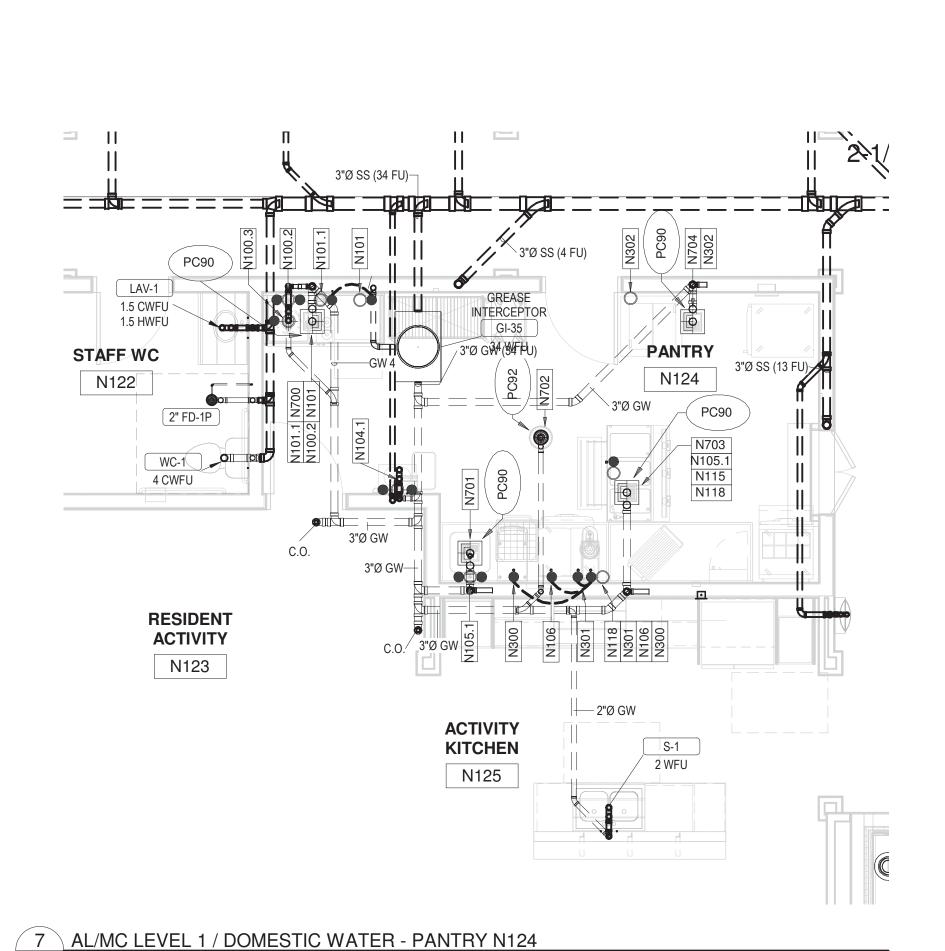
P4.02 1/4" = 1'-0"

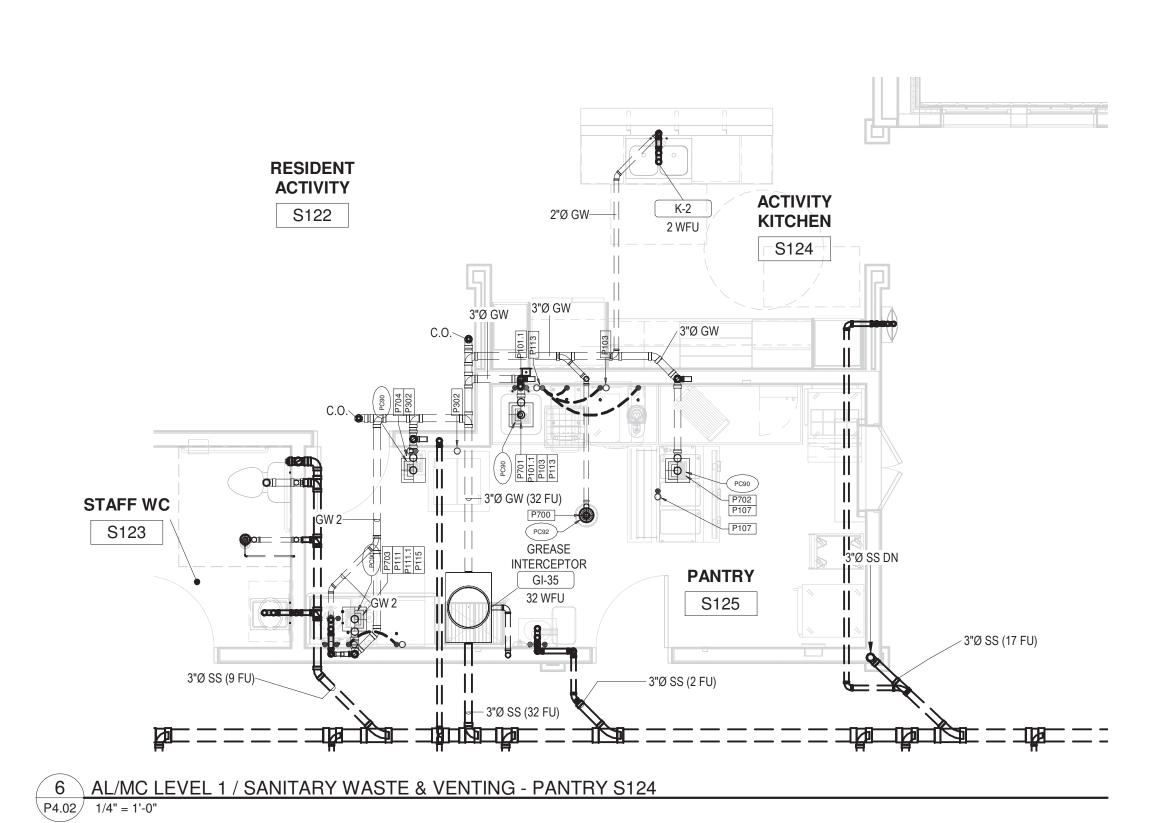


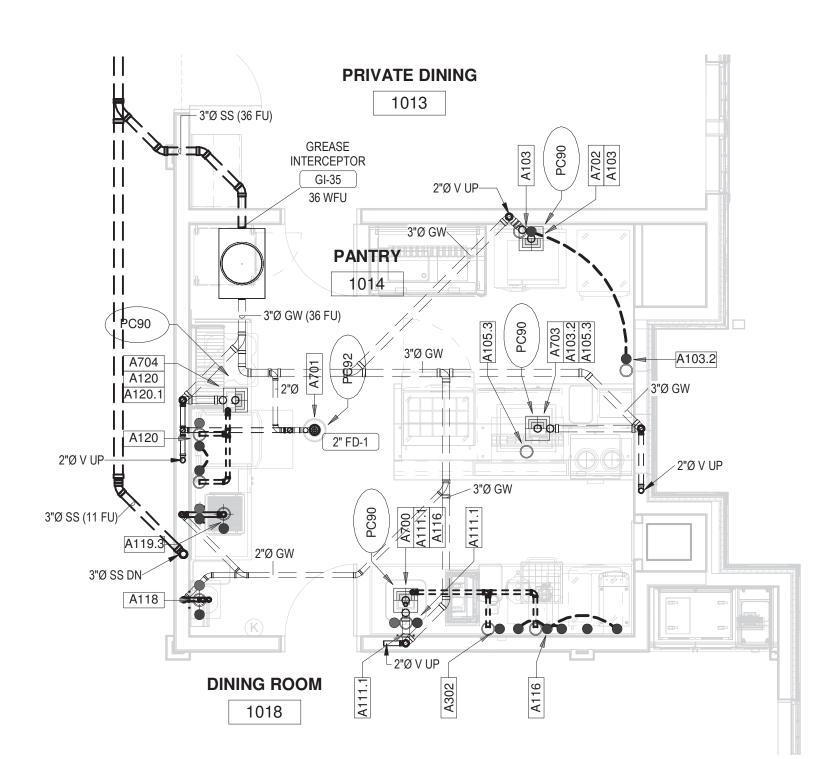
2 AL/MC LEVEL 2 / SANITARY WASTE & VENTING - TYPICAL BACK TO BACK AL UNIT
P4.02 1/4" = 1'-0"



3 AL/MC LEVEL 2 / SANITARY WASTE & VENTING - TYPICAL AL LAUNDRY
P4.02 1/4" = 1'-0"







5 AL/MC LEVEL 1 / SANITARY WASTE & VENTING - PANTRY ROOM 1014
P4.02 1/4" = 1'-0"

| | | PANTRY N124 EQ | UIPMENT - DIR | ECT WASTE SC | HEDULE | |
|--------|-----|------------------------|---------------|---------------------|------------|--------|
| | | | | | Waste Size | |
| Item # | Qty | Description | Manufacturer | Model | Direct | Item # |
| N100.3 | 1 | Disposer, Garbage | Salvajor | 200-SA-WSP | 2" | N100.3 |
| N104 | 1 | Wall Mounted Hand Sink | Eagle Group | YSCOPOS-HSA-0001-00 | 1 1/2" | N104 |
| N700 | 1 | Floor Sink | By PC | By PC | 4" | N700 |
| N701 | 1 | Floor Sink | By PC | By PC | 4" | N701 |
| N702 | 1 | Area Floor Drain | By PC | By PC | 2" | N702 |
| N703 | 1 | Floor Sink | By PC | By PC | 4" | N703 |
| N704 | 1 | Floor Sink | By PC | By PC | 4" | N704 |

| | | | MENT - INDIR | LOI WAOIL | OOHEDOLL | - | |
|--------|-----|---|--------------|-----------|------------|--------|--|
| | | | | | Waste Size | | |
| Item # | Qty | Description | Manufacturer | Model | Indirect | Item # | |
| N101 | 1 | Warewasher | Hobart | LXeR-2 | 5/8" | N101 | |
| N101.1 | 1 | Water Filter System, Warewashing | Everpure | EV979911 | 3/4" | N101.1 | |
| N105.1 | 1 | Prep Sink, Weld-In | Eagle Group | E24A | 1 1/2" | N105.1 | |
| N106 | 1 | Ice Machine/Dispenser | Scotsman | HID312A-1 | 3/4" | N106 | |
| N115 | 1 | E-Chef 3 Well Hot Food Unit | Delfield | EHEI48C | 1/2" | N115 | |
| N118 | 1 | Water Filter System, Combination Applications | Everpure | EV933042 | 3/4" | N118 | |
| N302 | 1 | Ice Cream Storage Cabinet | Master-Bilt | DC-4DSE | 1" | N302 | |

PC90 FLOOR SINK FOR SAFE INDIRECT WASTE WITH 2" AIR GAP. PROVIDED AND INSTALLED BY PLUMBING CONTRACTOR. SEE DETAIL MEP-100 OF FOOD SERVICE PLANS PC92 RECOMMENDED AREA FLOOR DRAIN - TO BE PROVIDED AND INSTALLED BY PLUMBING CONTRACTOR. SLOPE FLOOR TO AREA FLOOR DRAIN.

| | | PANTRY S124 EQ | UIPMENT - DIR | ECT WASTE SC | HEDULE | |
|--------|-----|------------------------|---------------|---------------------|------------|--------|
| | | | | | Waste Size | |
| Item # | Qty | Description | Manufacturer | Model | Direct | Item # |
| P114 | 1 | Wall Mounted Hand Sink | Eagle Group | YSCOPOS-HSA-0001-00 | 1 1/2" | P114 |
| P115.2 | 1 | Disposer, Garbage | Salvajor | 200-SA-WSP | 2" | P115.2 |
| P700 | 1 | Area Floor Drain | By PC | By PC | 2" | P700 |
| P701 | 1 | Floor Sink | By PC | By PC | 4" | P701 |
| P702 | 1 | Floor Sink | By PC | By PC | 4" | P702 |
| P703 | 1 | Floor Sink | By PC | By PC | 4" | P703 |
| P704 | 1 | Floor Sink | By PC | By PC | 4" | P704 |

| | P | ANTRY S124 EQUIPM | IENT - INDIR | ECT WASTE | SCHEDULE | |
|--------|-----|---|--------------|-----------|------------|--------|
| | | | | | Waste Size | |
| Item # | Qty | Description | Manufacturer | Model | Indirect | Item # |
| P101.1 | 1 | Prep Sink, Weld-In | Eagle Group | E24A | 1 1/2" | P101.1 |
| P103 | 1 | Ice Machine/Dispenser | Scotsman | HID312A-1 | 3/4" | P103 |
| P107 | 1 | E-Chef 3 Well Hot Food Unit | Delfield | EHEI48C | 1/2" | P107 |
| P111 | 1 | Warewasher | Hobart | LXeR-2 | 5/8" | P111 |
| P111.1 | 1 | Water Filter System, Warewashing | Everpure | EV979911 | 3/4" | P111.1 |
| P113 | 1 | Water Filter System, Combination Applications | Everpure | EV933042 | 3/4" | P113 |
| P302 | 1 | Ice Cream Storage Cabinet | Master-Bilt | DC-4DSE | 1" | P302 |

PC90 FLOOR SINK FOR SAFE INDIRECT WASTE WITH 2" AIR GAP. PROVIDED AND INSTALLED BY PLUMBING CONTRACTOR. SEE DETAIL MEP-100 OF FOOD SERVICE PLANS PC92 RECOMMENDED AREA FLOOR DRAIN - TO BE PROVIDED AND INSTALLED BY PLUMBING CONTRACTOR. SLOPE FLOOR TO AREA FLOOR DRAIN.

| | | PANTRY 1014 EQ | UIPMENT - DIR | ECT WASTE SC | HEDULE | |
|------------|---|------------------------|---------------|---------------------|------------|--------|
| | | | | | Waste Size | |
| Item # Qty | | Description | Manufacturer | Model | Direct | Item # |
| A118 | 1 | Wall Mounted Hand Sink | Eagle Group | YSCOPOS-HSA-0001-00 | 1 1/2" | A118 |
| A119.3 | 1 | Disposer, Garbage | Salvajor | 200-SA-WSP | 2" | A119.3 |
| A700 | 1 | Floor Sink | By PC | By PC | 4" | A700 |
| A701 | 1 | Area Floor Drain | By PC | By PC | 2" | A701 |
| A702 | 1 | Floor Sink | By PC | By PC | 4" | A702 |
| A703 | 1 | Floor Sink | By PC | By PC | 4" | A703 |
| A704 | 1 | Floor Sink | By PC | By PC | 4" | A704 |

| | | | | | Waste Size | | |
|--------|-----|---|--------------|--------------|------------|--------|--|
| е | Qty | Description | Manufacturer | Model | Indirect | Item # | |
| A103 | 1 | Electrical Combi-steamer | Rational | ICP XS 6-2/3 | 1 1/2" | A103 | |
| A103.2 | 1 | Water Filter System, Combi | Rational | 1900.1154US | 1/2" | A103.2 | |
| A105.3 | 1 | Bain Marie Warmers | Vollrath | 36501208 | 1" | A105.3 | |
| A111.1 | 1 | Prep Sink, Weld-In | Eagle Group | E24A | 1 1/2" | A111.1 | |
| A115 | 1 | Ice Machine/Dispenser | Scotsman | HID312A-1 | 3/4" | A115 | |
| A116 | 1 | Water Filter System, Combination Applications | Everpure | EV933042 | 3/4" | A116 | |
| A120 | 1 | Warewasher | Hobart | AM15VLT-2 | 1 1/2" | A120 | |
| A120.1 | 1 | Water Filter System, Warewashing | Everpure | EV979911 | 3/4" | A120.1 | |

PC90 FLOOR SINK FOR SAFE INDIRECT WASTE WITH 2" AIR GAP. PROVIDED AND INSTALLED BY PLUMBING CONTRACTOR. SEE DETAIL MEP-100 OF FOOD SERVICE PLANS

PC92 RECOMMENDED AREA FLOOR DRAIN - TO BE PROVIDED AND INSTALLED BY PLUMBING CONTRACTOR. SLOPE FLOOR TO AREA FLOOR DRAIN.

ARCHITECT **HCM Design, Inc.** 700 E. Pratt St, Suite 1200, Baltimore, MD 21202 p. 410. 837. 7311 STRUCTURAL ENGINEER

Morabito Consultants

952 Ridgebrook Road, suite 1700, Sparks MD 21152 p. 410.467.2377 **FOOD SERVICE**

Scopos Hospitality Group 300 West Chestnut Street, Suite 201, Ephrata, PA 17522

p. 717.733.5810 INTERIOR DESIGNER Merlino Design Partnership, Inc. 2200 Renaissance Blvd, Suite 300, Gulph Mills, PA 19406

MEPFP ENGINEER

p. 610.313.9550

LAN Associates Engineering, Planning, Architecture Surveying, LLP 252 Main Street, Goshen, NY 10924 p. 201.447.6400

HCM/LCS

BROADVIEW

SENIOR LIVING AT PURCHASE COLLEGE

hord | coplan | macht

ARCHITECTURE

LANDSCAPE ARCHITECTURE **PLANNING** INTERIOR DESIGN



LAN ASSOCIATES Engineering, Planning, Architecture, Surveying, LLP LAN JOB #1308.01
PROFESSIONAL CERTIFICATION: I CERTIFY THAT THESE DOCUMENTS WERE
PREPARED OR APPROVED BY ME, AND THAT I AM A DULY LICENSED ENGINEER
UNDER THE LAWS OF THE STATE OF NEW YORK.
LICENSE NUMBER: 090385
EXPIRATION DATE: 10/31/23

BROADVIEW - SENIOR LIVING AT PURCHASE COLLEGE - ASSISTED LIVING & MEMORY

CARE (AL/MC) 4.1308.01

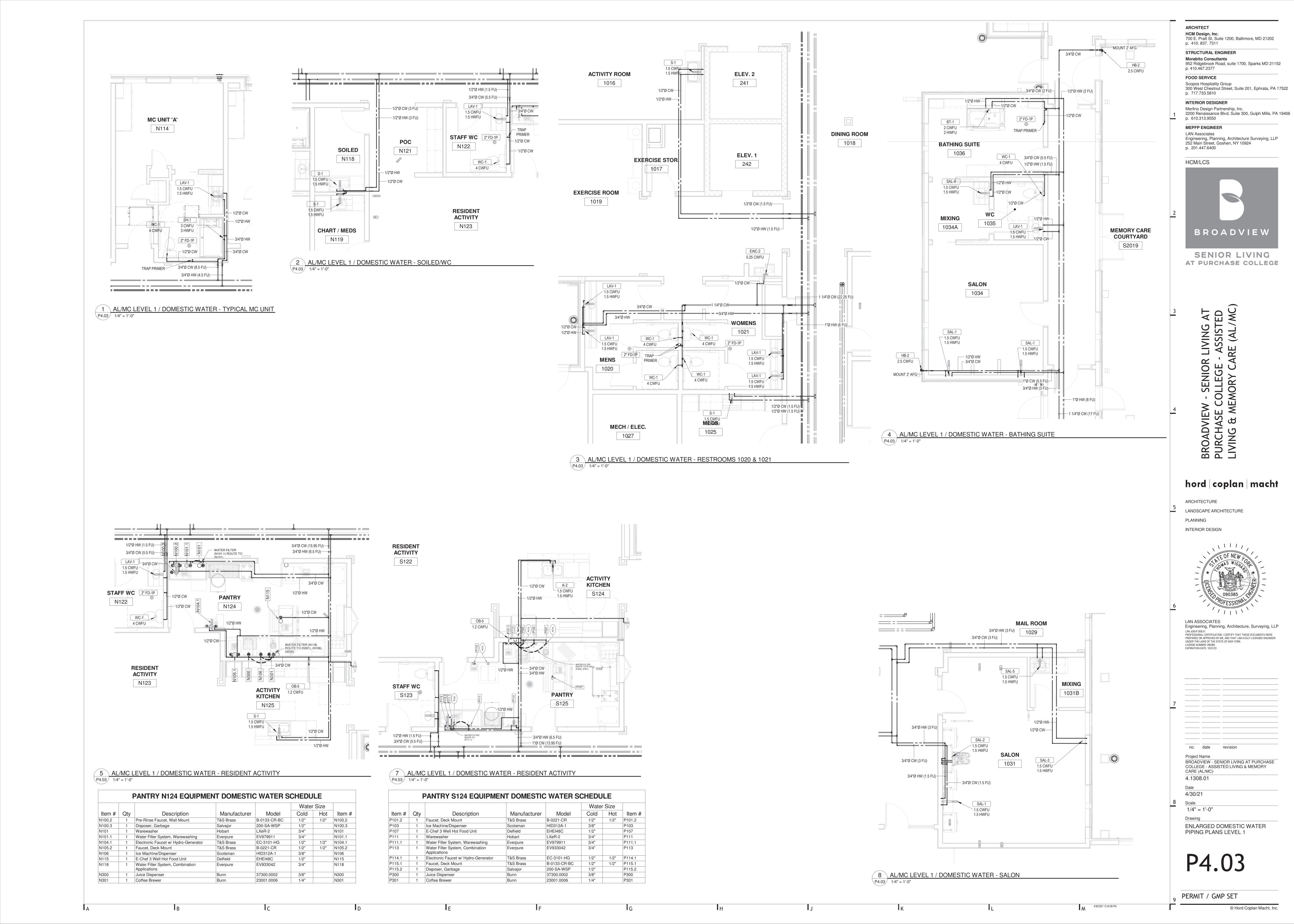
4/30/21

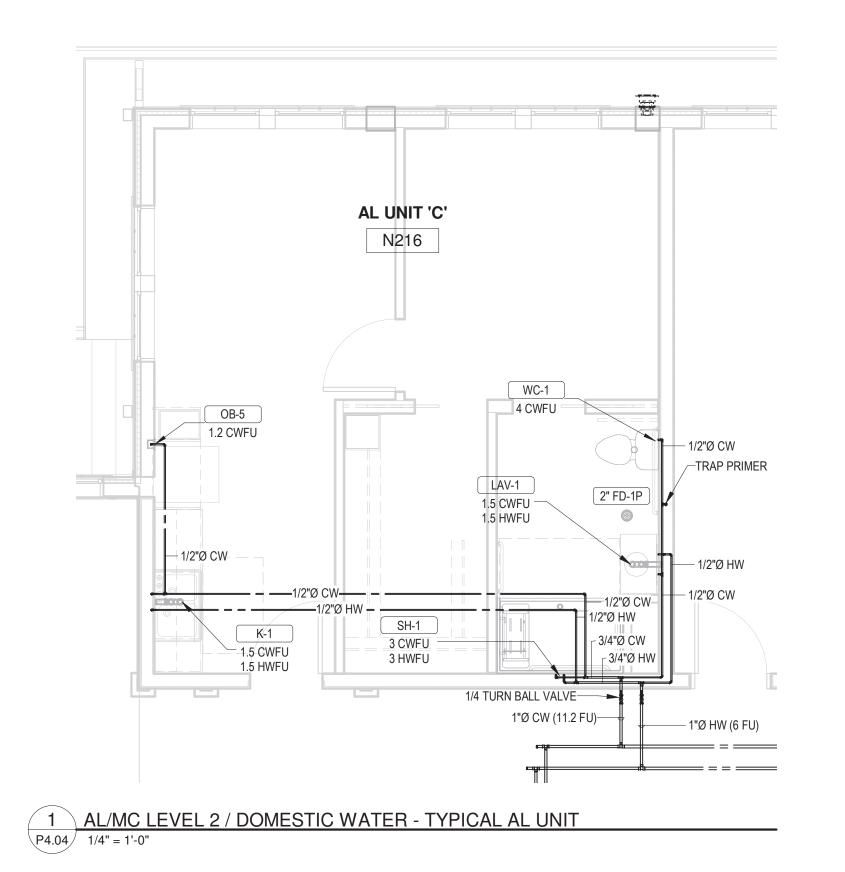
Scale 1/4" = 1'-0" Drawing ENLARGED SANITARY SEWER AND VENTING PLANS 2

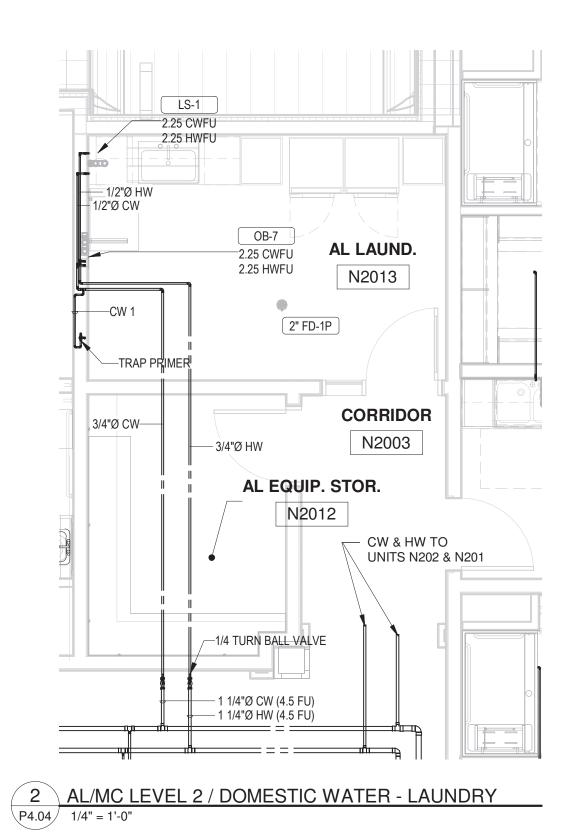
PERMIT / GMP SET

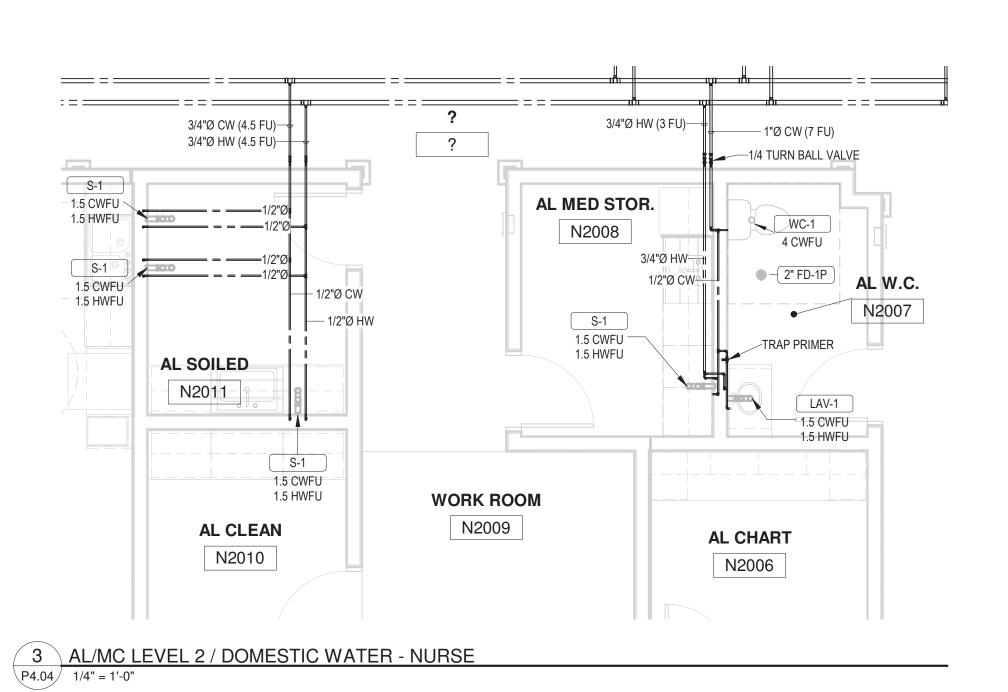
© Hord Coplan Macht, Inc.

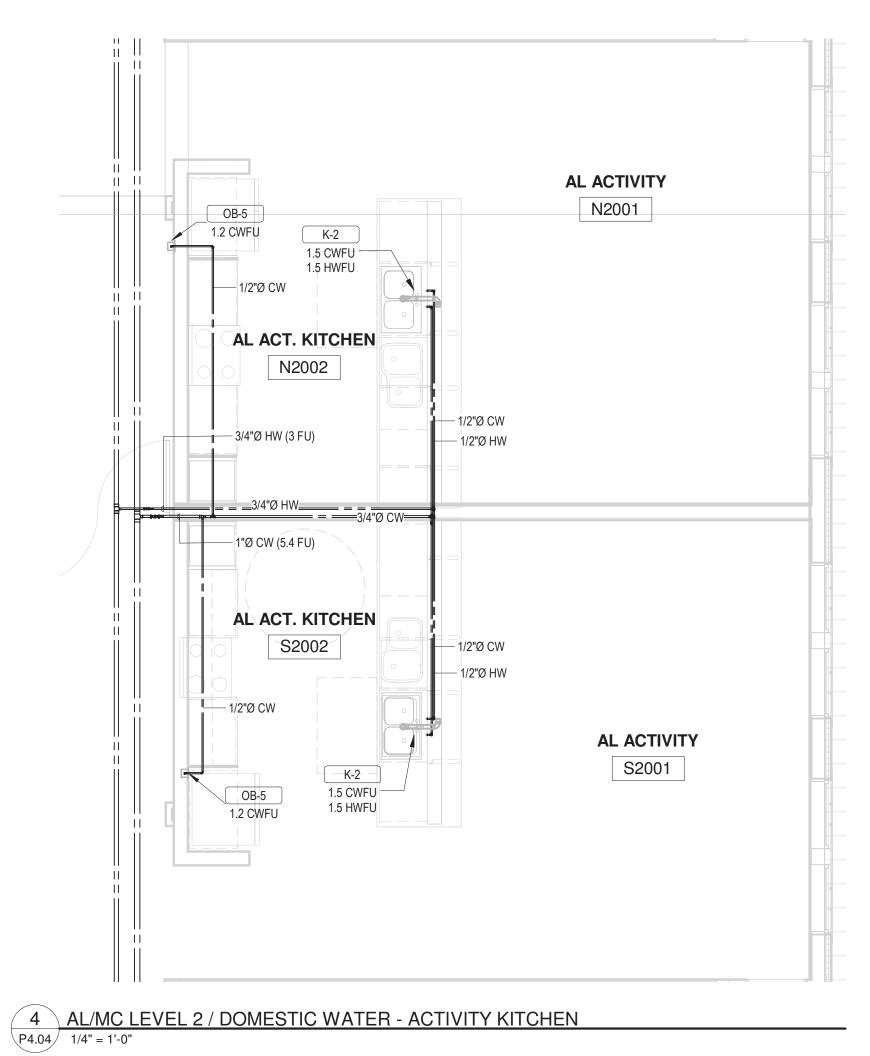
4/30/2021 12:42:52 PM

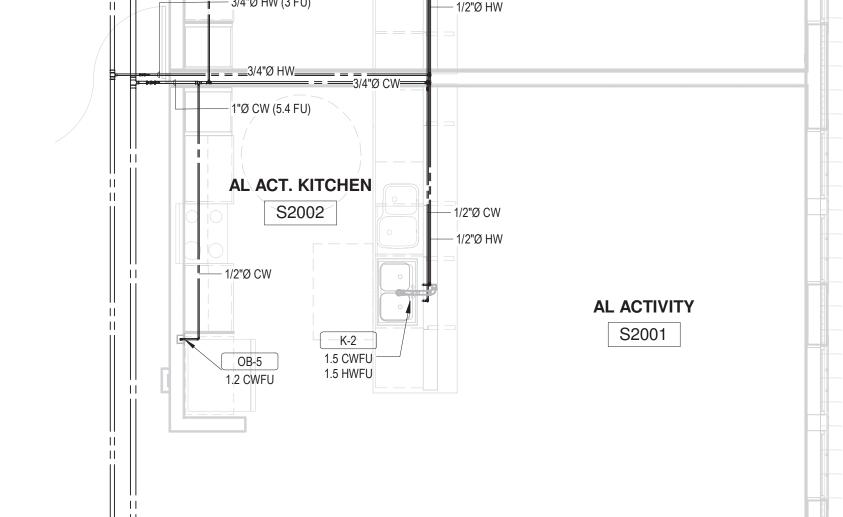












| | PRIVATE DINING 1013 | — WATER FILTER |
|---------------------------------------|---|--|
| = = = = = = = = = = = = = = = = = = = | A120 A120.1 WATER FILTER POUTE TO (A120) 1"Ø CW 1014 | A103.2 PC20 |
| = = = = = = = = = = = = = = = = = = = | A119 PC20 1"Ø CW 1/2"Ø HW A118 3/4"Ø CW | WATER FILTER ROUTE TO (A300), (A302), (A303) |

5 AL/MC LEVEL 1 / DOMESTIC WATER - PANTRY ROOM 1014
P4.04 1/4" = 1'-0"

| | PANTRY 1014 EQUIPMENT DOMESTIC WATER SCHEDULE | | | | | | | | | | | | |
|--------|---|---|--------------|--------------|----------|--------|--------|--|--|--|--|--|--|
| | | | | | Wate | r Size | | | | | | | |
| Item # | Qty | Description | Manufacturer | Model | Cold Hot | | Item # | | | | | | |
| A103 | 1 | Electrical Combi-steamer | Rational | ICP XS 6-2/3 | 3/4" | A103 | | | | | | | |
| A103.2 | 1 | Water Filter System, Combi | Rational | 1900.1154US | 1/2" | | A103.2 | | | | | | |
| A111.2 | 1 | Faucet, Deck Mount | T&S Brass | B-0221-CR | 1/2" | 1/2" | A111.2 | | | | | | |
| A115 | 1 | Ice Machine/Dispenser | Scotsman | HID312A-1 | 3/8" | | A115 | | | | | | |
| A116 | 1 | Water Filter System, Combination Applications | Everpure | EV933042 | 3/4" | | A116 | | | | | | |
| A118.1 | 1 | Electronic Faucet w/ Hydro-Generator | T&S Brass | EC-3101-HG | 1/2" | 1/2" | A118.1 | | | | | | |
| A119.1 | 1 | Faucet, Deck Mount | T&S Brass | B-0133-CR-BC | 1/2" | 1/2" | A119.1 | | | | | | |
| A119.3 | 1 | Disposer, Garbage | Salvajor | 200-SA-WSP | 1/2" | | A119.3 | | | | | | |
| A120 | 1 | Warewasher | Hobart | AM15VLT-2 | 1/2" | 1/2" | A120 | | | | | | |
| A120.1 | 1 | Water Filter System, Warewashing | Everpure | EV979911 | 3/4" | | A120.1 | | | | | | |
| A300 | 1 | Juice Dispenser | Bunn | 37300.0002 | 3/8" | | A300 | | | | | | |
| A302 | 1 | Iced Tea Brewer | Bunn | 41400.0000 | 1/4" | | A302 | | | | | | |
| A303 | 1 | Coffee Brewer | Bunn | 23001.0006 | 1/4" | | A303 | | | | | | |

PC20 WATER FILTER PROVIDED BY FOOD SERVICE EQUIPMENT CONTRACTOR - PLUMBING CONTRACTOR TO RUN TO ITEMS AS SHOWN. WATER FILTER HEIGHT AND LOCATION AS SHOWN ON ELEVATION OF FOOD SERVICE DRAWINGS

M 4/30/2021 12:43:20 PM

ARCHITECT

HCM Design, Inc. 700 E. Pratt St, Suite 1200, Baltimore, MD 21202 p. 410. 837. 7311

STRUCTURAL ENGINEER

Morabito Consultants 952 Ridgebrook Road, suite 1700, Sparks MD 21152 p. 410.467.2377

FOOD SERVICE

Scopos Hospitality Group 300 West Chestnut Street, Suite 201, Ephrata, PA 17522 p. 717.733.5810

INTERIOR DESIGNER Merlino Design Partnership, Inc. 2200 Renaissance Blvd, Suite 300, Gulph Mills, PA 19406

p. 610.313.9550 **MEPFP ENGINEER**

LAN Associates Engineering, Planning, Architecture Surveying, LLP 252 Main Street, Goshen, NY 10924 p. 201.447.6400

HCM/LCS BROADVIEW

SENIOR LIVING AT PURCHASE COLLEGE

hord coplan macht

ARCHITECTURE LANDSCAPE ARCHITECTURE

PLANNING INTERIOR DESIGN



LAN ASSOCIATES Engineering, Planning, Architecture, Surveying, LLP LAN JOB #1308.01
PROFESSIONAL CERTIFICATION: I CERTIFY THAT THESE DOCUMENTS WERE PREPARED OR APPROVED BY ME, AND THAT I AM A DULY LICENSED ENGINEER UNDER THE LAWS OF THE STATE OF NEW YORK.
LICENSE NUMBER: 090385
EXPIRATION DATE: 10/31/23

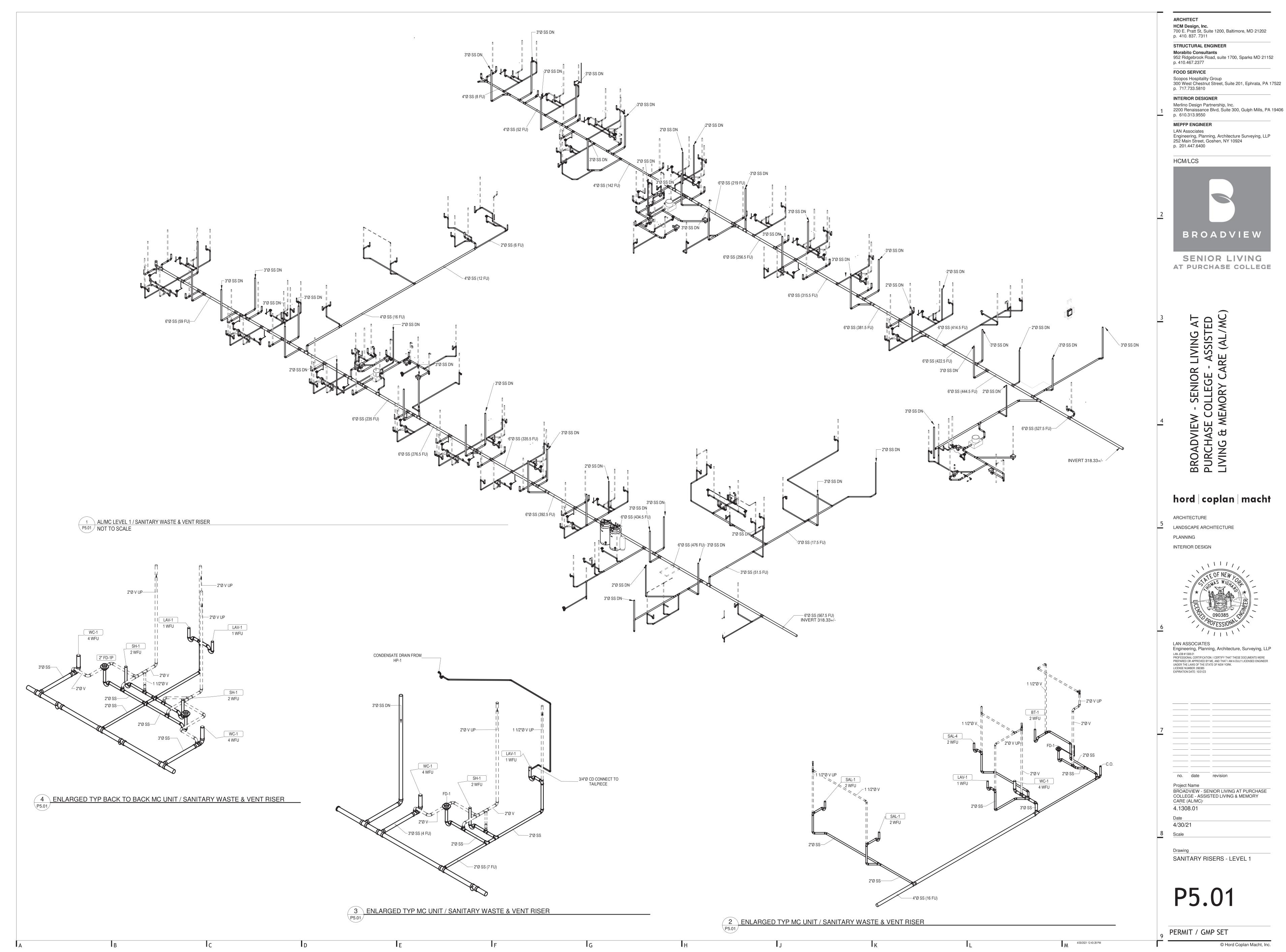
no. date revision BROADVIEW - SENIOR LIVING AT PURCHASE COLLEGE - ASSISTED LIVING & MEMORY CARE (AL/MC)

4.1308.01

4/30/21 Scale 1/4" = 1'-0"

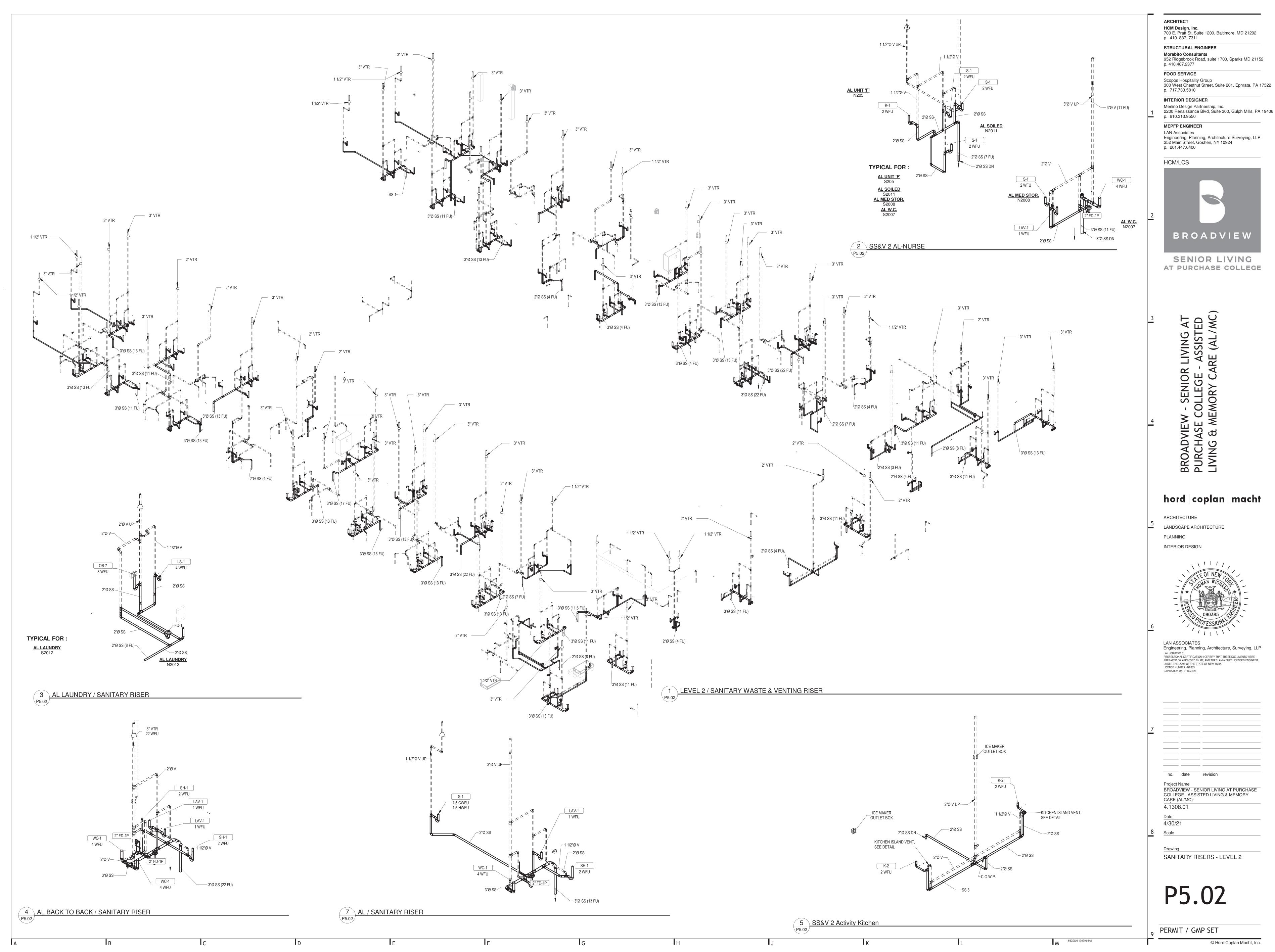
Drawing ENLARGED DOMESTIC WATER PIPING PLANS LEVEL 2

PERMIT / GMP SET



SENIOR LIVING

hord | coplan | macht



Scopos Hospitality Group 300 West Chestnut Street, Suite 201, Ephrata, PA 17522

SENIOR LIVING

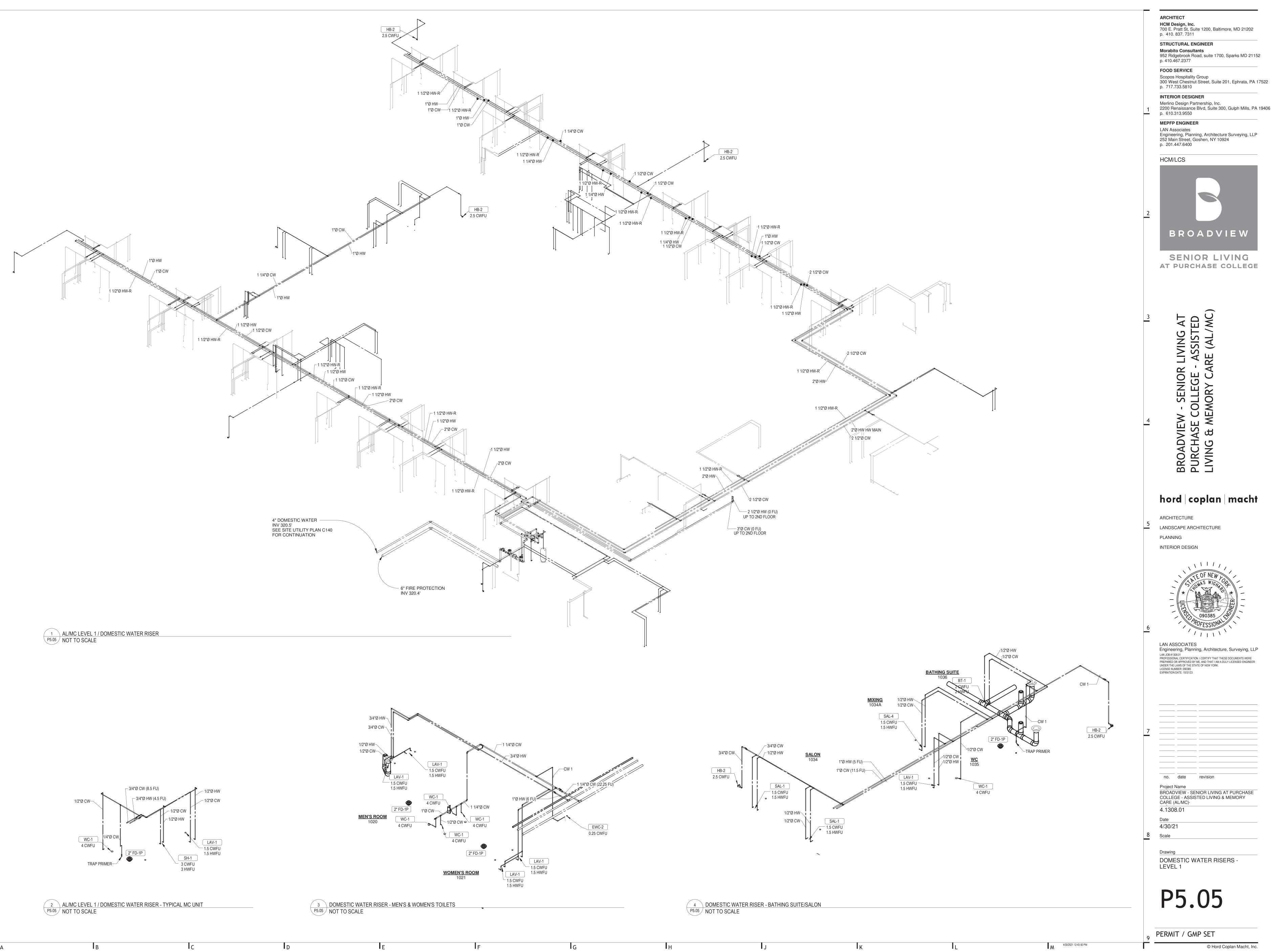
hord | coplan | macht




LAN ASSOCIATES Engineering, Planning, Architecture, Surveying, LLP

| _ | | | |
|-----|------------|-------|----------|
| | | | |
| - | | | |
| _ | | | |
| | | | |
| | | | |
| - | | | |
| _ | | | |
| | | | |
| | | | |
| _ | | | |
| _ | | | |
| | | | |
| | no. | date | revision |
| | | | |
| - | Project N | lomo | |
| - 1 | - roiect i | vanie | |

BROADVIEW - SENIOR LIVING AT PURCHASE COLLEGE - ASSISTED LIVING & MEMORY



Morabito Consultants 952 Ridgebrook Road, suite 1700, Sparks MD 21152 p. 410.467.2377



SENIOR LIVING

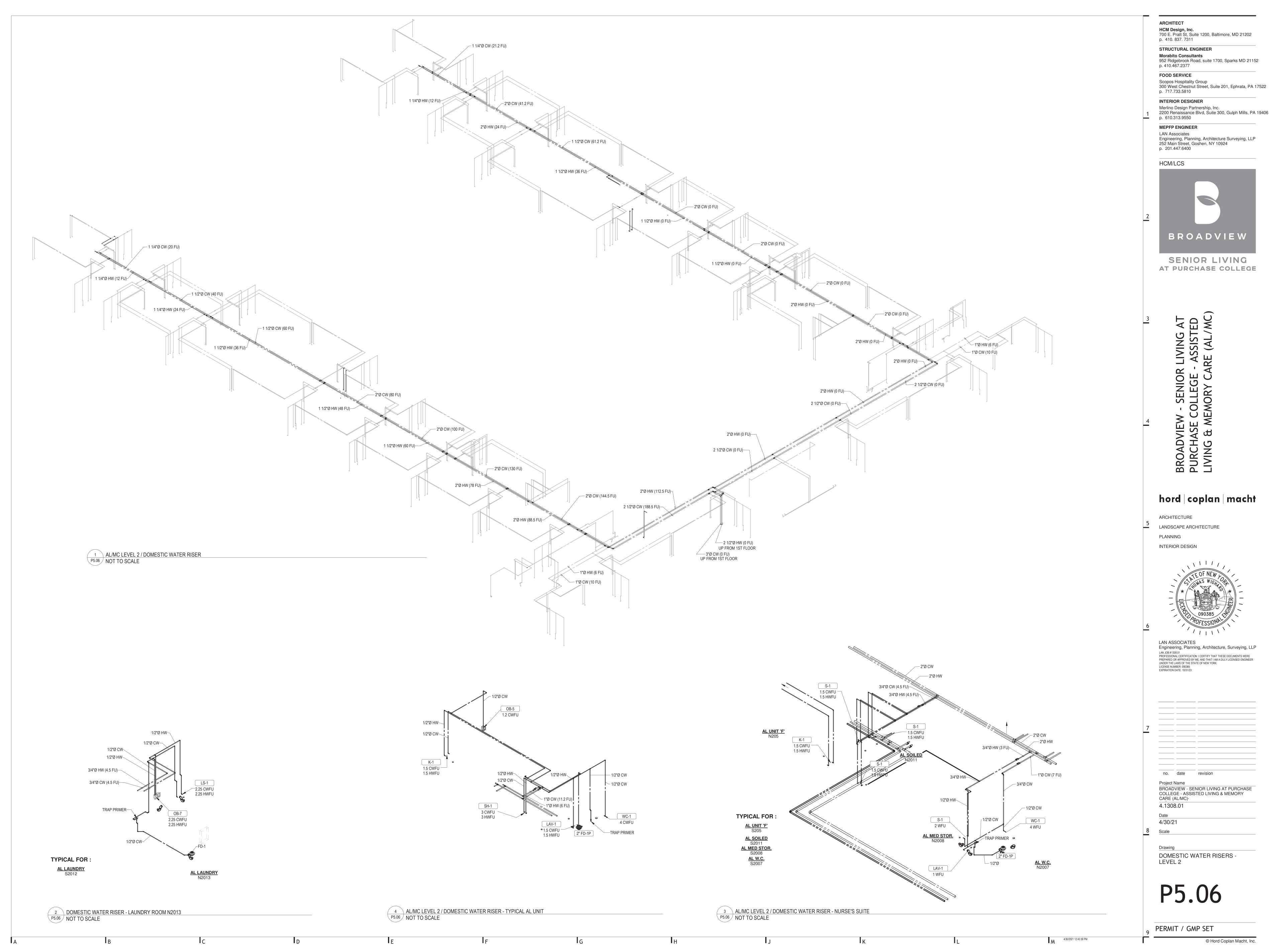
hord | coplan | macht

LANDSCAPE ARCHITECTURE



LAN ASSOCIATES
Engineering, Planning, Architecture, Surveying, LLP
LAN JOB #1308.01
PROFESSIONAL CERTIFICATION: I CERTIFY THAT THESE DOCUMENTS WERE
PREPARED OR APPROVED BY ME, AND THAT I AM A DULY LICENSED ENGINEER
UNDER THE LAWS OF THE STATE OF NEW YORK.
LICENSE NUMBER: 090385
EXPIRATION DATE: 10/31/23

Project Name
BROADVIEW - SENIOR LIVING AT PURCHASE
COLLEGE - ASSISTED LIVING & MEMORY



Morabito Consultants 952 Ridgebrook Road, suite 1700, Sparks MD 21152

Scopos Hospitality Group 300 West Chestnut Street, Suite 201, Ephrata, PA 17522

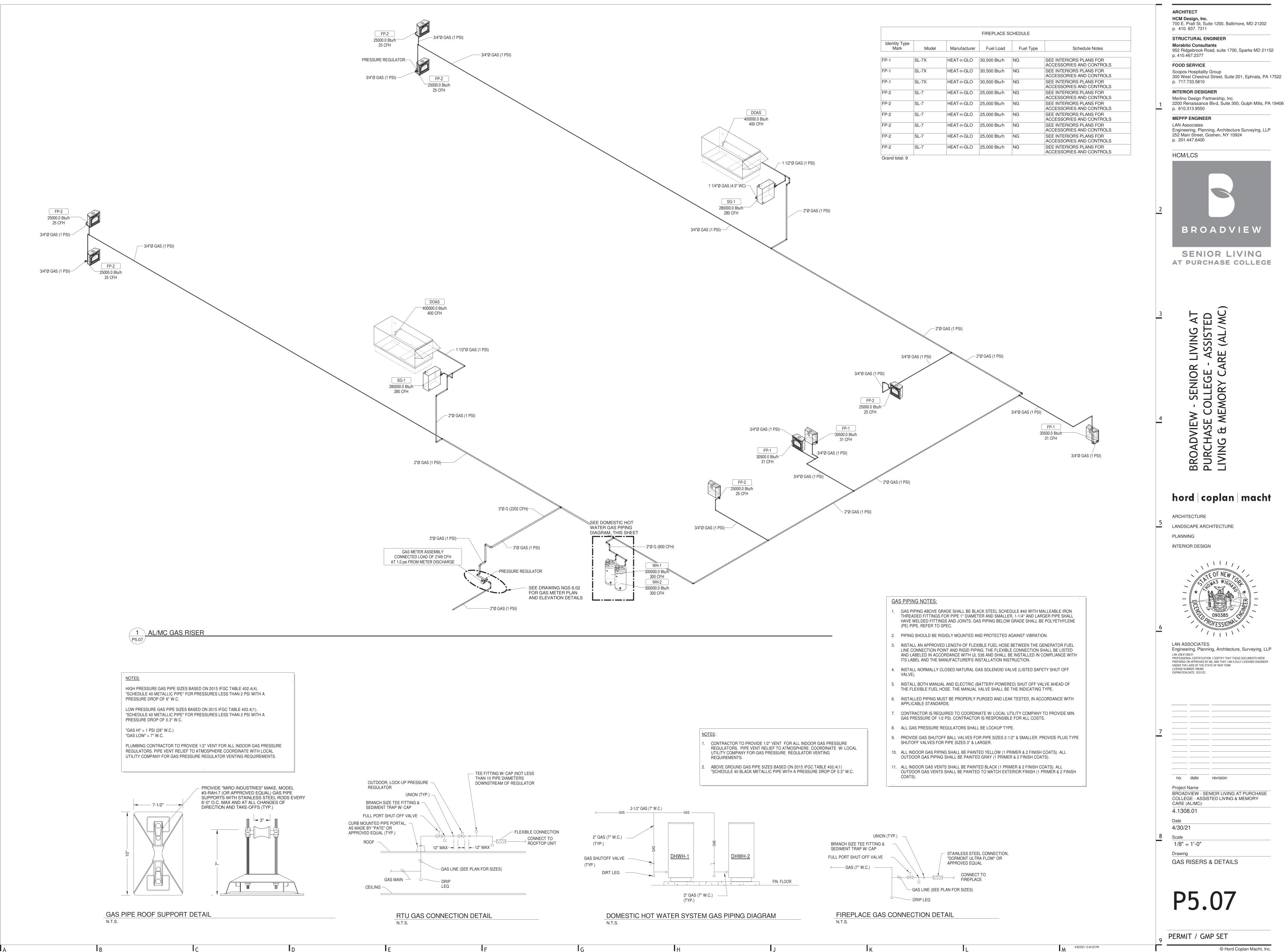
BROADVIEW

SENIOR LIVING

hord | coplan | macht

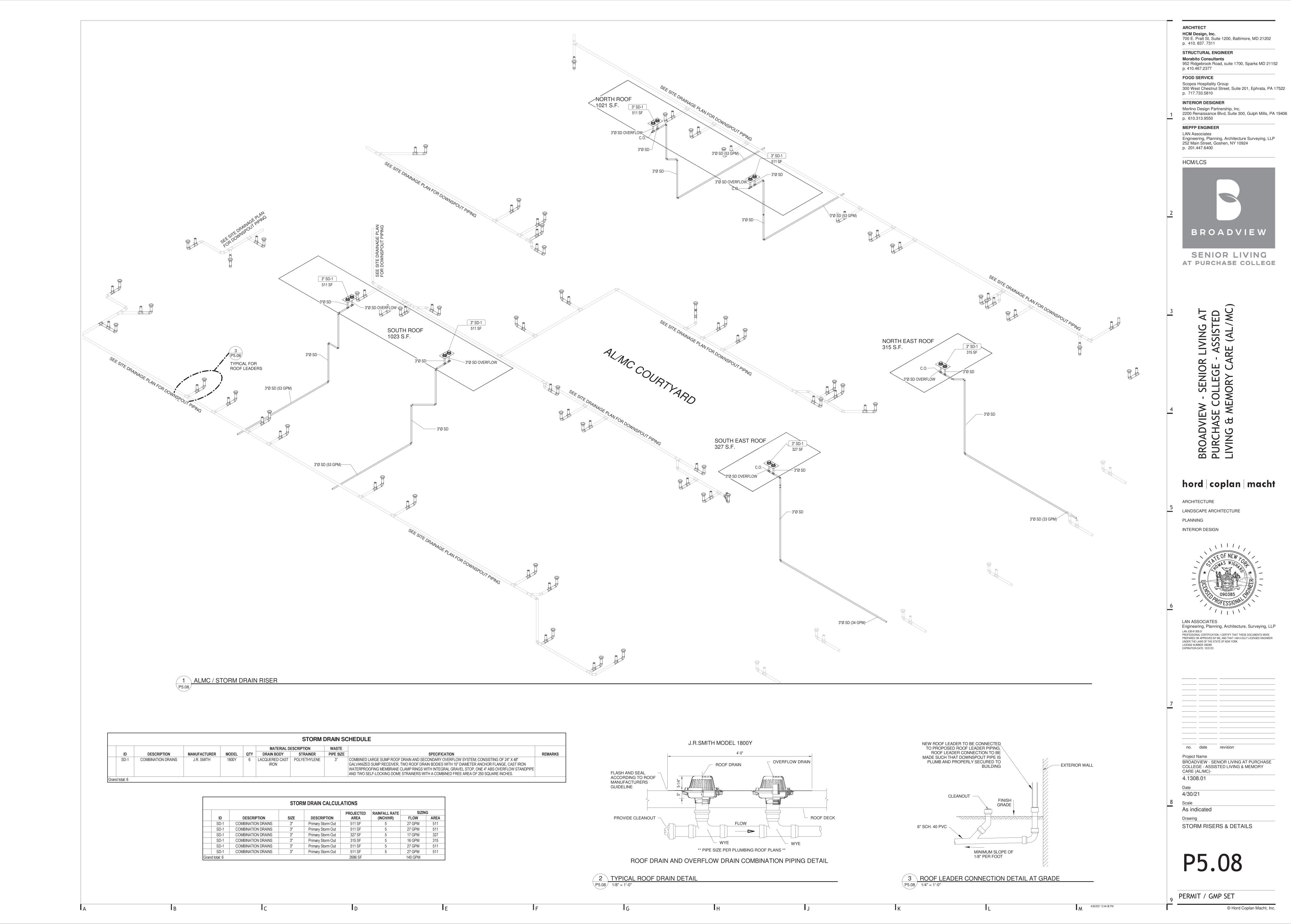


Project Name
BROADVIEW - SENIOR LIVING AT PURCHASE
COLLEGE - ASSISTED LIVING & MEMORY



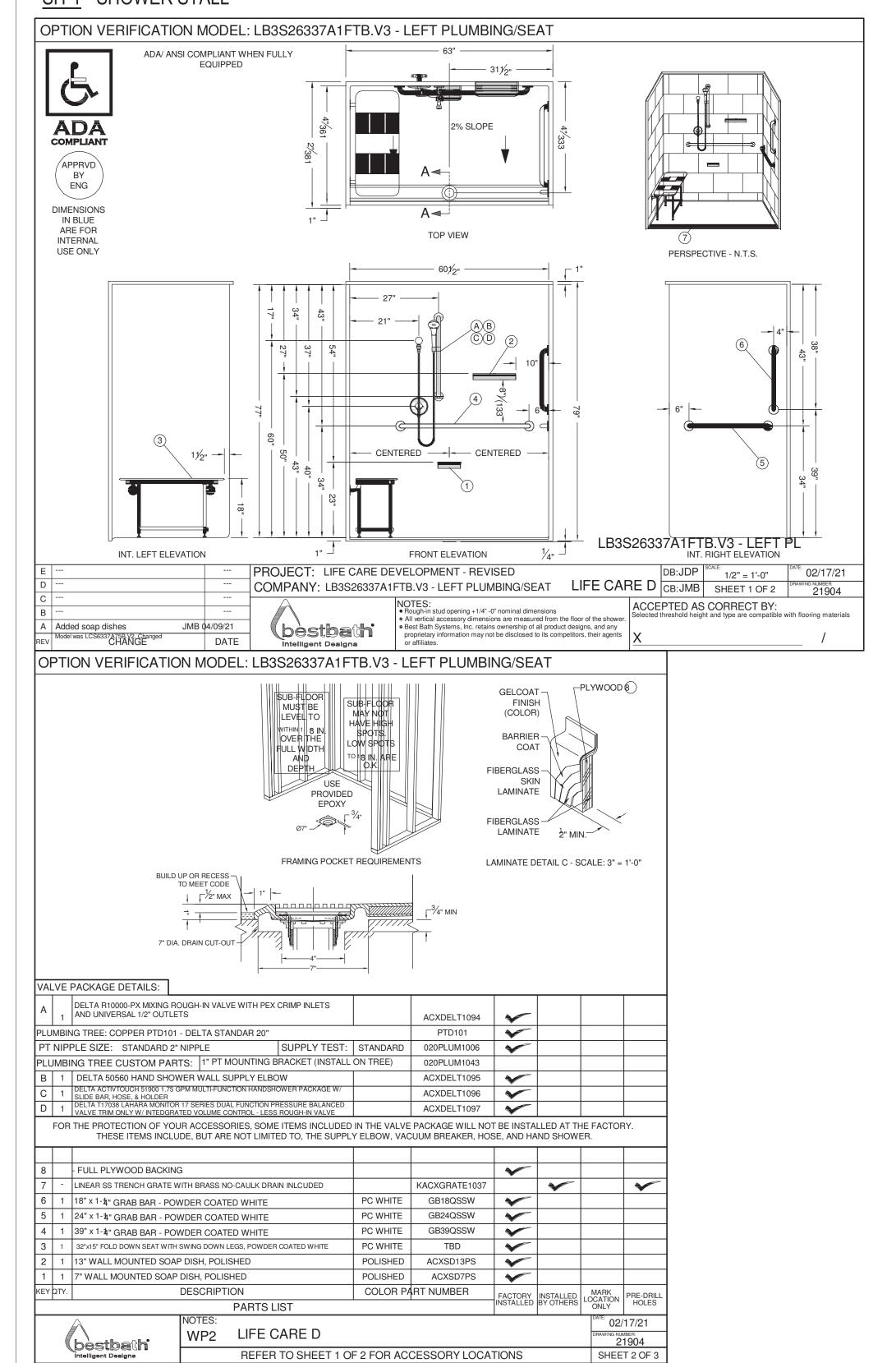
© Hord Coplan Macht, Inc.

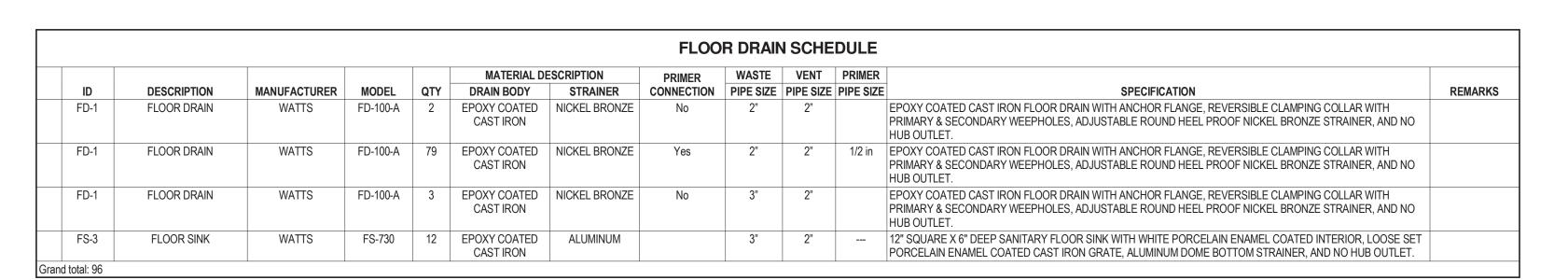
952 Ridgebrook Road, suite 1700, Sparks MD 21152

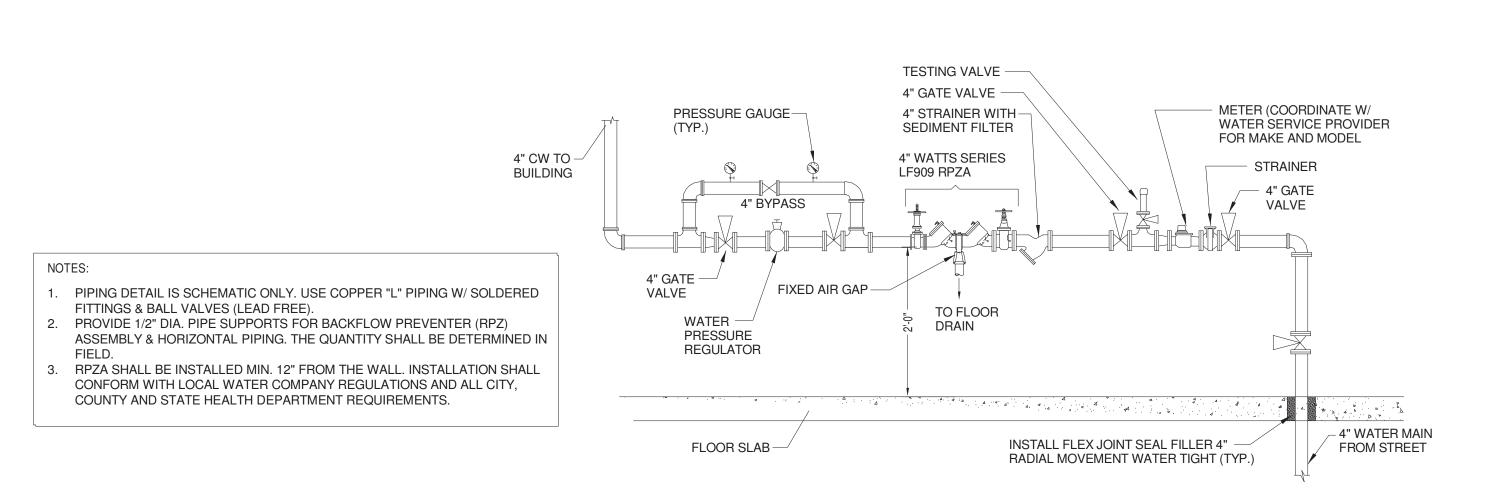


| | | | | | | | | | | | | | DOM | MESTIC F | XTURE S | SCHEDULE | | | | | | |
|-------|-------------------------------------|-----------------------|---------------------------|--------------------------|-------------------------------|----------------------|------------|------------|--------------------------|------------|----------------------------|-----------|--------|----------|-------------------|--|----|--------|--------------------------------|------|---|-----|
| | | | | | | | TRI | IM | | | | W FIXTURE | | | FLUSH | FIXTURE | | | COLD | НОТ | | |
| ID | DESCRIPTION | MANUFACTURER | MODEL | MATERIAL QTY DESCRIPTION | FINISH | MANUFACTURER | MODEL | TYPE | MOTION SENSOR
CONTROL | WATER FLOW | TIMER
DURATION
(SEC) | CWT | HWT | MAX. MWT | VOL. PER
FLUSH | MIN. VOL. ROUGH-IN PER FLUSH PIPE SIZE | | E PIPE | WATER
ROUGH-IN
PIPE SIZE | | N
E SPECIFICATION | REM |
| BT-1 | BATHTUB - ADA | RANE TUBS | RH6 | 1 WHITE VIKRELL | WHITE | | | MANUAL | No | 1 GPM | 300 | 40 °F | 120 °F | 105 °F | | | 2" | | 1/2" | 1/2" | FREESTANDING TUB w/ LOW THRESHOLD DOOR. 12-JET AIR SPA w/GRAB BARS, ASSE 1016 COMPLIANT TYPE "T/P" THERMOSTATIC/PRESSURE BALANCING COMBINATION MIXING VALVE WITH ADJUSTABLE STOP SCREW TO LIMIT HANDLE TURN. PROVIDE MANUFACTURER'S FLOW RATE RESTRICTOR ON SHOWERHEAD. INSTALL ALL FIXTURES AND ACCESSORIES PER ADA REQUIREMENTS. | |
| EWC-2 | WATER COOLER - DUAL HEIGHT | ELKAY | EZSTL8WSSK | 2 GALVANIZED STEEL | STAINLESS
STEEL
CABINET | | | | No | 0 GPM | 15 | 40 °F | | 40 °F | | 2" | | 1-1/2" | 1/2" | | TWO LEVEL WALL HUNG WATER COOLER WITH BOTTLE FILLING STATION. THE UNIT SHALL BE COMPLETE WITH CABINET, MOUNTING FRAME, SELF CLOSING EASY TOUCH SIDE AND FRONT PUSHBAR CONTROLS, FLEXIGUARD SAFETY BUBBLER, REFRIGERATING SYSTEM, AIR COOLED, 120 VOLT, 60 CYCLE, SINGLE PHASE POWER CONNECTION, FULLY AUTOMATIC, COMPLETE AND READY TO OPERATE. | |
| EWC-3 | BOTTLE FILLING STA - ADA | ELKAY | EZ- H2O | 2 GALVANIZED STEEL | STAINLESS
STEEL
CABINET | | | | No | 0 GPM | 15 | 40 °F | | 40 °F | | 2" | | 1-1/2" | 1/2" | | SINGLE LEVEL WALL HUNG BOTTLE FILLING STATION. THE UNIT SHALL BE COMPLETE WITH CABINET, MOUNTING FRAME, SELF CLOSING EASY TOUCH FRONT CONTROLS, REFRIGERATING SYSTEM, AIR COOLED, 120 VOLT, 60 CYCLE, SINGLE PHASE POWER CONNECTION, FULLY AUTOMATIC, COMPLETE AND READY TO OPERATE. MOUNT UNIT AT ADA COMPLIANT HEIGHT. | |
| HB-2 | HOSE BIBB-EXT | WOODFORD | MODEL 67 | 10 | | | | MANUAL | No | 3 GPM | 0 | 40 °F | | 40 °F | | | | | 3/4" | | Freezeless Wall Hydrant, 3/4" HOSE THREAD OUTLET, AND REMOVABLE "KEY" HANDLE. PROVIDE SHUTOFF VALVE IN COLD WATER SUPPLY AHEAD OF HOSE BIBB. | |
| JS-1 | JANITOR SINK | MUSTEE | 63M | XX POLYPROPYLENE | | MUSTEE | 63.600A | MANUAL | No | 3 GPM | 0 | 40 °F | 120 °F | 105 °F | | | 3" | | 3/4" | 3/4" | SERVICE BASIN, 24"x24"X10" WITH CHROME PLATED 3" DRAIN AND CAST IRON TRAP. FAUCET SHALL INCLUDE PAIL HOOK AND ATMOSPHERIC VACUUM BREAKER SPOUT. FURNISH 65.700 SERVICE HOSE HOSE AND FITTINGS. SERVICE MOP HANGER | |
| K-1 | KITCHENETTE SINK | KOHLER | K-3177 | XX STAINLESS STEEL | STAINLESS
STEEL | DELTA | 9181-DST | MANUAL | No | 1 GPM | 240 | 40 °F | 120 °F | 105 °F | | 2" | | 2" | 1/2" | 1/2" | DOUBLE COMPARTMENT, UNDERMOUNT, SWIVEL FAUCET. ONE KOHLER K-3190 RACK, K-3277 BASKET, K8801 STRAINER, P-TRAP, TAILPIECES, SUPPLIES AND STOPS. INSULATE WATER AND WASTE TO MEET ADA REQUIREMENTS. | |
| K-2 | ACTIVITY KITCHEN SINK | KOHLER | K-8679-5UA3 | XX STAINLESS STEEL | STAINLESS
STEEL | DELTA | 9181-DST | MANUAL | No | 1 GPM | 240 | 40 °F | 120 °F | 105 °F | | 2" | | 2" | 1/2" | 1/2" | DOUBLE COMPARTMENT, UNDERMOUNT, SWIVEL FAUCET. ONE KOHLER K-9238 RACK, K8801 STRAINER, P-TRAP, TAILPIECES, SUPPLIES AND STOPS. INSULATE WATER AND WASTE TO MEET ADA REQUIREMENTS. | |
| LAV-1 | LAVATORY - COUNTERTOP | KOHLER | VERTICYL
K-2882-0 | 79 WHITE VITREOUS CHINA | WHITE | AMERICAN
STANDARD | 6059.202 | ELECTRONIC | Yes | 1 GPM | 12 | 40 °F | 120 °F | 105 °F | | 2" | | 1-1/2" | 1/2" | 1/2" | COUNTERTOP LAVATORY, FAUCET HOLES ON 4" CENTERS. DECK-MOUNTED FAUCET, EXTERNAL ASSE 1070 COMPLIANT THERMOSTATIC MIXING VALVE AMERICAN STANDARD 605XTMV, GRID DRAIN, LOOSE KEY ANGLE STOPS AND SUPPLIES. INSULATE WATER AND WASTE WITH ADA INSULATION KIT ASNEEDED. MOUNT AT ADA COMPLIANT HEIGHT. | |
| LS-1 | LAUNDRY SINK | MUSTEE | 14CP | 4 POLYPROPYLENE | | - | - | MANUAL | No | 3 GPM | 0 | 40 °F | 120 °F | 105 °F | | 2" | | 2" | 1/2" | 1/2" | LAUNDRY BASIN MUSTEE PACKAGE 14CP UTILATUB, 6" SWING FAUCET, PVC TRAP & TAILPIECE, DRAIN STOPPER.INCLUDES STEEL LEGS AND FLEX SUPPLY LINES. PROVIDE VACUUM BREAKER SPOUT. | |
| OB-5 | ICE MAKER OUTLET BOX | SIOUX CHIEF | 696-RG1010MF | 5 ABS PLASTIC | WHITE | | | | No | 0 GPM | 0 | 40 °F | 120 °F | 105 °F | | | | | 1/2" | | FULLY RECESSED FIRE RATED ICE MAKER SUPPLY BOX WITH COVER. PROVIDE 1/4 TURN BALL VALVES AND WATER HAMMER ARRESTORS IN BOX. | |
| OB-7 | WASHING MACHINE OUTLET BOX | SIOUX CHIEF | 696-R2313MF | 4 ABS PLASTIC | WHITE | | | | No | 1 GPM | 0 | 40 °F | 120 °F | 105 °F | | 2" | | 2" | 1/2" | 1/2" | FULLY RECESSED FIRE RATED WASHING MACHINE SUPPLY BOX WITH COVER. PROVIDE 1/4 TURN BALL VALVES AND WATER HAMMER ARRESTORS IN BOX. PROVIDE A 2" TRAPPED STANDPIPE IN CONCEALED WALL SPACE. | |
| S-1 | SINGLE BOWL SINK | ELKAY | LRAD221955-3 | XX STAINLESS STEEL | STAINLESS
STEEL | ELKAY | LK1000 | MANUAL | No | 1 GPM | 240 | 40 °F | 120 °F | 105 °F | | | 2" | | 1/2" | 1/2" | SINGLE COMPARTMENT, ADA COMPLIANT, SELF-RIMMING, 18 GAUGE. SINGLE LEVER SWIVEL FAUCET. ONE ELKAY MODEL NO. LK35 BASKET STRAINER, P-TRAP, TAILPIECES, SUPPLIES AND STOPS. INSULATE WATER AND WASTE TO MEET ADA REQUIREMENTS. | |
| SAL-1 | SALON STATION - FIXED | BLEVEDERE
MALETTI | 8600 | 3 TBA | TBA | | | MANUAL | No | 1 GPM | 12 | 40 °F | 120 °F | 105 °F | | 2" | | 1-1/2" | 1/2" | 1/2" | PORCELAIN ENAMEL CAST IRON BOWL w/ wall mounting bracket and flexible drain hose. Adjustable tilt 10 degrees forward from center and 5 degrees back from center. Wall-mount bracket & flexible drain hose included. STRAINER, P-TRAP, TAILPIECES, SUPPLIES AND STOPS. PROVIDE HAIR TRAP. PROVIDE WATTS UNDER SINK GUARDIAN MODEL LFUSG-B (ASSE 1070) LIMIT OUTLET TEMPERATURE TO 110°F MAX | |
| SAL-2 | SHAMPOO STATION-
ADJUSTABLE | ADJUST-A-SINK | E140 #3050 | 1 TBA | TBA | | | MANUAL | No | 1 GPM | 12 | 40 °F | 120 °F | 105 °F | | 2" | | 1-1/2" | 1/2" | 1/2" | Adjust-a-Sink series E140 electric elevating sink; complete with Comfort Fit 3050 solid surface shampoo bowl, faucet valve with whiz spray, vacuum breaker and strainer basket filter, chrome plated lift system, laminated mounting panels, steel drain shroud. Bowl & Laminate color is to be SELECTED BY OWNER. STRAINER, P-TRAP, TAILPIECES, SUPPLIES AND STOPS. PROVIDE HAIR TRAP. PROVIDE WATTS UNDER SINK GUARDIAN MODEL LFUSG-B (ASSE 1070) LIMIT OUTLET TEMPERATURE TO 110°F MAX | |
| SAL-3 | PEDI-SPA | CONTINUUM
FOOTSPAS | ECHO LE | 1 STAINLESS STEEL | STAINLESS
STEEL | - | - | - | No | 1 GPM | 240 | 40 °F | 120 °F | 105 °F | | 1" | | 1" | 1/2" | 1/2" | PROVIDE DRAIN PUMP KIT AND SOLID SERVICE BASIN. ROUGH-IN ACCORDING TO MANUFACTURERS RECOMMENDATIONS, BACKFLOW PREVENTION IS PROVIED, BASIN CAPACITY IS 4.75 GAL. P-TRAP, TAILPIECES, SUPPLIES AND STOPS. INSULATE WATER AND WASTE TO MEET ADA REQUIREMENTS. | |
| SAL-4 | SALON MIXING SINK | ELKAY | LR2522 | 1 TBA | TBA | AMERICAN
STANDARD | 7500.178 | MANUAL | No | 1 GPM | 12 | 40 °F | 120 °F | 105 °F | | 2" | | 1-1/2" | 1/2" | 1/2" | SINGLE COMPARTMENT, COUNTER TOP, 18 GAUGE. SINGLE LEVER SWIVEL FAUCET. ONE ELKAY MODEL NO. LK35 BASKET STRAINER, P-TRAP, TAILPIECES, SUPPLIES AND STOPS. INSULATE WATER AND WASTE TO MEET ADA REQUIREMENTS | |
| SAL-5 | SPA SINK | KOHLER | VERTICYL
K-2882-0 | 1 STAINLESS STEEL | STAINLESS
STEEL | AMERICAN
STANDARD | 2506.145 W | MANUAL | No | 1 GPM | 240 | 40 °F | 120 °F | 105 °F | | 1-1/2" | | 1-1/2" | 1/2" | 1/2" | SINGLE COMPARTMENT, COUNTER TOP. SINGLE LEVER SWIVEL FAUCET. BASKET STRAINER, P-TRAP, TAILPIECES, SUPPLIES AND STOPS. INSULATE WATER AND WASTE TO MEET ADA REQUIREMENTS. | |
| SH-1 | SHOWER STALL | BESTBATH | LB3S26337A1F
TB.V3 | 68 | | SEE NOTES BELOW | DELTA | MANUAL | No | 1 GPM | 300 | 40 °F | 120 °F | 105 °F | | 2" | | 1-1/2" | 1/2" | 1/2" | THE INDIVIDUAL SHOWER STALL AND ACCESSORIES IS DETAIL BELOW IN ANOTHER DIVISION. PROVIDE A SHOWER DRAIN AS SPECIFIED IN "SOIL, WASTE, AND VENT PIPING SYSTEMS." SHOWER SYSTEM WITH ASSE 1016 COMPLIANT TYPE "T/P" THERMOSTATIC/PRESSURE BALANCING COMBINATION MIXING VALVE WITH ADJUSTABLE STOP SCREW TO LIMIT HANDLE TURN. PROVIDE MANUFACTURER'S FLOW RATE RESTRICTOR ON SHOWERHEAD. | |
| WC-1 | WATER CLOSET - FLR MNT
-TANK-ADA | | DRAKEII CST
454CEFG#01 | 77 WHITE VITREOUS CHINA | WHITE | TANK TYPE | | | No | | | 40 °F | | 40 °F | 1.28 gal | 1.28 gal 3" | | 2" | 1/2" | | ELONGATED FLOOR MOUNTED 2 PIECE TANK TYPE WATER CLOSET, TORNADO FLUSH 1.28 GPF, WITH SC534 ELONGATED OPEN FRONT SEAT. PROVIDE A 1/4" BRASS BALL VALVE AT WALL CONNECTION. UNIVERALS HEIGHT, COLOR TO BE SELECTED BY OWNER | |

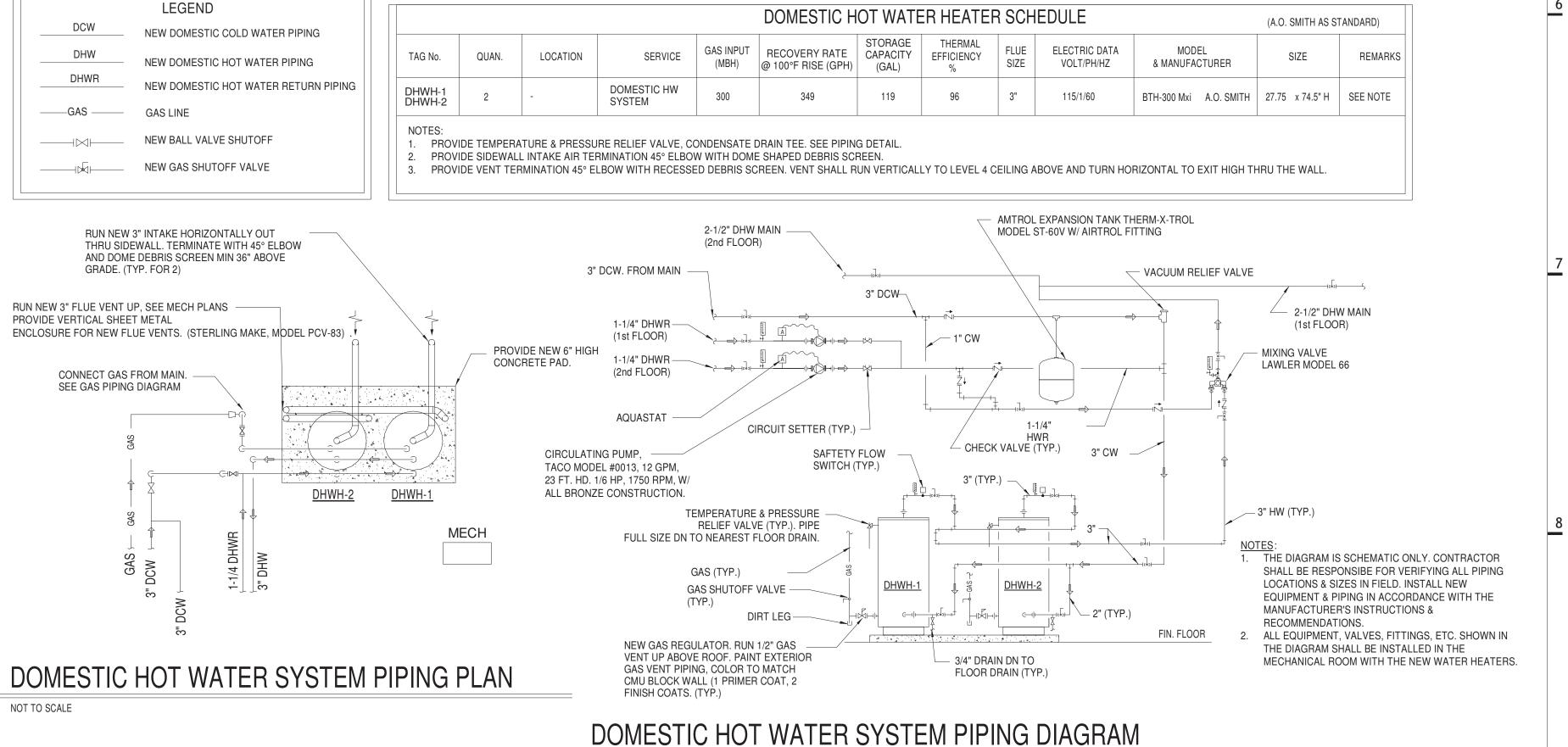
SH-1 - SHOWER STALL







WATER METER w/BACKFLOW PREVENTER PIPING DETAIL



NOT TO SCALE

P6.01

PERMIT / GMP SET

4/30/2021 12:44:10 PM © Hord Coplan Macht, Inc.

Engineering, Planning, Architecture Surveying, LLP 252 Main Street, Goshen, NY 10924 p. 201.447.6400 HCM/LCS BROADVIEW SENIOR LIVING AT PURCHASE COLLEGE

ARCHITECT HCM Design, Inc.

p. 410. 837. 7311

p. 410.467.2377

FOOD SERVICE

p. 717.733.5810

p. 610.313.9550

MEPFP ENGINEER LAN Associates

STRUCTURAL ENGINEER **Morabito Consultants**

Scopos Hospitality Group

INTERIOR DESIGNER

Merlino Design Partnership, Inc.

700 E. Pratt St, Suite 1200, Baltimore, MD 21202

952 Ridgebrook Road, suite 1700, Sparks MD 21152

300 West Chestnut Street, Suite 201, Ephrata, PA 17522

2200 Renaissance Blvd, Suite 300, Gulph Mills, PA 19406

hord coplan macht

ARCHITECTURE LANDSCAPE ARCHITECTURE **PLANNING** INTERIOR DESIGN




LAN ASSOCIATES Engineering, Planning, Architecture, Surveying, LLP PROFESSIONAL CERTIFICATION: I CERTIFY THAT THESE DOCUMENTS WERE PREPARED OR APPROVED BY ME, AND THAT I AM A DULY LICENSED ENGINEER UNDER THE LAWS OF THE STATE OF NEW YORK. LICENSE NUMBER: 090385

no. date revision BROADVIEW - SENIOR LIVING AT PURCHASE

COLLEGE - ASSISTED LIVING & MEMORY CARE (AL/MC) 4.1308.01

4/30/21 Scale As indicated

Drawing PLUMBING SCHEDULE & DETAILS



ARCHITECT HCM Design, Inc. 700 E. Pratt St, Suite 1200, Baltimore, MD 21202 p. 410. 837. 7311

STRUCTURAL ENGINEER **Morabito Consultants**

952 Ridgebrook Road, suite 1700, Sparks MD 21152 p. 410.467.2377

FOOD SERVICE Scopos Hospitality Group 300 West Chestnut Street, Suite 201, Ephrata, PA 17522 p. 717.733.5810

2200 Renaissance Blvd, Suite 300, Gulph Mills, PA 19406 p. 610.313.9550 **MEPFP ENGINEER**

LAN Associates Engineering, Planning, Architecture Surveying, LLP 252 Main Street, Goshen, NY 10924 p. 201.447.6400

BROADVIEW

SENIOR LIVING AT PURCHASE COLLEGE

hord coplan macht

ARCHITECTURE LANDSCAPE ARCHITECTURE PLANNING



LAN ASSOCIATES Engineering, Planning, Architecture, Surveying, LLP PROFESSIONAL CERTIFICATION: I CERTIFY THAT THESE DOCUMENTS WERE PREPARED OR APPROVED BY ME, AND THAT I AM A DULY LICENSED ENGINEER UNDER THE LAWS OF THE STATE OF NEW YORK.

no. date revision BROADVIEW - SENIOR LIVING AT PURCHASE COLLEGE - ASSISTED LIVING & MEMORY

PLUMBING DETAILS

PERMIT / GMP SET

© Hord Coplan Macht, Inc.

4/30/2021 12:44:11 PM