JAMES I. O'NEILL RENOVATION PROJECT

HIGHLAND FALLS - FORT MONTGOMERY CSD JAMES I. O'NEILL HIGH SCHOOL

HIGHLAND FALLS - ORANGE COUNTY - STATE OF NEW YORK

ARCHITECT'S PROJECT NO. 2020-117

SED No.44-09-01-04-0-008-017



SUPERINTENDENT:

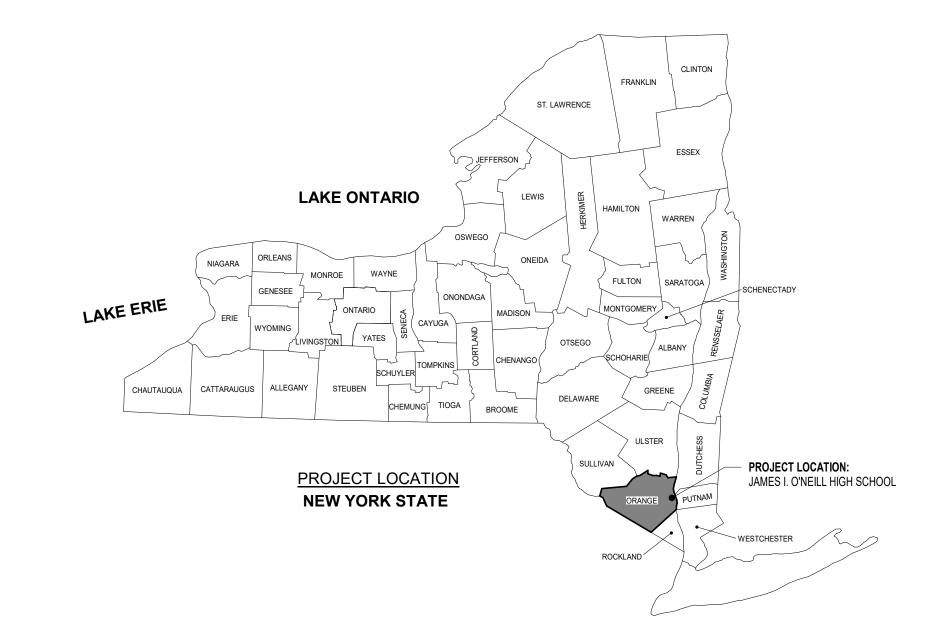
DR. FRANK SHEBOY

BOARD MEMBERS:

ANNE LAWLESS - PRESIDENT
NED KOPALD - VICE PRESIDENT
FAITH APRILANTE
JAMES DISALVO
AARON FALK
GUS KOUTSOURADES
GABE O'CONNELL

WEST POINT LIAISON:

COL H. CECIL MARSON



INDEX OF DRAWINGS:

GENERAL NOTES, SYMBOLS & ABBREVIATIONS 2) REFERENCE 3) CODE COMPLIANC BUILDING AREA AND FIRE AREA PLANS CC-101 CC-102 CC-103 CC-105 DEMOLITION PLAN DEMOLITION PLAN - SECOND FLOOR AREA B SECOND FLOOR PLAN - AREA B PARTIAL FIRST FLOOR PLAN - AREA B ENLARGED FLOOR PLANS AND INTERIOR ELEVATIONS - NEW LIFT LIFT LANDING STEEL STRUCTURE ENLARGED PLANS - GYMNASIUM BASKETBALL STRIPING PLAN ENLARGED PLANS - GYMNASIUM VOLLEYBALL STRIPING PLAN REFLECTED CEILING PLAN - GYMNASIUM 254 REFLECTED CEILING PLAN - AUDITORIUM 123 ROOM FINISH PLANS ROOM FINISH PLANS, SCHEDULES AND DETAILS 9) ELECTRICAL LEGEND, ABBREVIATIONS AND GENERAL NOTES PARTIAL SITE PLANS AND SITE DETAILS BASEMENT & FIRST FLOOR AREA B - PARTIAL PLANS FIRST & SECOND FLOOR AREA A - PARTIAL PLANS

TO THE BEST OF OUR KNOWLEDGE, INFORMATION AND BELIEF, THE PLANS AND SPECIFICATIONS ARE IN ACCORDANCE WITH APPLICABLE REQUIREMENTS OF THE ADOPTED CODES OF NYS (i.e. BUILDING, FIRE, PLUMBING, ETC.), ENERGY CONSERVATION CONSTRUCTION CODE OF NYS, INDUSTRIAL CODE RULE #56 AND CONSTRUCTION STANDARDS OF THE STATE OF NEW YORK EDUCATION DEPARTMENT

COPYRIGHT 2021 - BERNIER CARR & ASSOCIATES, ENGINEERS, ARCHITECTS AND LAND SURVEYORS, P.C. IT IS A VIOLATION UNDER THE NEW YORK STATE EDUCATION LAW FOR ANY UNAUTHORIZED ALTERATIONS TO THIS DOCUMENT AS PER ARTICLE 145 AND 147.



HIGHLAND FALLS - FORT MONTGOMERY CSD JAMES I. O'NEILL HIGH SCHOOL

21 MORGAN ROAD, HIGHLAND FALLS, NEW YORK 10928 TEL: 845.446.4914 FAX: 845.446.2123



Bernier, Carr & Associates Engineers, Architects and Land Surveyors, P.C. 327 Mullin Street, Watertown, NY 13601 (315) 782-8130 - www.thebcgroup.com

JAMES I. O'NEILL HIGH SCHOOL

HIGHLAND FALLS - FORT MONTGOMERY CSD

HIGHLAND FALLS - ORANGE COUNTY - STATE OF NEW YORK

ARCHITECT'S PROJECT NO. 2020-117

SET NO.

03/19/202

LIST OF ABBREVIATIONS **GENERAL NOTES** THE INFORMATION ON CONTRACT DRAWINGS G-001 APPLY TO ALL BUILDINGS IN INSIDE DIAMETER **ROOF DRAIN** TELECOMMUNICATIONS MAIN GROUND BAR AIR DEGREES FARENHEIT WEST, WIRE, WALL or WATTS THIS PROJECT AUTOMATIĆ AIR DAMPER CONCRETE INSTITUTE OF ELECTRICAL AND ELECTRONIC ENGINEERS NATURAL REFERENCE TOTAL HEAT CAPACITY ALL DRAWING SHEETS MAY INCORPORATE COLOR GRAPHICS WHICH INDICATE COND NON-COMBUSTIBLE or NORMALLY CLOSED REFRIG THICKNESS WITHOUT ANCHOR BOLT CONDUCTOR FIRE ALARM INSULATING GLASS REFRIGERATOR IMPORTANT INFORMATION AND SHALL BE PRINTED IN COLOR IF REPRODUCED BY TELECOMMUNICATIONS INTERMEDIATE DISTRIBUTION FRAME AIR CONDITIONING CONNECTION FIRE ALARM CONTROL PANEL INSULATED METAL PANEL NATIONAL ELECTRIC CODE REGISTER WALL TO WALL CONTRACTOR NATIONAL ELECTRICAL MANUFACTURERS ASSOCIATION REINF ACCU AIR COOLED CONDENSING UNIT CONSTR TMDF TELECOMMUNICATIONS MAIN DISTRIBUTION FRAME FURNISHED BY OTHERS REINFORCED WET BULB TEMPERATURE CONSTRUCTION NEMA FORWARD CURVED INCLUD(ING) ACLG ABOVE CEILING CONTINUOUS NON-FUSED REQUIRED WHITE BOARD CONTR NAT'I FIRE PROTECTION ASSOC ACOUSTICAL CEILING TILE INSUL TOP OF FOOTING CONTRACTOR FAN COIL UNIT INSULATION REVISION WATER CLOSET ADA AMERICANS WITH DISABILITIES ACT CONVECTOR FLOOR DRAIN or FIRE DAMPER INTERIOR NOT IN CONTRACT RFTURN FAN TOP OF MASONR WATER CLEAN OUT ADJUSTABI F CUSHION TILL FOUNDATION NUMBER or NORMALLY OPEN RIGID GAI VANIZED STEE TOP OF STEEL WALL FILTER ABOVE FINISHED FLOOR CERAMIC TILE FIRE EXTINGUISHER INSIDE PIPE SIZE NOMINAL RELATIVE HUMIDITY TERRAZZO TILE WOOD ABOVE FINISHED GRADE COPPER FIRE EXTINGUISHER CABINET NOT TO SCALE REHEAT COIL WATER GAUGE or WIRE GUARD THOUSAND CIRCULAR MILS KCMIL AUTHORITY HAVING JURISDICTION CABINET UNIT HEATER FINISH FLOOR ELEVATION ROOM TOP & BOTTOM WATER HEATER AIR HANDLING UNIT CLASSROOM UNIT VENTILATOR **FIBERGLASS** KILOVOLT AMPERES OUTDOOR AIR ROUGH OPENING TOP & GROOVE WATER HAMMER ARRESTOR AMPERE INTERRUPTING CAPACITY COMPOSITE WOOD or COLD WATER FIRE HOSE CABINET ON CENTER REVOLUTIONS PER MINUTE DUAL CHANNEL SURFACE RACEWAY KILOWATT **OUTSIDE DIAMETER** REINFORCED VINYL TILE UNDERGROUND WATER PRESSURE DROP **FLOOR** UNIT HEATER WATER RESISTANT OPPOSING HAND RTN UNDERWRITERS LABORATORIES AMERICAN NATIONAL STANDARDS INSTITUTE DRY BULB TEMPERATURE FULL LOAD AMPERES **ROOF TOP UNIT** WATER PROOFING LAMINATED APD OPPOSITE OF AIR PRESSURE DROP DOWELED CONSTRUCTION JOINT FLOW MEASURING STATION LEAVING AIR TEMPERATURE UNLESS NOTED OTHERWISE WELDED WIRE MESH APPROXIMATE FEET PER MINUTE LAVATORY ON VERTICAL CENTER ARCHITECTURAL FIRE RESISTANT GLASS SUPPLY AIR TRANSFORMER DRINKING FOUNTAIN POUND OUNCE FIBERGLASS REINFORCED PLASTIC SANITARY LINE DIAMETER UNIT VENTILATOR BACKWARD CURVED FOOT OR FEET LEAVING DRY BULB TEMPERATURE PUMP or POLE SOLID CORE or SITE CONTRACTOR DELTA LDB LGMF DIMENSION LIGHT GAGE METAL FRAMING SCHED VOLT PARTICLE BOARD FOOTING SCHEDULE BDD BACKDRAFT DAMPER FIN TUBE RADIATION PLUMBING CONTRACTOR SEAL VARNISHED LONG LEG HORIZ SFALER **DEW POINT TEMPERATURE** SQUARE FOOT VARIABI F AIR VOI UMF BELOW FINISH GRADE FABRIC WALL COVERING LONG LEG VERT POUNDS PER CUBIC FOOT BRAKE HORSEPOWER DECK PLATE CLEAN OUT LINEAR METAL PRESSURE DROP or PIPE DROP STRUCTURAL GLAZED TILE VAPOR BARRIER GLAZED BENCH MARK DUCT SMOKE DETECTOR LEXAN SHIELD PERFORATED VINYL COMPOSITION TILE BLDG PRE-FINISH SENSIBLE HEAT CAPACITY BLOCK(ING DIRECT EXPANSION GALVANIZED VESTIBULE BUILDING MANAGEMENT SYSTEM GLAZED BLOCK LEAVING WET BULB TEMPERATURE STATIC PRESSURE VARIABLE FREQUENCY DRIVE BRG EAST GENERAL CONTRACTOR PLYWD PLYWOOD STAINED POLISHED CNC VERIFY IN FIELD LEAVING WATER TEMPERATURE GROUND FAULT CIRCUIT INTERRUPTER SPECIFICATION BTU BRITISH THERMAL UNIT **ENTERING AIR TEMPERATURE** PLASTIC LAMINATE VENTILATED PLASTIC BAS GLZ CMU GLAZED CMU BTUH BRITISH THERMAL UNITS PER HOUR ELECTRICAL CONTRACTOR PUMPED CONDENSATE VINYL WALL COVERING SINGLE CHANNEL SURFACE RACEWAY **BUILT-UP ROOF** ENTERING DRY BULB GROUND OR GROUNDING MAKE UP AIR UNIT GALLONS PER MINUTE POLYETHYLENE STATIONARY ROOF VENTILATOR EXHAUST FAN MAXIMUM BALL VALVE PORC GLAZED WALL TILE 1000 BTUH PORCELAIN STAINLESS STEEL EFFICIENCY CONDUIT EXISTING FIRE EXTINGUISHER GYP BD PAIR or PIPE RISE GYPSUM BOARD SHUNT TRIP MEMBRANE CARP MECHANICAL CONTRACTOR STANDARD CARPET EXPANSION JOINT POWER ROOF EXHAUST HOSE BIB CIRCUIT BREAKER MCA MCB MAXIMUM CIRCUIT AMPACITY FI FCTRIC PORCEI AIN TILE STEEL STOR POUNDS PER SQUARE FOOT CEMENTITIOUS BACKER BOARD FI EVATION HOLLOW CORE MAIN CIRCUIT BREAKER STORAGE CBD CHALK BOARD **EMERGENCY** HANDICAP MCC MOTOR CONTROL CENTER POUNDS PER SQUARE INCH STRAIGHT STRUCT CEILING CASSETTE UNIT **EMBEDMENT** MANUAL DAMPER PT(D) PAINTED STRUCTURAL HOLLOW METAI COLD CONDENSATE DRAIN **ELECTRICAL METALLIC TUBINO** MAIN DISTRIBUTION FRAME PARTITION SUSP SUSPENDED HANDS OFF AUTOMATIC SWITCH EPOXY PAINT MECHANICAL POLYVINYL CHLORIDE SHEET VINYL PVMT CABINET EXHAUST FAN **EQUIPMENT** HORIZONTAL MANUFACTURER PAVEMENT SWITCH CEMENT PLASTER ELECTRICAL ROOM GROUND BAR HORSEPOWER POWER SQUARE YARD EXTERNAL STATIC PRESSURE **MISCELLANEOUS** SYMMETRICAL CUBIC FEET PER MINUTE EXPOSED STRUCTURAL STEEL HEAT RECOVERY VENTILATOR MAIN LUGS ONLY MNCA TREAD CAST IRON PIPE HIGH SCHOOL MINIMUM CIRCUIT AMPACITY QUANTITY CONTROL JOINT EACH WAY or EYE WASH MASONRY OPENING TACK BOARD CENTER LINE ENTERING WET BULB TEMPERATURI **HEATING** MAXIMUM OVER-CURRENT PROTECTION TO BE REMOVED **CURRENT LIMITING FUSE ELECTRIC WATER COOLE HUMIDITY RATIO** MTD MTG RETURN AIR TRIPLE DUTY MOUNTED CLG CEILING ENTERING WATER TEMPERATURI HTG/VENTILATION/A/C **TELEPHONE** MEETING RADIUS **TEMPORARY** HOT WATER COIL RUBBER BASE EXPANSION COMPENSATOR METAL CONSTRUCTION MANAGER TERR ROOFING CONTRACTOR **TERRAZZO** HARDWARE FXPI OSION PROOF CFRAMIC MOSAIC TILE HOT WATER RETURN REINFORCED CORNER BARS TRANSFER GRILLE TELECOMMUNICATION GROUND BAR CONC MASONRY UNIT EXTERIOR HOT WATER SUPPLY REINFORCED CONC PIPE HYDRANT ARCHITECTURE SYMBOLS **GENERAL RENOVATION NOTES GENERAL DEMOLITION NOTES** LIFE SAFETY CONSIDERATIONS STANDARD SYMBOLS PERFORM DEMOLITION IN AN ORGANIZED AND CAREFUL MANNER. LEAVE AREAS UNDER DEMOLITION CLEAN AND ORDERLY AT THE AT ALL TIMES THROUGHOUT THE DURATION OF THE PROJECT, THE ELECTRICAL CONTRACTOR SHALL BE RESPONSIBLE FOR **KEY PLAN:** 1. DEFINITIONS EXISTING DOOR NUMBER END OF EACH SHIFT MAINTAINING THE ELECTRICAL DISTRIBUTION & FIRE DETECTION SYSTEM IN AN OPERATIONAL STATE THROUGHOUT ALL OWNER NAME —— ROOM NAME ROOM NAME & NUMBER OCCUPIED AREA. — ROOM NUMBER PROTECT BUILDING OR SYSTEM COMPONENTS SCHEDULED TO REMAIN. PROVIDE FOR REPAIRS TO EXISTING BUILDING OR SYSTEM GENERAL RENOVATION NOTES AS FOUND ON THIS SHEET SHALL APPLY TO ALL PRIME CONTRACTORS AND TO ALL AREAS COMPONENTS IMPACTED BY DEMOLITION UNDER THIS CONTRACT. THROUGHOUT THE EXISTING FACILITY. THROUGHOUT THE DURATION OF THE PROJECT ALL CONTRACTORS SHALL MAINTAIN CLEAR AND SAFE PASSAGE THROUGH NEW DOOR NUMBER EXISTING CORRIDORS. TEMPORARY CONSTRUCTION BARRIERS WILL BE ERECTED AND MAINTAINED (BY THE GENERAL MINIMIZE INTERFERENCE TO OWNER OCCUPIED AREAS OR AREAS NOT INCLUDED IN SCOPE OF WORK THROUGHOUT DEMOLITION 1.2. SPECIFIC RENOVATION NOTES:
SPECIFIC RENOVATION NOTES ARE FOUND THROUGHOUT THE CONTRACT DRAWINGS AND APPLY TO THE RESPONSIBLE PRIME CONTRACTOR) IN LOCATIONS INDICATED ON THE DRAWINGS OR AS DIRECTED BY THE ARCHITECT. SEE BARRIER CONSTRUCTION DEMOLITION SYMBOL CONTRACTOR. THESE NOTES ARE SPECIFIC TO THE AREA OR ITEM INDICATED AND FOR ALL SIMILAR (TYPICAL) CONDITIONS. WINDOW TYPE COORDINATE DEMOLITION WORK OF THIS CONTRACT WITH THE WORK OF ALL OTHER CONTRACTS AND THE OWNER. COORDINATE ALL ORGANIC COMPOUNDS INCLUDING BUT NOT LIMITED TO NEW CARPET, BASE, VCT ADHESIVE, PAINTS, SEALERS & FINISHES 5 KEY NOTE WITH GC'S ASBESTOS ABATEMENT SUB-CONTRACTOR PRIOR TO THE COMMENCEMENT OF ALL WORK. SHALL BE PROVIDED A MINIMUM OF 48 HOURS "BAKING OUT" TIME PRIOR TO BUILDING OCCUPATION. CONTRACTOR TO PROVIDE PRIOR TO THE COMMENCEMENT OF WORK IN EACH AREA THE OWNER SHALL REMOVE ALL MOVABLE ITEMS INCLUDING SHELVING. ALL NECESSARY TEMP SPACE VENTILATION AS NEEDED TO THOUROUGHLY EXHAUST ALL ODORS. FURNITURE FOUIPMENT AND SUPPLIES ALL BUILT-IN ITEMS DESIGNATED FOR REMOVAL INCLUDING BUT NOT LIMITED TO IDENTIFY ANY REMAINING OR ABANDONED UTILITIES WITHIN DEMOLITION AREAS. IDENTIFICATION TAGS SHALL BE IN ACCORDANCE CASEWORK CAULK AND TACKBOARDS PROJECTION SCREENS, ETC. SHALL BE REMOVED AND DISPOSED OF OR SAFELY STORED ALL CONTRACTORS MUST MAINTAIN MSDS FORMS INDICATING SAFE TIMES FOR OCCUPANCY ON SITE FOR ALL VOLATILE WITH APPLICABLE SPECIFICATION SECTIONS (IF SCHEDULED FOR REUSE) BY THE GENERAL CONTRACTOR. THE OWNER SHALL RESERVE THE RIGHT TO MAINTAIN OWNERSHIP FI EVATION NUMBER OF ANY AND ALL EXISTING ITEMS SCHEDULED FOR REMOVAL. MATERIALS INCORPORATED IN THE WORK. INTERIOR ELEVATIONS REMOVE ALL DEMOLISHED MATERIALS FROM THE WORK SITE AS WORK PROGRESSES UNLESS NOTED OTHERWISE. OWNER SHEET WHERE ELEVATION IS SHOWN (6) METAL STUD PART. THE CONTRACTOR IS ADVISED THAT THE PRESENCE OF OSHA LEAD-BASED PAINT MAY EXIST ON EXISTING INTERIOR AND RETAINS THE RIGHT TO KEEP ANY MATERIALS OR EQUIPMENT REMOVED, TURN OVER SUCH ITEMS TO OWNER UPON REQUEST. THE GENERAL CONTRACTOR SHALL BE COMPLETELY RESPONSIBLE FOR THE DEMOLITION, REMOVAL AND PROPER DISPOSAL OF ALL EXISTING STRUCTURAL COMPONENTS, FLOORS, WALLS, CEILINGS, DOORS, AND FRAMES, CASEWORK, CANOPIES, CONCRETE EXTERIOR FINISHES AND STEEL FRAMING MEMBERS. IDENTIFIED ON DRAWINGS. THE LEAD-BASED PAINT TEST REPORT IS ON FIXTURE ID FOUNDATIONS AND SLABS, AND ALL ATTACHED OR RELATED MATERIALS AND SYSTEMS AS DESIGNATED IN THE CONTRACT RECORD WITH THE DISTRICT AND AVAILABLE TO THE CONTRACTORS. DOCUMENTS AND AS NEEDED FOR A COMPLETE AND PROPER RENOVATION AND ADDITION PROJECT, UNLESS OTHERWISE NOTED. EXTERIOR ELEVATIONS THE CONTRACTOR SHALL COMPLETE DEMOLITION (COMPONENT REMOVAL) IN ACCORDANCE WITH U.S. DEPARTMENT OF HOUSING THE REMAINING FLOOR, WALL OR CEILING SYSTEM AFFECTED BY CUTTING OR DEMOLITION SHALL BE PATCHED TO THE EXTENT SHEET WHERE ELEVATION IS SHOWN & URBAN DEVEOPMENT GUIDELINES FOR THE EVALUATION AND CONTROL OF LEAD-BASED PAINT HAZARDS, PART XI REQUIRED TO MATCH ADJACENT CONSTRUCTION MATERIALS AND FINISHES. SEE SPECIFICATIONS SECTION 01-7329-CUTTING AND HOUSING AND CHILD OCCUPIED FACILITIES AND APPLICABLE OSHA REGULATIONS INCLUDING BUT NOT LIMITED TO 29 PRIOR TO THE COMPLETE DEMOLITION AND REMOVAL OF FLOORS, WALLS, CEILING AND ROOF SYSTEMS BY THE G.C. THE CFR1910.1025 LEAD IN GENERAL INDUSTRY STANDARD & 29 CFR 1926.26LEAD IN CONSTRUCTION INDUSTRY STANDARD. A DETAIL NUMBER DISCONNECTION OF ALL RELATED POWER, WIRING, ELECTRICAL FIXTURES AND LIGHTING REMOVALS AND DISPOSALS SHALL BE SED CONTROL NO. 44-09-01-04-0-008-017 DETAIL MARK PERFORMED BY THE PRIME FLECTRICAL CONTRACTOR, THE DISCONNECTION OF ALL RELATED DRAIN PIPING, WATER SUPPLY ALL CONTRACTORS ARE ADVISED THAT ANY DISTURBING OF ASBESTOS CONTAINING MATERIAL (KNOWN OR ASSUMED) AT THE SHEET WHERE DETAIL IS SHOWN ACCESSIBLE TURNING PROJECT SITE IS PROHIBITED BY ALL CONTRACTORS OTHER THAN A NYS LICENSED ASBESTOS CONTRACTOR. THE ASSESTOS PIPING. VENT PIPING AND RELATED PLUMBING FIXTURES SHALL BE BY THE PRIME PLUMBING CONTRACTOR. ALL DISCONNECTS OF RADIUS PYRIGHT © 2021 - BCA ARCHITECTS & ENGINEERS, WARNING - IT IS A VIOLATION (HEATING SUPPLY, RETURN PIPING, DUCT WORK, FANS, RELATED MOTORS PIPING & CONTROLS SHALL BE BY THE PRIME CONTRACTOR SHALL BE IN COMPLIANCE W/ NYS CODE RULE 56. THE NEW YORK STATE EDUCATION LAW FOR ANY UNAUTHORIZED ALTERATIONS T MECHANICAL CONTRACTOR THIS DOCUMENT AS PER ARTICLE 145 AND 147. IN THE EVENT OF AN UNCONTROLLED ASBESTOS DISTURBANCE. THE ROOM / SPACE / AREA SHALL BE VACATED & ISOLATED SECTION NUMBER INDIVIDUAL MECHANICAL PLUMBING OR ELECTRICAL COMPONENTS SCHEDULED FOR REMOVAL ON ROOFS, FLOORS, WALLS OR IMMEDIATELY. THE ASBESTOS CONTRACTOR SHALL COMMENCE THE APPROPRIATE CLEAN-UP INCLUDING ALL NOTIFICATIONS, - SHEET WHERE SECTION IS SHOWN SECTION MARK **BCA Architects & Engineers** CEILINGS WHICH ARE NOT OTHERWISE SCHEDULED FOR COMPLETE DEMOLITION, SHALL BE DISCONNECTED AND REMOVED IN AND/OR VARIANCES REQUIRED THEIR ENTIRETY BY EACH RESPECTIVE PRIME CONTRACTOR. EXCEPT AS NOTED IN SPECIFICATION SECTION 01-7329. ALL CUTTING AND PATCHING OF BUILDING COMPONENTS REQUIRED TO FACILITATE THEIR WORK SHALL BE THE RESPONSIBILITY OF EACH Ithaca | Saratoga Springs | Watertown PRIME CONTRACTOR. ALL PATCHING SHALL MATCH THE EXSTING COMPONENTS AND FINISHES. CUTTING AND PATCHING SHALL BE PERFORMED BY PERSONNEL TRAINED AND REGULARLY EMPLOYED FOR SUCH SERVICES. WWW.THEBCGROUP.COM REFERENCE ELEVATION ACCESSIBLE FIXTURE ALL EXISTING FLOOR, WALL, CEILING AND MISCELLANEOUS SURFACES SCHEDULED IN THE CONTRACT DOCUMENTS TO RECEIVE NEW FINISHES SHALL BE PROPERLY REPAIRED, PATCHED AND PREPARED TO RECEIVE NEW FINISHES. ALL IN ACCORDANCE WITH THE NEW FINISH MANUFACTURER'S WRITTEN RECOMMENDATIONS. PREPARATIONS SHALL INCLUDE THE INFILL OF EXISTING MATCH LINE HOLES, CRACKS AND IMPERFECTIONS AS WELL AS THE REMOVAL OF SCREWS AND NAILS FOR A SMOOTH APPEARANCE TO MATCH ALL EXISTING HOLOW METAL DOOR & WINDOW FRAMES, AND ASSOCIATED TRIM IN EXISTING ROOMS SCHEDULED TO RECEIVE NE STEEL FINISHES SHALL ALSO BE PROPERLY PREPARED ACCORDING TO THE MANUFACTURER'S WRITTEN RECOMMENDATIONS, PRIMED, AND FINISH PAINTED. COLOR TO BE SELECTED BY ARCHITECT. ALL PRIME CONTRACTORS SHALL BE RESPONSIBLE FOR THE TIMELY REMOVAL AND OFF SITE DISPOSAL OF ALL DEBRIS BRICK RESULTING FROM THEIR WORK. ABSOLUTELY NO DEBRIS (I.E. PLASTER, MORTAR, GROUT, CONCRETE, PAINT ETC.) EITHER DIRECTLY OR BY CLEANING OF TOOLS SHALL BE DISPOSED OF THROUGH EXISTING PLUMBING FIXTURES OR SANITARY WASTE **ENGINEERS** PIPING SYSTEM. IF THE PROPER CLEAN UP IS NOT PROVIDED TO THE SATISFACTION OF THE OWNER AND THE ARCHITECT, ANY INDEPENDENT COSTS INCURRED BY THE OWNER TO OBTAIN CLEAN UP SERVICES SHALL BE BILLED DIRECTLY TO THE PRIME UNEXCAVATED EARTH CONTRACTORS AS DIRECTED BY THE ARCHITECT. INSUFFIECIENT CLEAN UP BY PRIME CONTRACTORS THROUGHOUT THE DURATION OF THIS PROJECT WILL NOT BE TOLERATED. IF THE RESPONSIBLE PARTY CAN NOT BE IDENTIFIED, THEN EACH PRIME CONTRACTOR WILL SHARE IN CLEAN-UP COSTS BASED UPON THEIR CONTRACT VALUE AS COMPARED TO THE OVERALL CONCRETE CONTRACTORS SHALL FIELD VERIFY ALL EXISTING CONDITIONS AND DIMENSIONS PRIOR TO COMMENSEMENT OF ANY WORK OR SHOP FABRICATIONS. ANY REQUIRED CHANGES TO WORK SHOWN ON DRAWIGNS SHALL BE COORDINATED WITH THE ARCHITECT / ENGINEER AND OTHER CONTRACTORS PRIOR TO CONSTRUCTION. 10. ALL WORK SHOWN ENCOMPASSES BOTH THE DRAWINGS AND SPECIFICATIONS. WORK INCLUDED ON THE DRAWINGS ONLY OR IN

PLYWOOD

CONCRETE BLOCK

BATT INSULATION

ROOF INSULATION

WOOD BLOCKING

RIGID WALL INSULATION

CONCRETE BLOCK (SECTION)

JAMES I. O'NEILL RENOVATION PROJECT

HIGHLAND FALLS - FORT MONTGOMERY CSD

JAMES I. O'NEILL HIGH SCHOOL

HIGHLAND FALLS - ORANGE COUNTY - STATE OF NEW YORK

DESCRIPTION

PROJECT NUMBER

2020-117

DATE 03/19/2021

GENERAL NOTES, SYMBOLS & ABBREVIATIONS

REV DATE

DRAWN BY

CHECKED BY

SHEET NUMBER

THE SPECIFICATION ONLY, SHALL BE INCORPORATED AS IF INCLUDED IN BOTH. SYSTEMS ARE INTENDED TO BE COMPLETE AND

FULLY FUNCTIONING. THE CONTRACTOR SHALL PROVIDE SUCH COMPONENTS AS NECESSARY FOR A FULLY FUNCTIONING

ALL CONTRACTORS ARE RESPONSIBLE FOR COORDINATING THEIR WORK WITH THE WORK OF OTHER CONTRACTORS AND THE

ALL EQUIPMENT SHALL BE INSTALL IN STRICT ACCORDANCE WITH THE MANUFACTURER'S INSTALLATION INSTRUCTION MANUAL OR

ABOVE FINISHED FLOOR (AFF) DIMENSIONS SHOWN ON THE DRAWINGS INDICATED CLEAR DIMENSIONS FROM FINISH FLOOR (FF)

DRAWINGS MEAN THE LATEST EDITION, AMENDMENT AND REVISION OF SUCH REFERENCED STANDARD / CODE IN EFFECT ON THE

ALL EQUIPMENT OR MATERIALS SHALL BE NEW. ANY COMPONENTS SHOWN IN AN EXISTING SYSTEM SHALL BE OF THE SAME

15. ALL REFERENCES TO APPLICABLE CODES, SPECIFICATIONS AND STANDARDS CALLED FOR IN THE SPECIFICAITONS OR ON THE

16. CONTRACT DRAWINGS ARE, IN PART, DIAGRAMATIC AND ARE INTENDED TO CONVEY THE SCOPE OF THE WORK AND INDICATE THE GENERAL ARRANGEMENT OF THE EQUIPMENT. FOLLOW THE DRAWINGS IN LAYING OUT THE WORK. CONSULT ALL DRAWINGS OF

ALL TRADES TO BECOME FAMILIAR WITH ALL CONDITIONS AFFECTING THE WORK AND TO VERIFY SPACES IN WHICH THE WORK WILL BE INSTALLED. PROVIDE ALL ACCESSORIES REQUIRED FOR A COMPLETE, OPERATIONAL, AND SATISFACTORY INSTALLATION

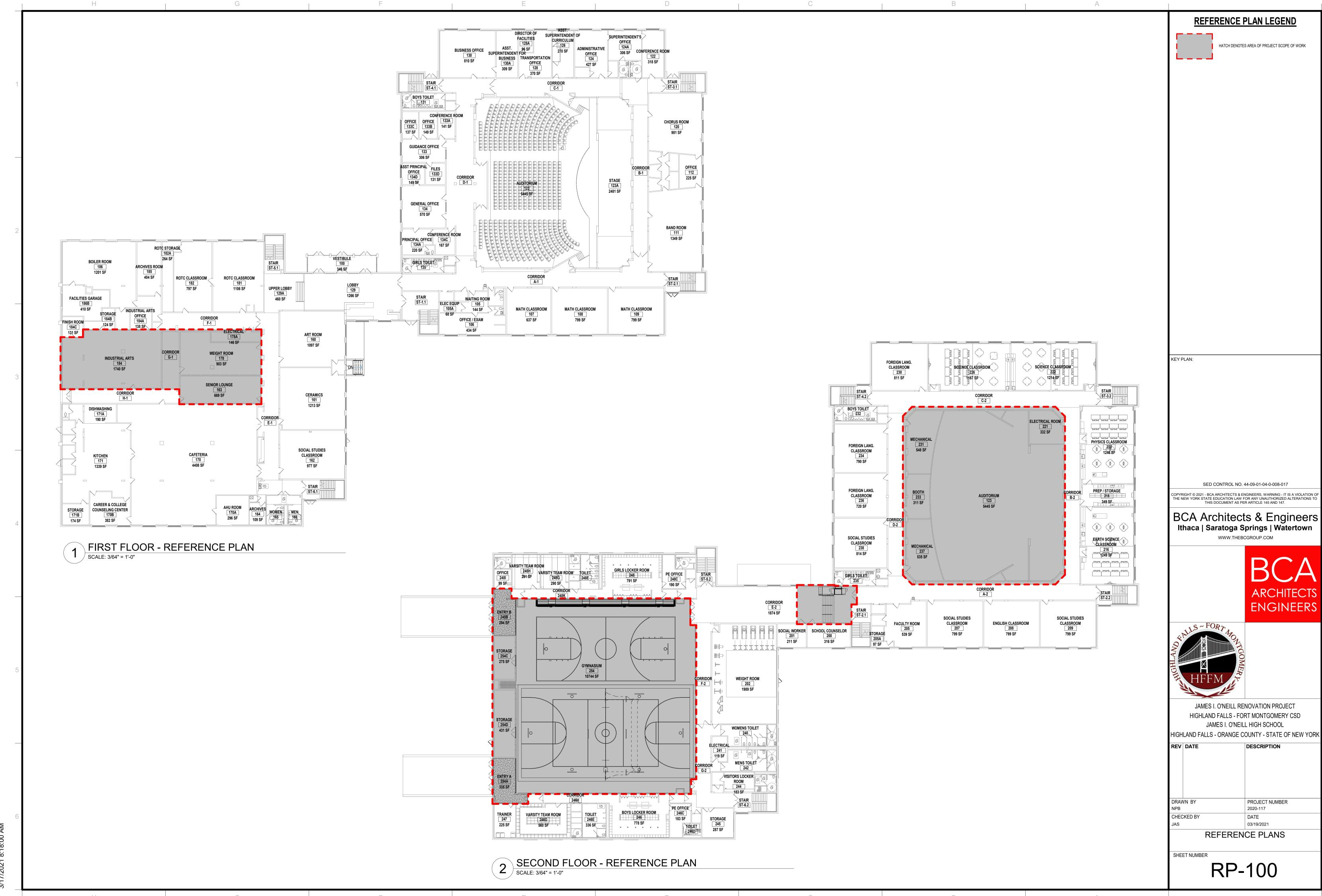
OWNER. COORDINATE REQUIRED SHUTDOWNS OF ANY EXISTING SYSTEMS WITH THE OWNER.

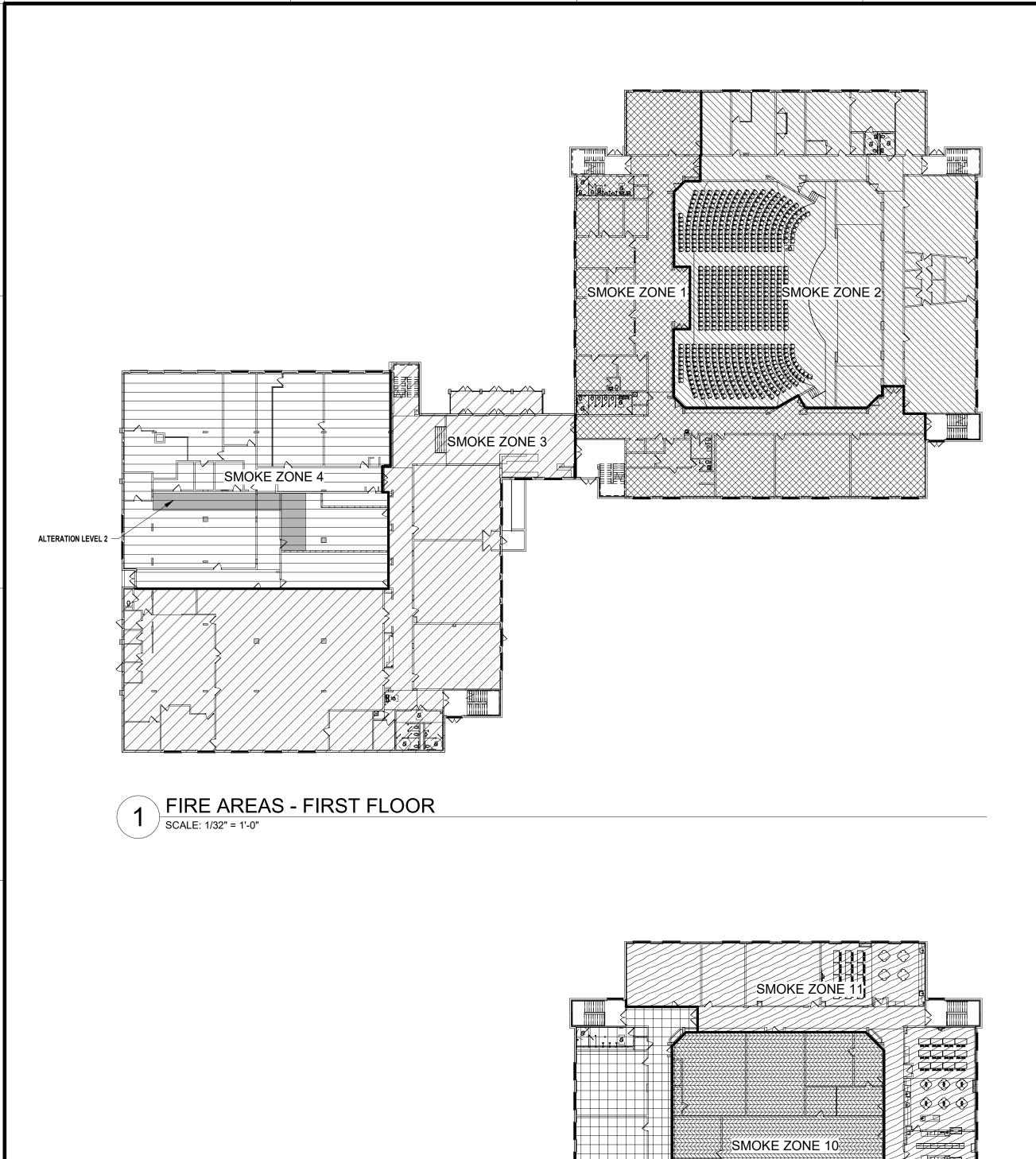
MANUFACTURER'S REPRESENTATIVE'S WRITTEN INSTRUCTIONS.

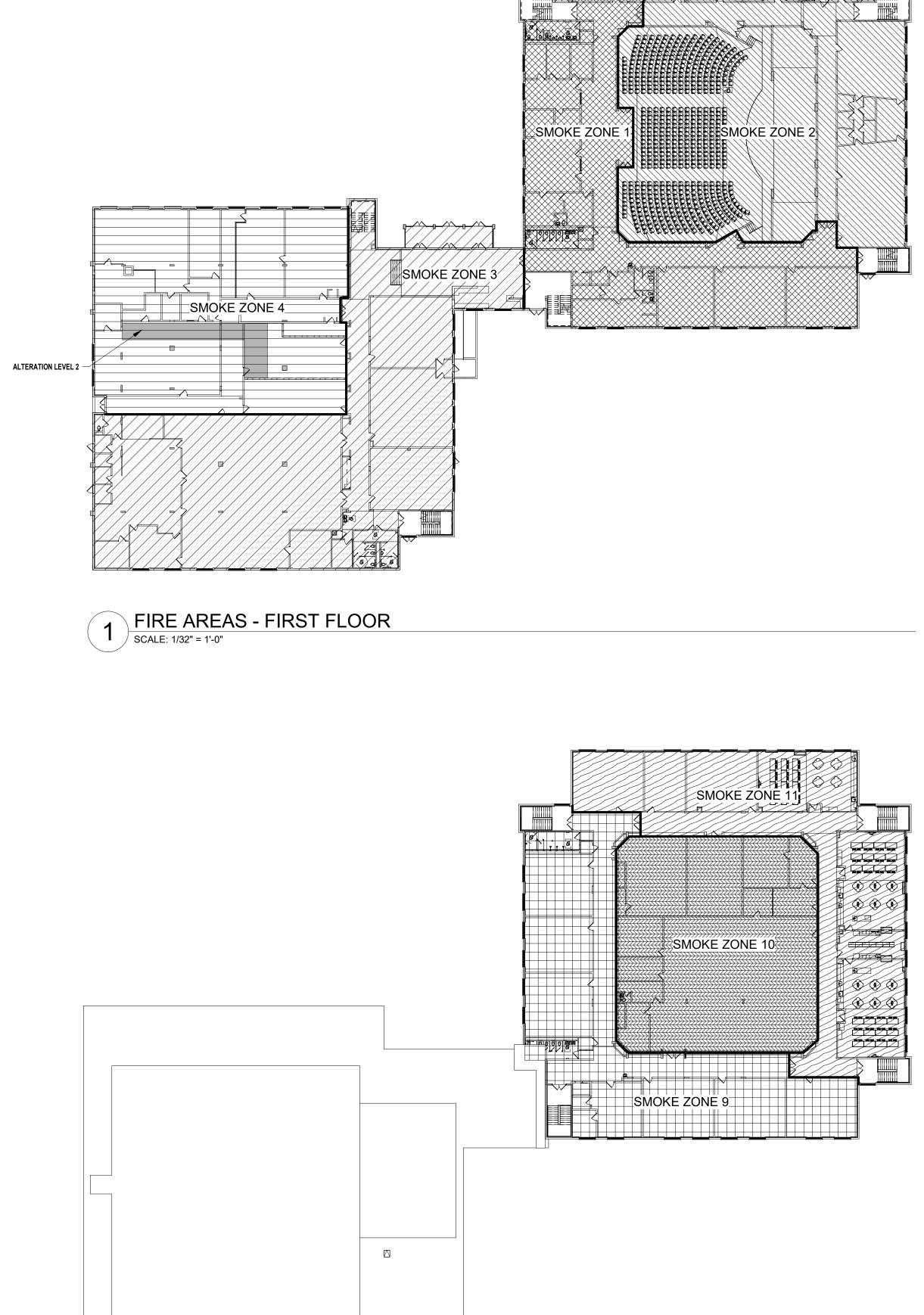
TO BOTTOM OF UNIT OR FIXTURE UNLESS NOTED OTHERWISE.

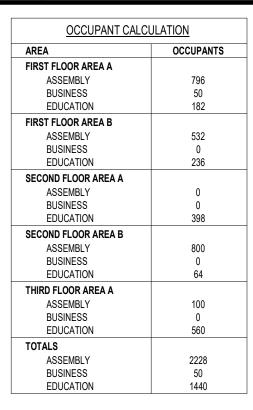
MANUFACTURER. UNLESS NOTED OTHERWISE.

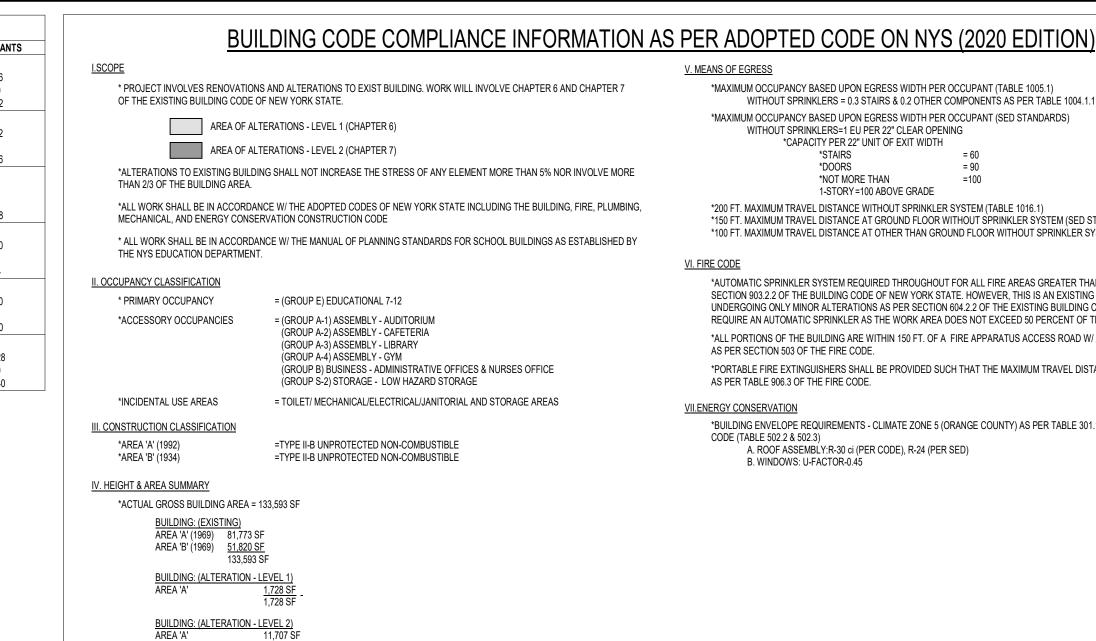
DATE OF THESE CONTRACT DOCUMENTS.











AREA 'B'

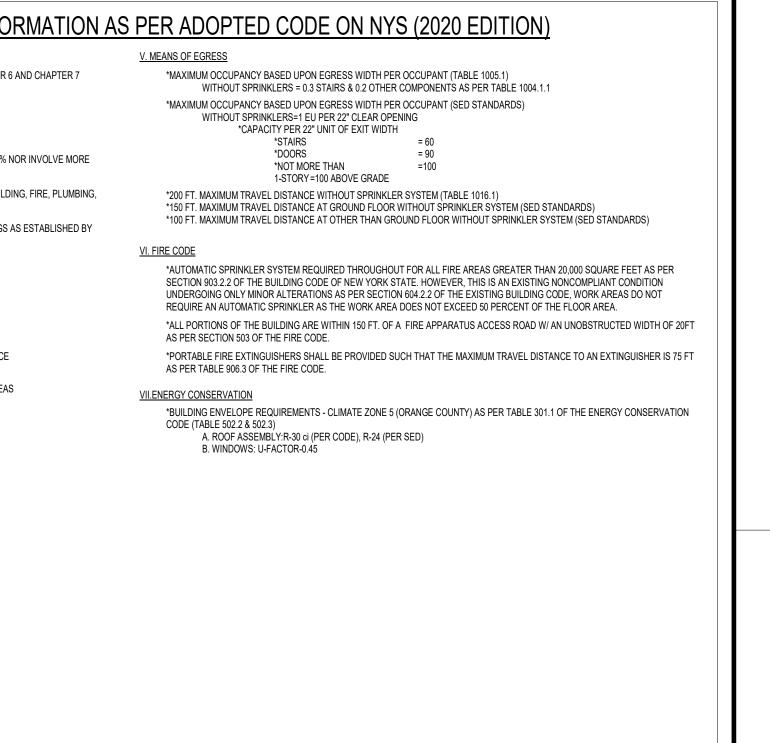
*PERMITTED BUILDING AREA (TABLE 503)

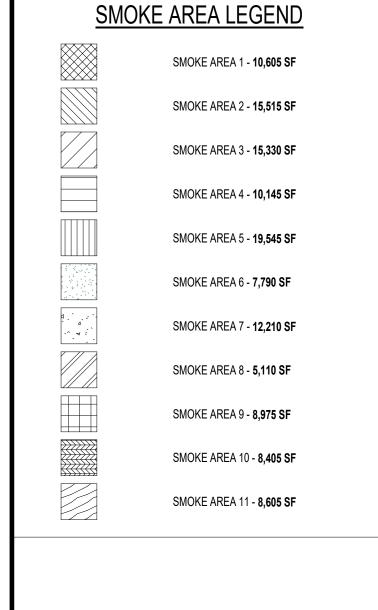
*MAXIMUM OVERALL BUILDING HEIGHT ABOVE GRADE GROUP E = 52 FT+- (1934 WING), 3-STORIES *PERMITTED BUILDING HEIGHT (TABLE 503):

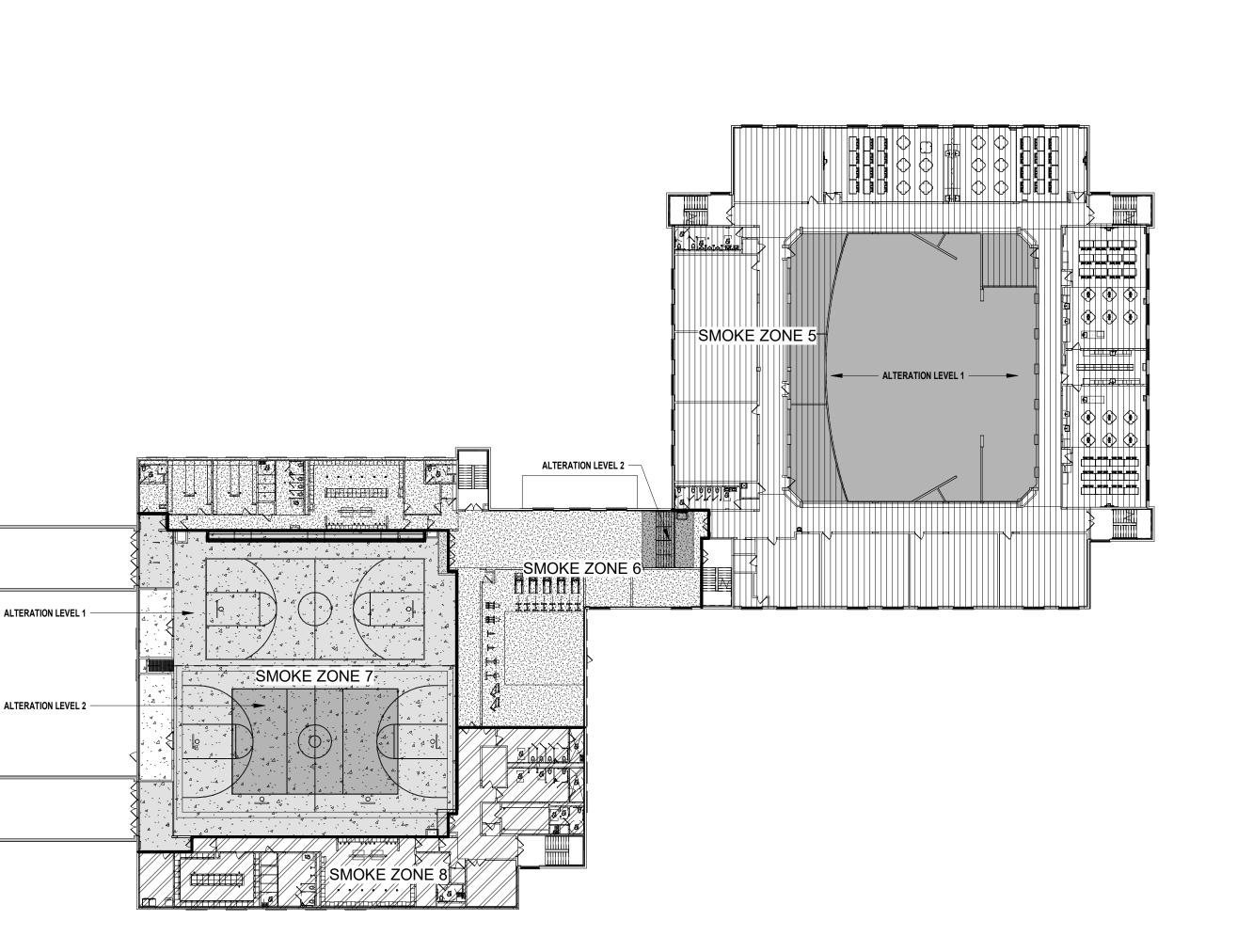
> GROUP E (TYPE IIB) = 2 STORIES, 55 FT (TYPE IIA) = 3 STORIES, 65 FT

GROUP E (TYPE IIB) = 14,500 SF PER STORY; (TYPE IIA)= 26,500 SF PER STORY

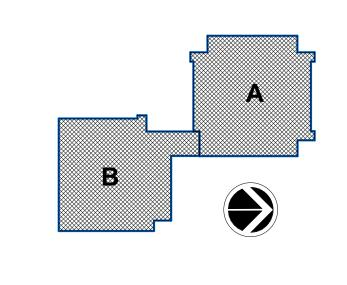
EXISTING BUILDING IS A EXISTING NON-CONFORMING PER CHAPTER 6 OF THE EXISTING BUILDING CODE











KEY PLAN:

SED CONTROL NO. 44-09-01-04-0-008-017

BCA Architects & Engineers Ithaca | Saratoga Springs | Watertown WWW.THEBCGROUP.COM





JAMES I. O'NEILL RENOVATION PROJECT HIGHLAND FALLS - FORT MONTGOMERY CSD JAMES I. O'NEILL HIGH SCHOOL

HIGHLAND FALLS - ORANGE COUNTY - STATE OF NEW YORK

DRAWN BY	PROJECT NUMBER 2020-117
CHECKED BY	DATE
IAC	00/40/0004

BUILDING AREA AND FIRE AREA PLANS

SHEET NUMBER

CC-100

FIRE AREAS - THIRD FLOOR

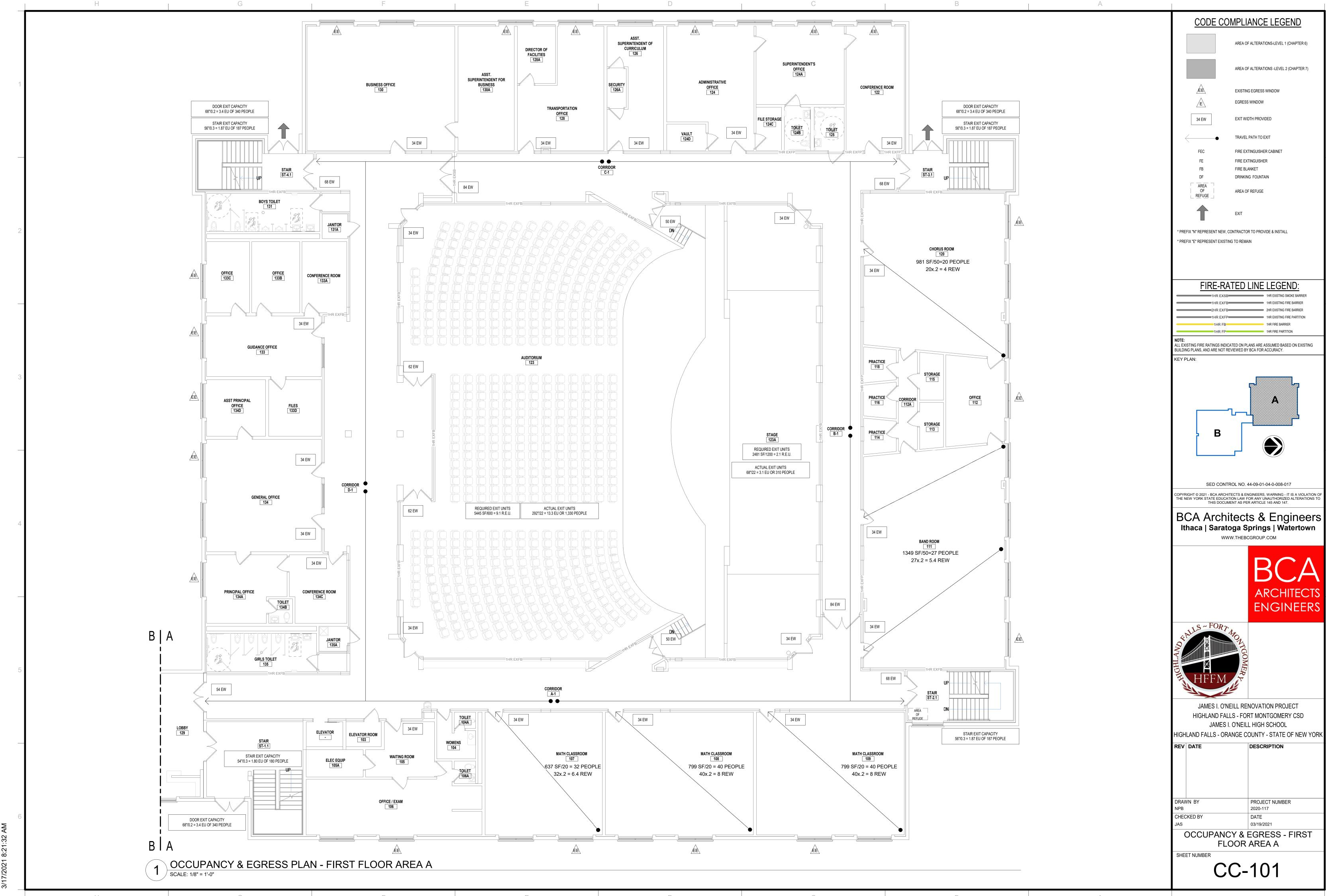
SCALE: 1/32" = 1'-0"

COPYRIGHT © 2021 - BCA ARCHITECTS & ENGINEERS, WARNING - IT IS A VIOLATION OF THE NEW YORK STATE EDUCATION LAW FOR ANY UNAUTHORIZED ALTERATIONS TO THIS DOCUMENT AS PER ARTICLE 145 AND 147.

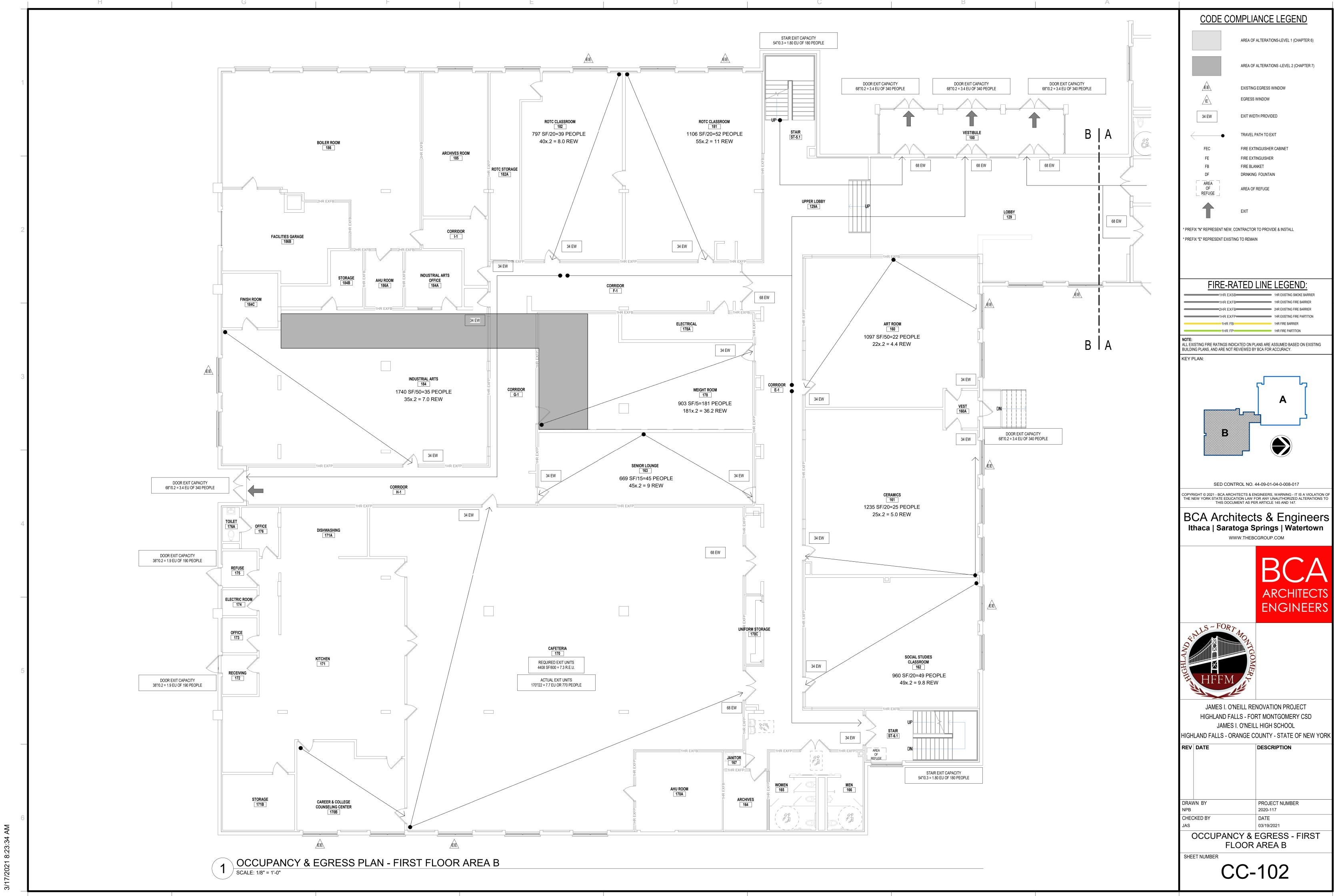


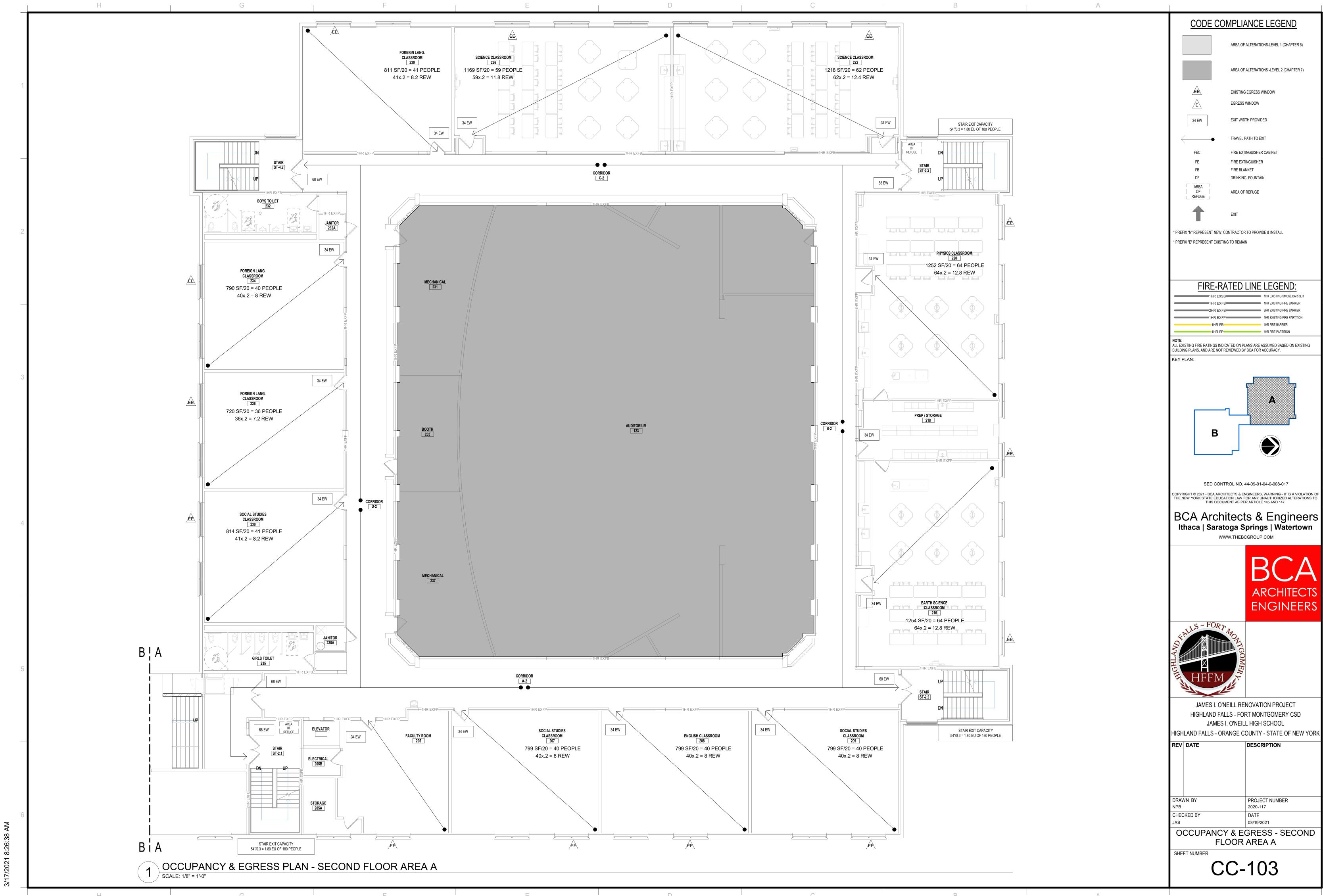


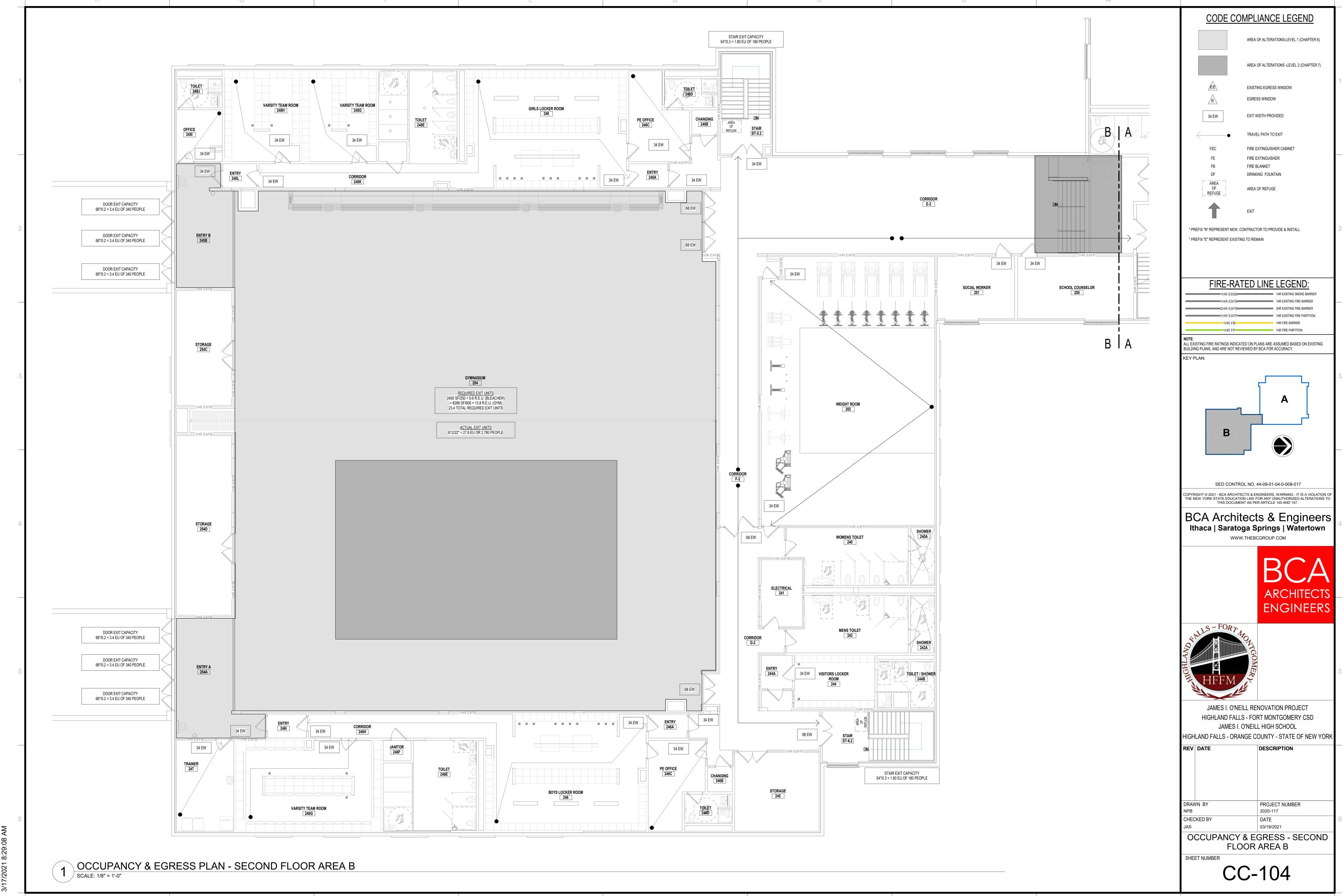
REV DATE DESCRIPTION

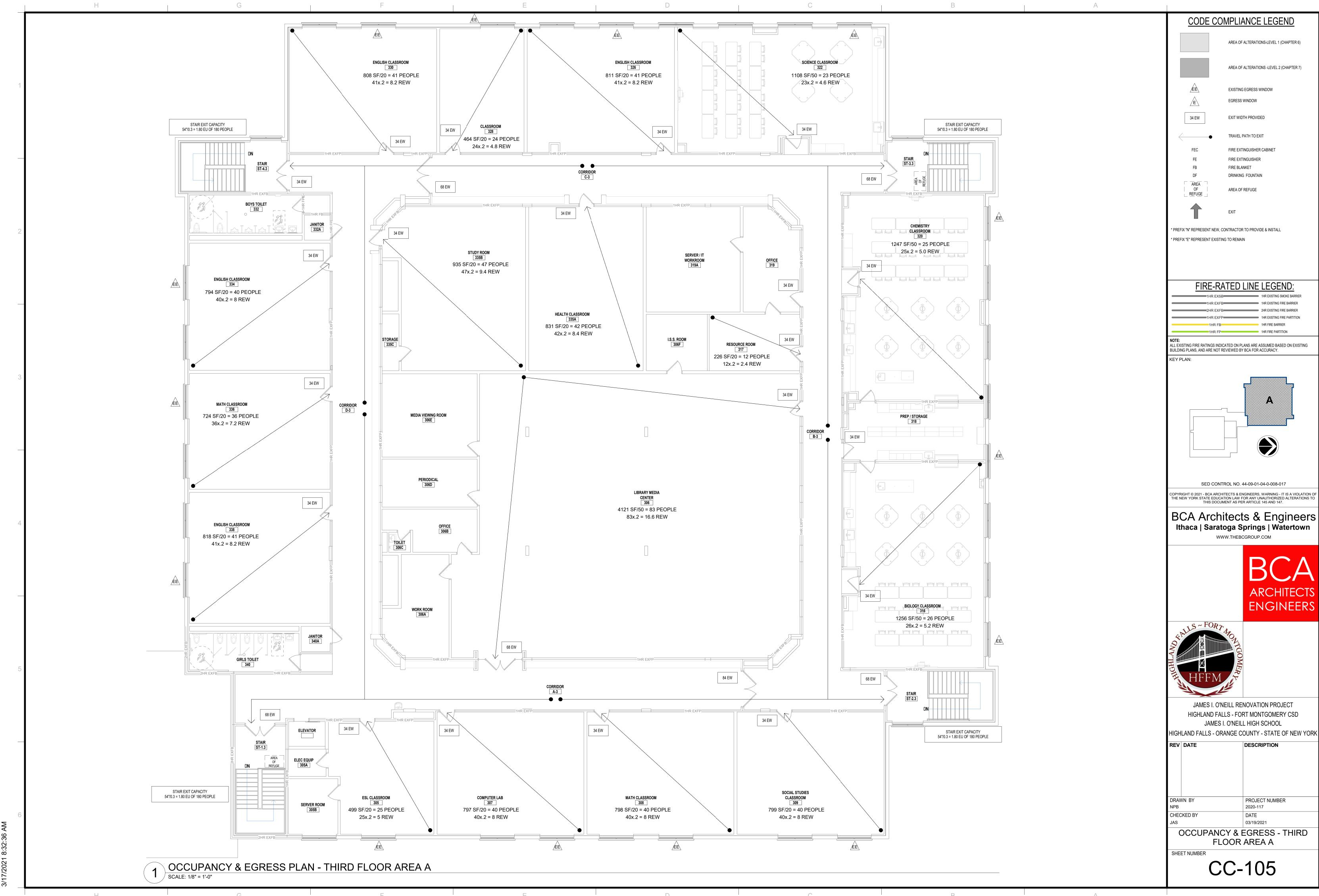


170001 8.01.30 AM









PRE-ABATEMENT WORK NOTES:

- 1. THESE DRAWINGS HAVE BEEN PREPARED BY UTILIZING THE OWNERS ORIGINAL CONSTRUCTION DOCUMENTS IN ORDER TO ILLUSTRATE THE EXISTING CONDITIONS OF THE SITE AND STRUCTURES THEREIN. THE CONTRACTOR SHALL BEE RESPONSIBLE FOR ACTUAL VERIFICATION OF ALL EXISTING CONDITIONS IN THE FIELD.
- 2. THE ASBESTOS CONTAINING MATERIALS, CONFIGURATIONS AND LOCATIONS SHOWN IN THESE DRAWINGS ARE BASED ON THE ASBESTOS CONTAINING MATERIALS TESTING REPORT. REFER TO THE ASBESTOS CONTAINING MATERIALS REPORT FOR FURTHER INFORMATION.
- 3. THE CONTRACTOR SHALL DETERMINE EXACT FINAL LOCATIONS OF PERSONAL AND WASTE DECONTAMINATION ENCLOSURES, PICK UP AREA FOR REFUSE AND ASBESTOS DEBRIS, THESE LOCATIONS SHALL BE REVIEWED AND PROPERLY APPROVED BY THE DISTRICT PRIOR TO COMMENCEMENT OF WORK. THIS CONTRACTOR SHALL ESTABLISH. LABEL AND MAINTAIN PROPER EXITS AND WAYS OF DEPARTURE WITHIN EACH WORK AREA FOR NORMAL AND EMERGENCY USE BY WORKERS DURING ALL ABATEMENT.
- 4. THE CONTRACTOR, PRIOR TO BIDDING, SHALL BE RESPONSIBLE TO BECOME COMPLETELY FAMILIAR WITH ALL ASPECTS OF THE PROJECT, INCLUDING, BUT NOT LIMITED TO, ALL DEMOLITION AND CONSTRUCTION WORK AS SHOWN IN THE COMPLETE SET OF DRAWINGS AND IN THE PROJECT MANUAL/SPECIFICATIONS, IN ORDER THAT THE FULL SCOPE OF WORK WHICH MAY ENCOUNTER ASBESTOS CONTAINING MATERIALS IS UNDERSTOOD AND ACCOUNTED FOR BY THE CONTRACTOR IN HIS PROJECT WHETHER OR NOT SHOWN IN THESE DOCUMENTS.

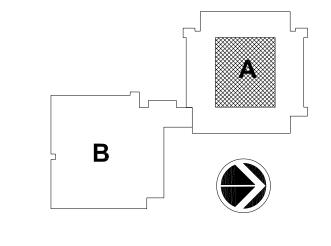
ASBESTOS REMOVAL GENERAL NOTES:

- 1. ASBESTOS ABATEMENT INDICATED ON THIS DRAWING SHALL BE PERFORMED BY A NYS DEPARTMENT OF LABOR LICENSED ASBESTOS CONTRACTOR, SHALL VERIFY ALL EXISTING CONDITIONS, DIMENSIONS AND QUANTITIES PRIOR TO
- 2. THE CONTRACTOR SHALL PERFORM ALL CONTRACT WORK IN ACCORDANCE WITH CONTRACT SPECIFICATIONS, NEW YORK STATE DEPARTMENT OF LABOR (NYSDOL) INDUSTRIAL CODE RULE 56, OSHA, NESHAPS, AHEA, NYSDEC AND ALL OTHER APPLICABLE CODES.
- 3. THE CONTRACTOR SHALL MAINTAIN THE SITE AS NEAT AS POSSIBLE AND ORDERLY DURING THE WORK. ALL LOOSE DEBRIS WHICH MAY BLOW OFF THE SITE SHALL BE COLLECTED AND DISPOSED OF PROPERLY BY THE CONTRACTOR ON A DAILY BASIS AS PART OF THE PROJECT.
- 4. THE CONTRACTOR SHALL PROVIDE BARRIERS AROUND THE WORK AREAS IN ORDER TO ENSURE SAFE PASSAGE BY ANY PERSON. THESE BARRIERS SHALL ALSO SERVE TO KEEP ALL UNAUTHORIZED PERSONS OUT THE PROJECT AREA FOR THE DURATION OF THE WORK.
- 5. VARIANCES: CONTRACTOR SHALL PAY FOR AND OBTAIN ANY NECESSARY SITE SPECIFIC VARIANCES.
- 6. THE CONTRACTOR SHALL MAINTAIN SECURITY IN THE BUILDING AND THE WORK AREAS AT ALL TIMES.
- 7. PROJECT STAGING, STORAGE, SCHEDULING AND ACCESS SHALL BE COORDINATED WITH AND APPROVED BY THE ARCHITECT AND OWNER PRIOR TO PROCEEDING WITH WORK.
- 8. SHOULD IT BE NECESSARY, CONTRACTOR SHALL COORDINATE SHUT DOWN AND LOCK OUT OF THE ELECTRICAL POWER WITH OWNER'S POWER WITH OWNER'S REPRESENTATIVE PRIOR TO THE COMMENCEMENT OF WORK.
- 9. ALL TEMPORARY POWER TO THE WORK AREA SHALL BE BROUGHT IN FROM OUTSIDE THE WORK AREA THROUGH A GROUND-FAULT CIRCUIT INTERRUPTER AT THE SOURCE.
- 10.CONTRACTOR SHALL COORDINATE HOOKUP OF WATER SERVICE FOR DECONTAMINATION PURPOSED WITH OWNERS REPRESENTATIVE. WATER FOR THE DECONTAMINATION UNITS IS AVAILABLE FROM THE OWNER.
- 11. THE OWNER OR OWNER'S REPRESENTATIVE IS RESPONSIBLE TO CONTRACT FOR NYSDOL PROJECTS MONITORING/AIR SAMPLING TECHNICIAN SERVICES AS REQUIRED.
- 12.CONTRACTOR TO PROVED A COPY OF MSD'S FOR ANY CHEMICAL AGENTS TO BE USED DURING THE ASBESTOS ABATEMENT TO THE PROJECT MONITOR AD THE OWNER'S REPRESENTATIVE.
- 13. CONTRACTOR SHALL REQUEST AND RECEIVE PROJECT MONITOR AND OWNER'S REPRESENTATIVE APPROVAL OF ALL WORK BEFORE ANY ABATEMENT IS UNDERTAKEN.
- 14.UNDER NO CIRCUMSTANCES SHALL CONTAMINATED WASTE WATER BE FILTERED THOUGH A SYSTEM WITH AT LEAST A 5.0 MICRON PARTICLE SIZE COLLECTION CAPABILITY.
- 15.DRAWINGS ATTEMPT TO INDICATE THE GENERAL SCOPE OF EXISTING CONDITIONS AND ITEMS EFFECTED BY THE ABATEMENT WORK. CONTRACTOR SHALL EXAMINE THE WORK AREA PRIOR TO BID AND SHALL INCLUDE FIELD VARIATIONS FROM THOSE SHOWN WITH IN THE GENERAL INTENT OF THE
- 16.THE CONTRACTOR SHALL REMOVE AND DISPOSE OF ALL ASBESTOS CONTAINING MATERIALS CONTAINED WITHIN THE PROJECT AND ASSOCIATED WITH ALL PROJECT WORK, IN COMPLIANCE WITH ALL APPLICABLE LAWS, RULES, REGULATIONS AND ALL REQUIREMENTS OF ALL AUTHORITIES HAVING JURISDICTION.
- 17.THE CONTRACTOR SHALL REMOVE AND DISPOSE OF ALL ASBESTOS CONTAINING MATERIALS CONTAINED WITHIN THE PROJECT AND ASSOCIATED WITH ALL PROJECT WORK, IN THE MOST EFFICIENT AND COST EFFECTIVE METHOD POSSIBLE, WHICH ALSO COMPLIES WITH THE REQUIREMENTS LISTED

POST-ABATEMENT WORK NOTES:

- PROVIDE ALL APPLICABLE CODE RULE 56 PROCEDURES, CLEAN UP, AND ADDITIONAL TESTING AS REQUIRED.
- 2. PRIOR TO ABATEMENT, ALL CONTRACTORS WILL SURVEY EXISTING CONDITIONS IN THE ABATEMENT AND GENERAL WORK AREAS. ITEMS/MATERIALS/ETC. DAMAGED, OR NON-FUNCTIONAL SHALL BE LISTED, NOTED, PHOTOGRAPHED AND REVIEWED WITH THE PROJECT INSPECTOR. ALL OTHER ITEMS/MATERIALS SHALL BE REVIEWED WITH THE PROJECT INSPECTOR. ALL OTHER ITEMS/MATERIALS SHALL BE ASSUMED TO BE IN GOD CONDITION AND GOOD WORKING ORDER. IT SHALL BE THE RESPONSIBILITY OF THE ABETMENT CONTRACTOR TO MAINTAIN ALL MATERIALS, ITEMS, EQUIPMENT, SYSTEMS, ETC. IN ITS ORIGINAL CONDITION AND RETURN TO OWNER/GC, ETC. IN SAME CONDITION AT THE END OF THIS CONTRACT.
- REMOVE ALL TEMPORARY ENCLOSURES, BARRIERS, ETC. REINSTALL ITEMS/WORK PREVIOUSLY REMOVE, ALL TAPE AND ADHESIVE RESIDUALS TO BE REMOVED. TEST AND REPAIR.
- THE CONTRACTOR SHALL TAKE ALL NECESSARY PRECAUTIONS TO INSURE AGAINST DAMAGE TO THE EXISTING WORK TO REMAIN IN PLACE. ANY DAMAGE TO SUCH WORK SHALL BE REPAIRED OR REPLACED TO THE SATISFACTION OF THE ARCHITECT AND OWNER AT NO ADDITIONAL COST TO THE CONTRACT.
- 5. AT COMPLETION OF THE ABATEMENT WORK, A CONDITION SURVEY SHALL BE DON BY ALL CONTRACTORS AND PROJECT INSPECTOR (SEE NOTE #2). ANY VARIATION (I.E. DAMAGE BY THE CONTRACTOR), AND OTHERWISE NOT INCLUDED AS PART OF THE RECONSTRUCTION WORK, SHALL BE REPAIRED/RESTORED BY THE ABATEMENT CONTRACTOR.
- 6. THE CONTRACTOR SHALL, UPON COMPLETION OF THE REMOVAL, PROVIDE WRITTEN DOCUMENTATION (INCLUDING ALL APPROPRIATE THIRD PARTY TESTING RESULTS) THAT THE PROJECT WORK AREAS ARE COMPLETELY FREE OF ALL ASBESTOS CONTAINING MATERIALS.
- 7. THE CONTRACTOR SHALL PROVIDE RECORDS OF ALL ASBESTOS CONTAINING MATERIALS REMOVED FROM THE SITE, INCLUDING THE COMPOSITION AND VOLUMES OF DISPOSED MATERIALS AND THE FINAL DISPOSAL SITE(S).

KEY PLAN:



SED CONTROL NO. 44-09-01-04-0-008-017

COPYRIGHT © 2021 - BCA ARCHITECTS & ENGINEERS, WARNING - IT IS A VIOLATION OF THE NEW YORK STATE EDUCATION LAW FOR ANY UNAUTHORIZED ALTERATIONS TO THIS DOCUMENT AS PER ARTICLE 145 AND 147.

BCA Architects & Engineers Ithaca | Saratoga Springs | Watertown WWW.THEBCGROUP.COM





JAMES L O'NEILL RENOVATION PROJECT HIGHLAND FALLS - FORT MONTGOMERY CSD JAMES L O'NEILL HIGH SCHOOL

DESCRIPTION

HIGHLAND FALLS - ORANGE COUNTY - STATE OF NEW YORK

DRAWN BY PROJECT NUMBER 2020-117 CHECKED BY DATE

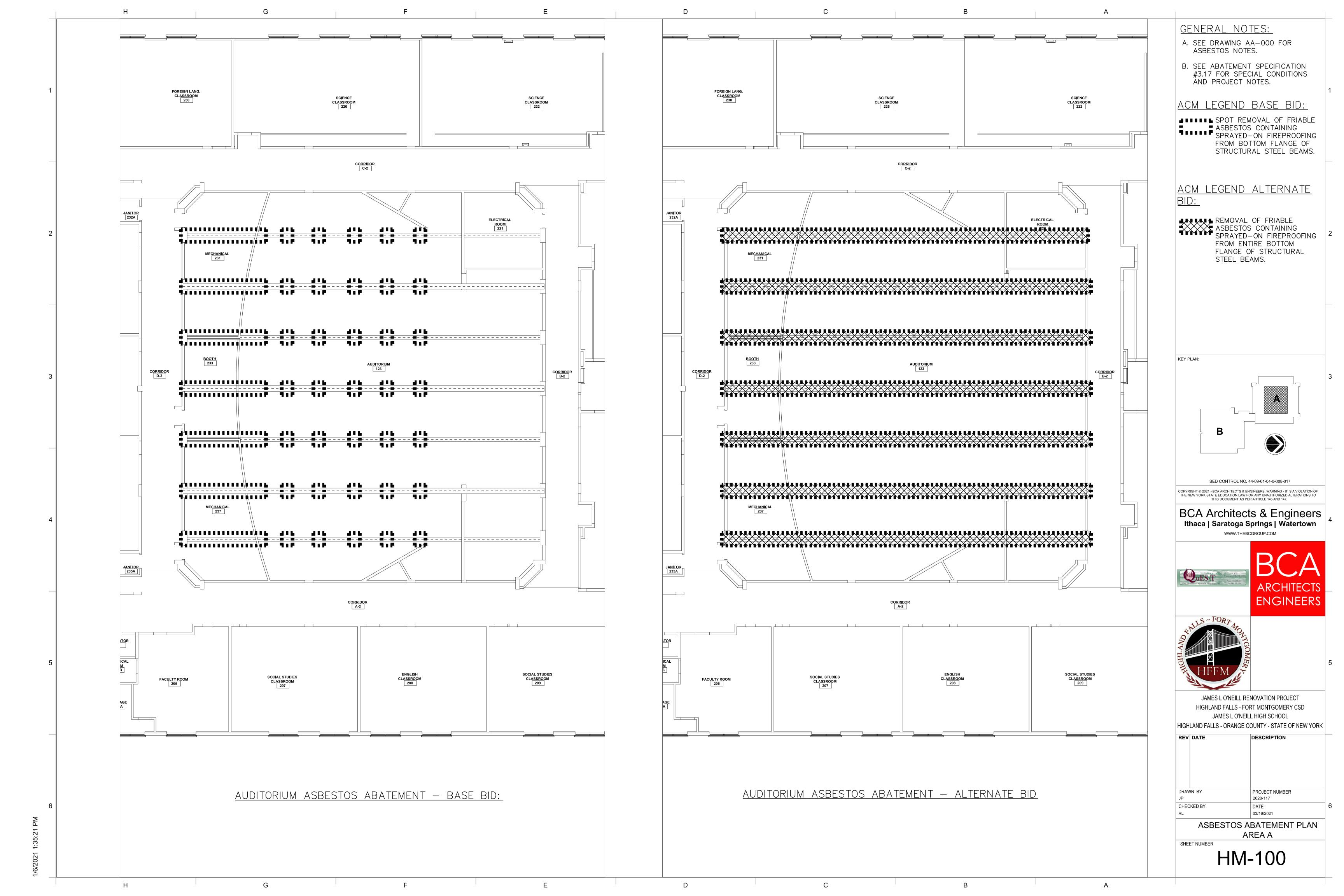
03/19/2021 ASBESTOS ABATEMENT NOTES

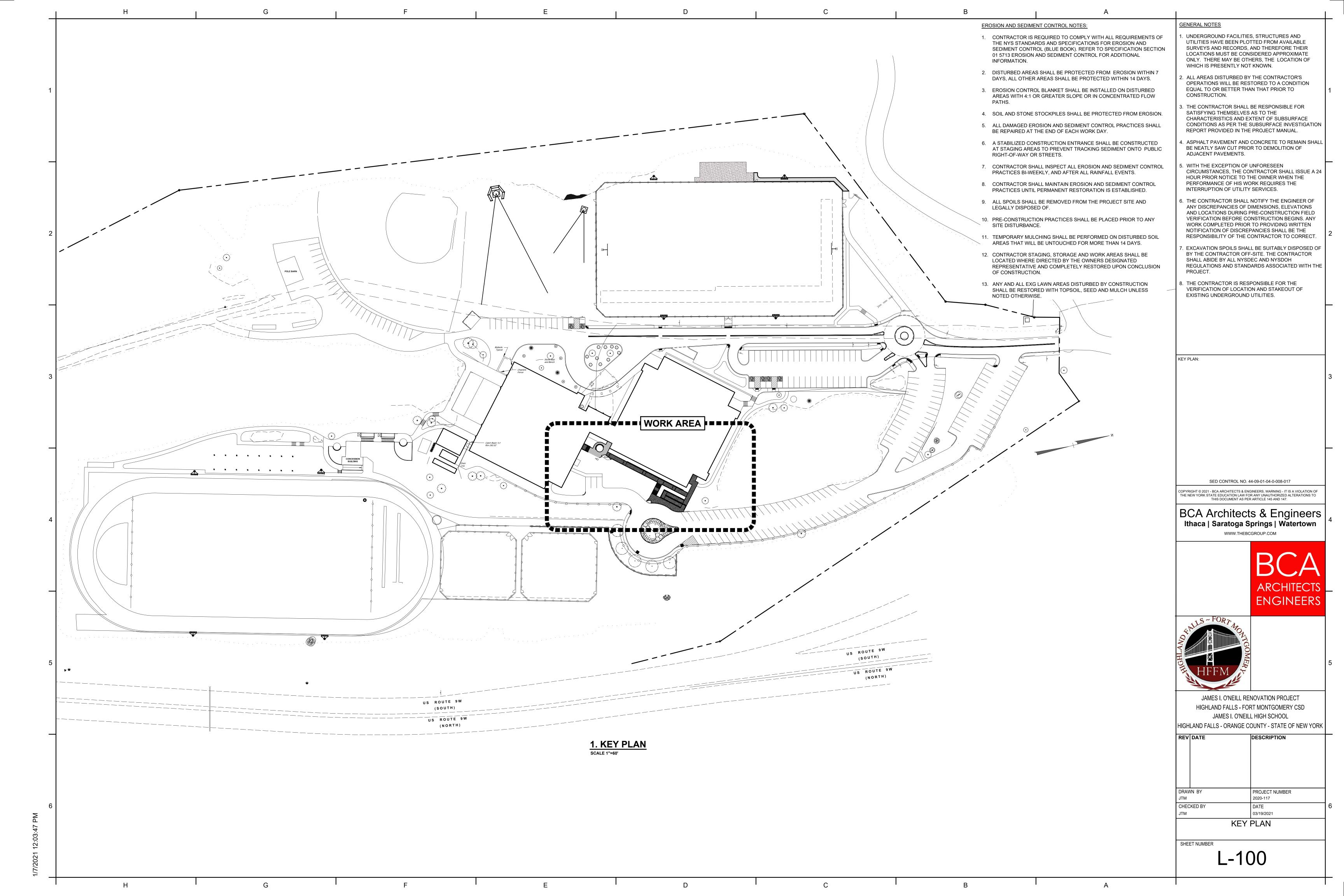
AREA A

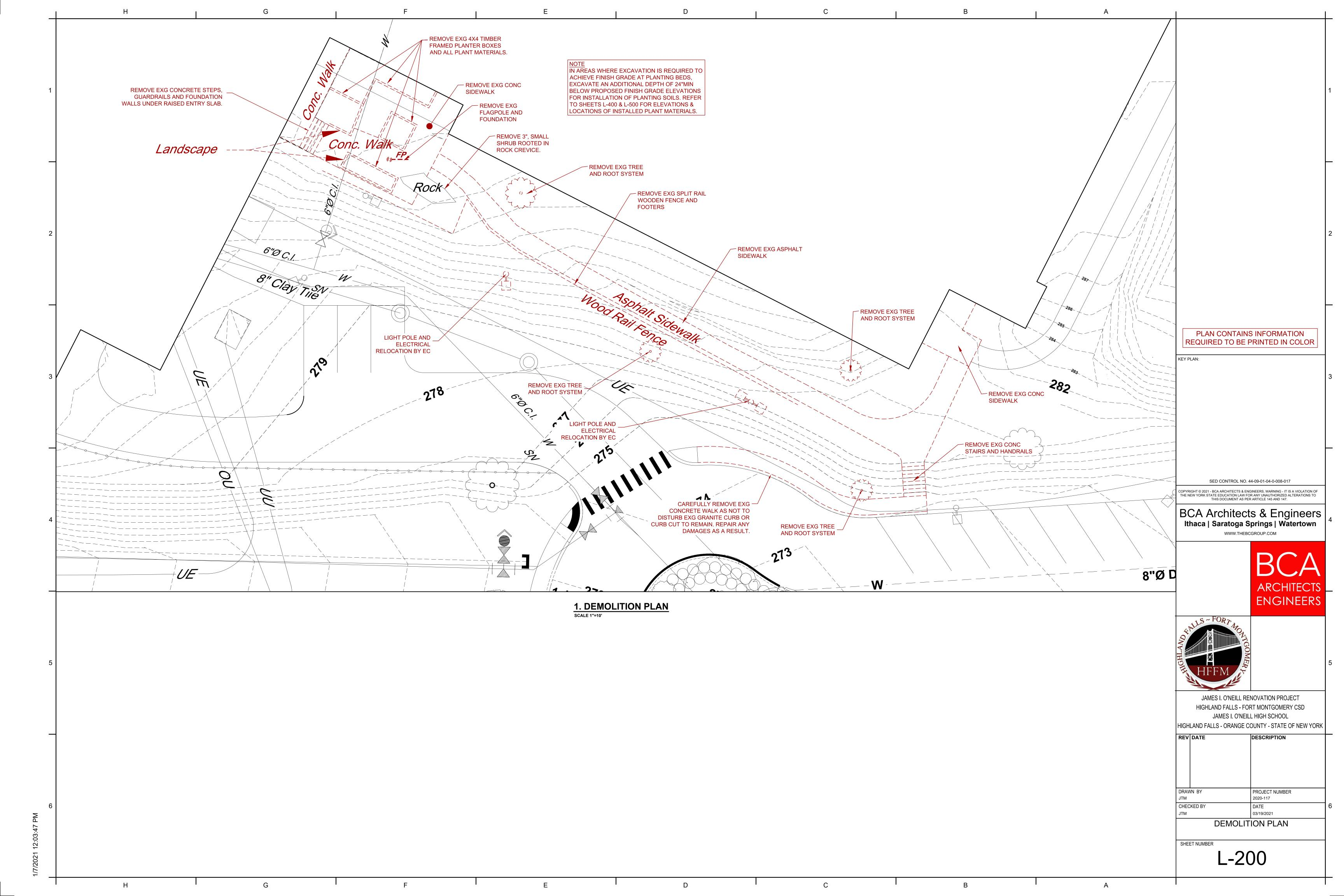
SHEET NUMBER

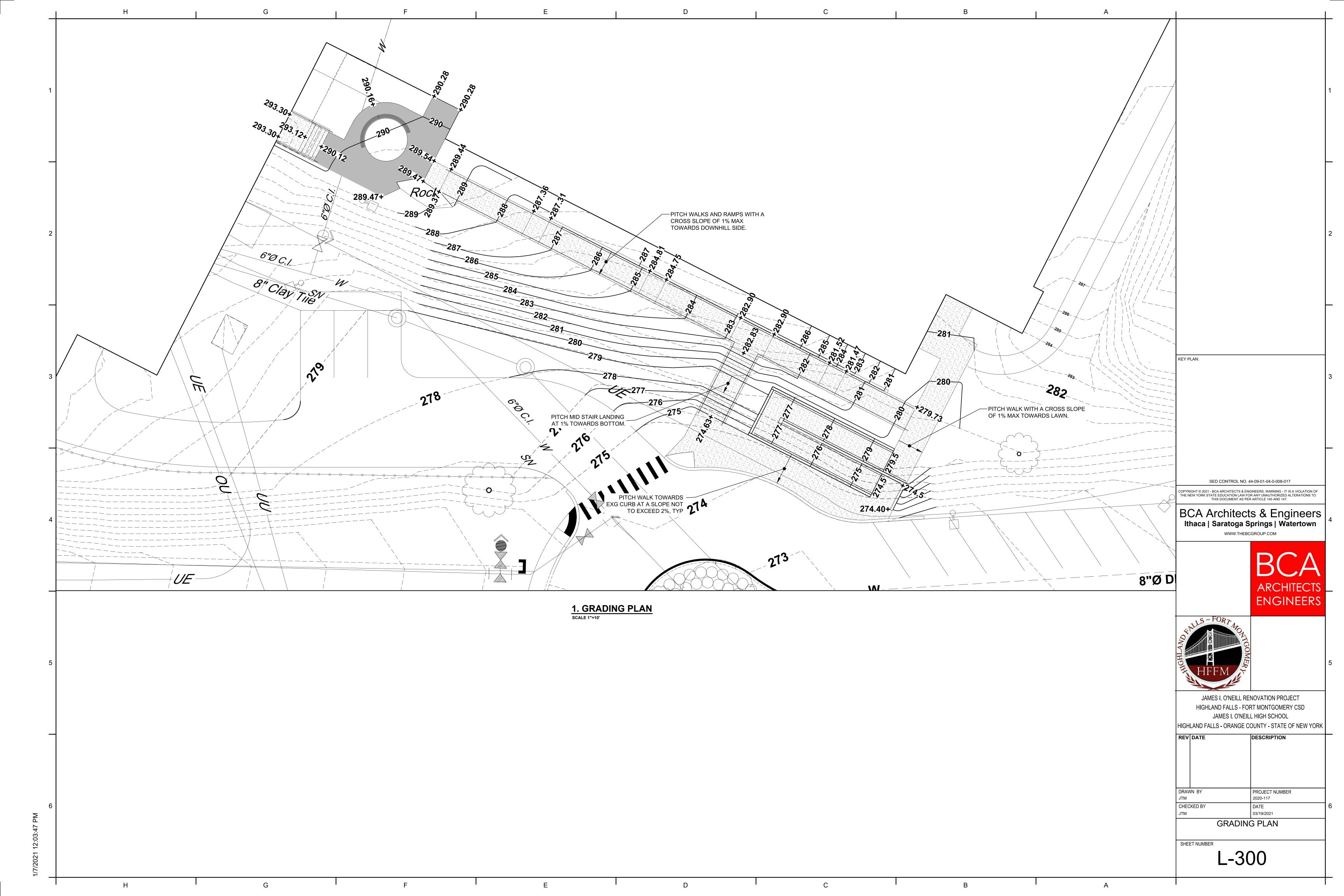
REV DATE

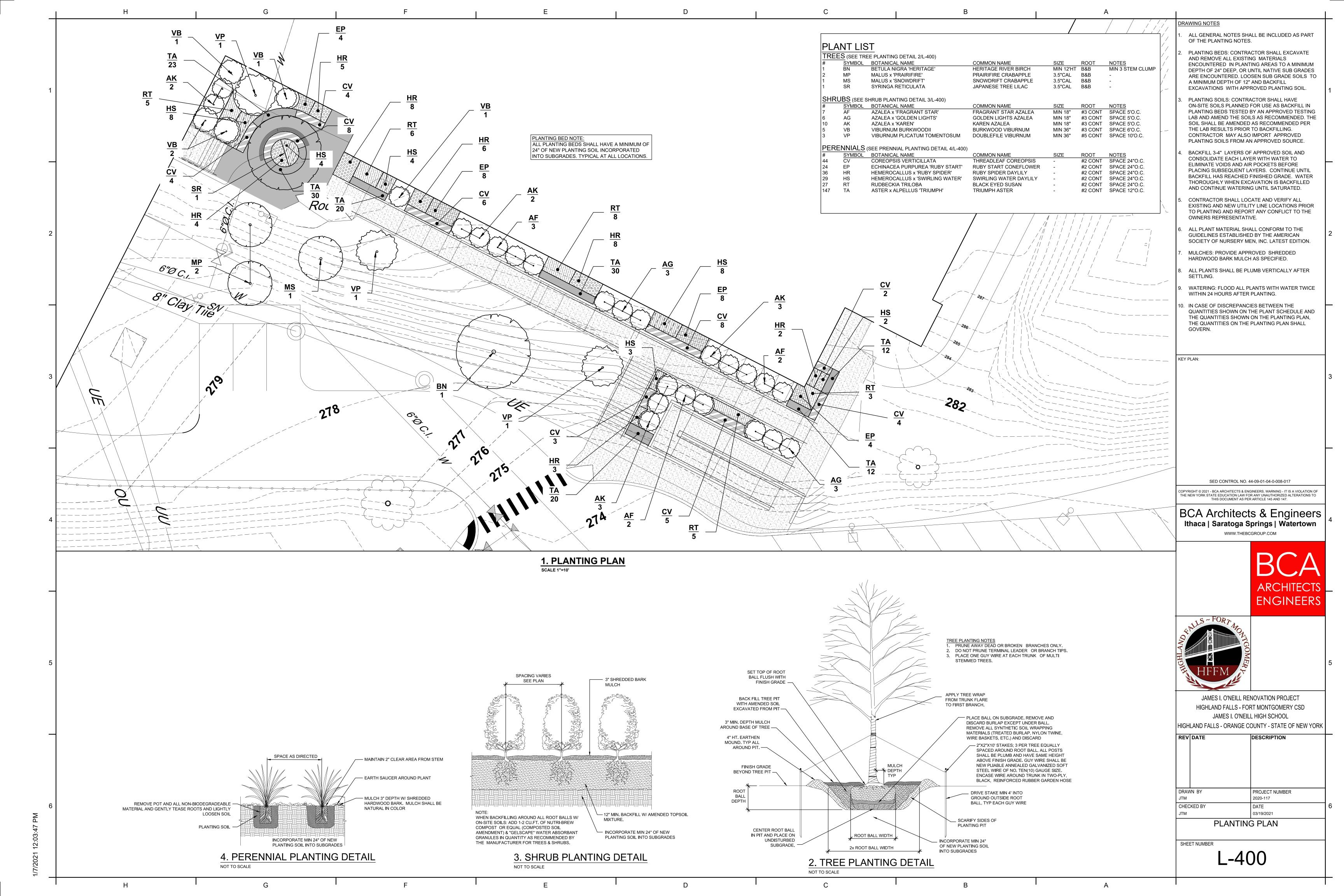
HM-000

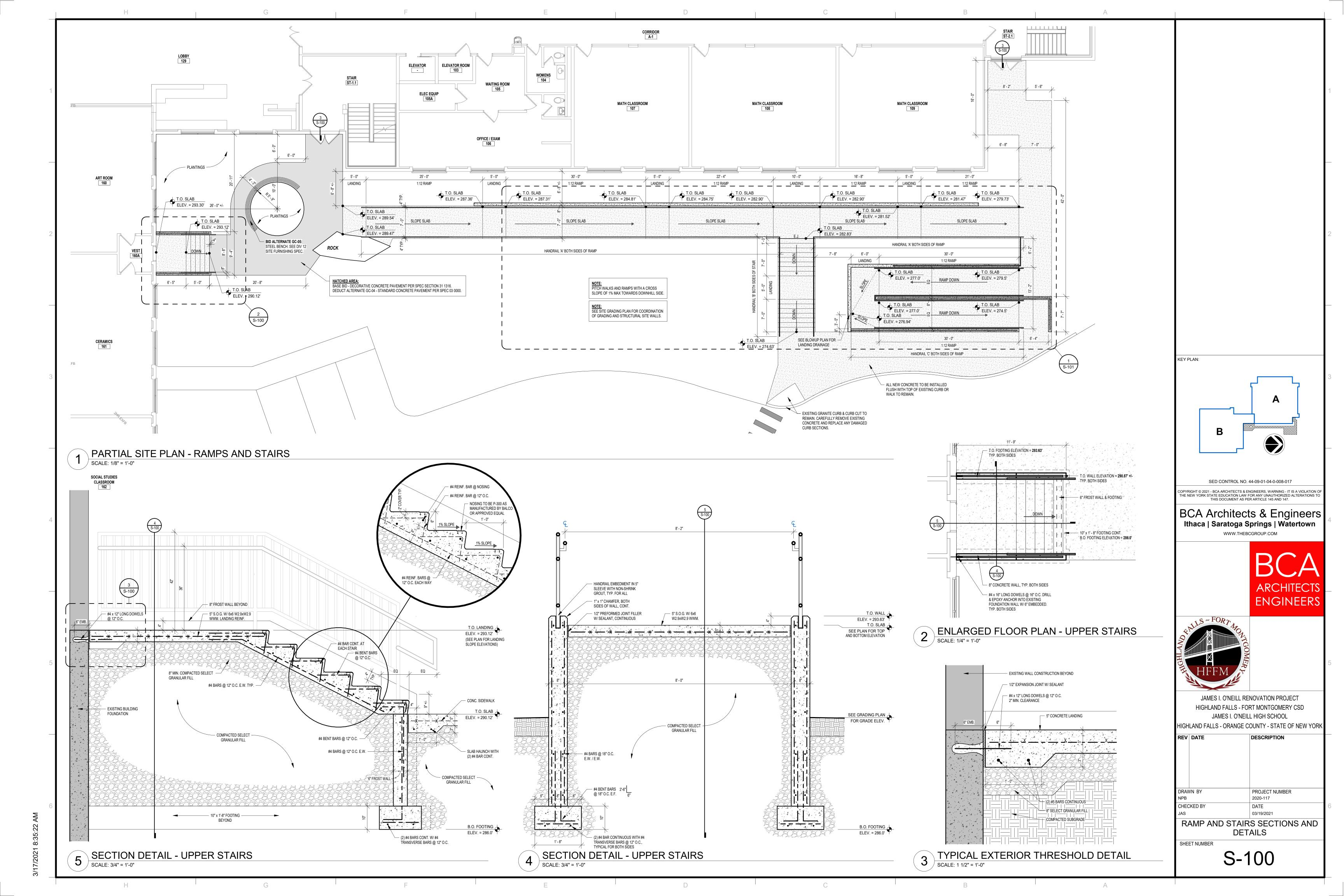


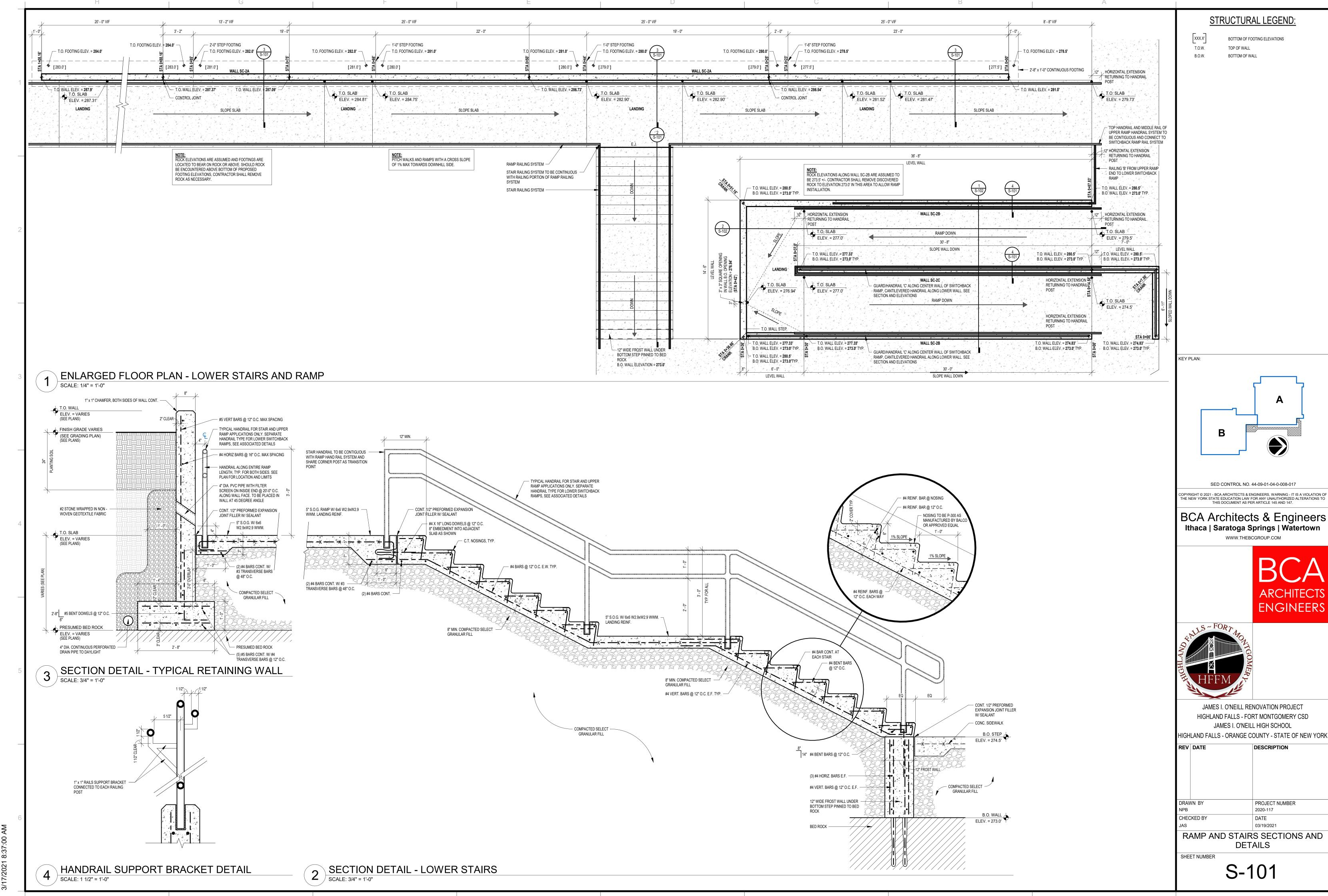


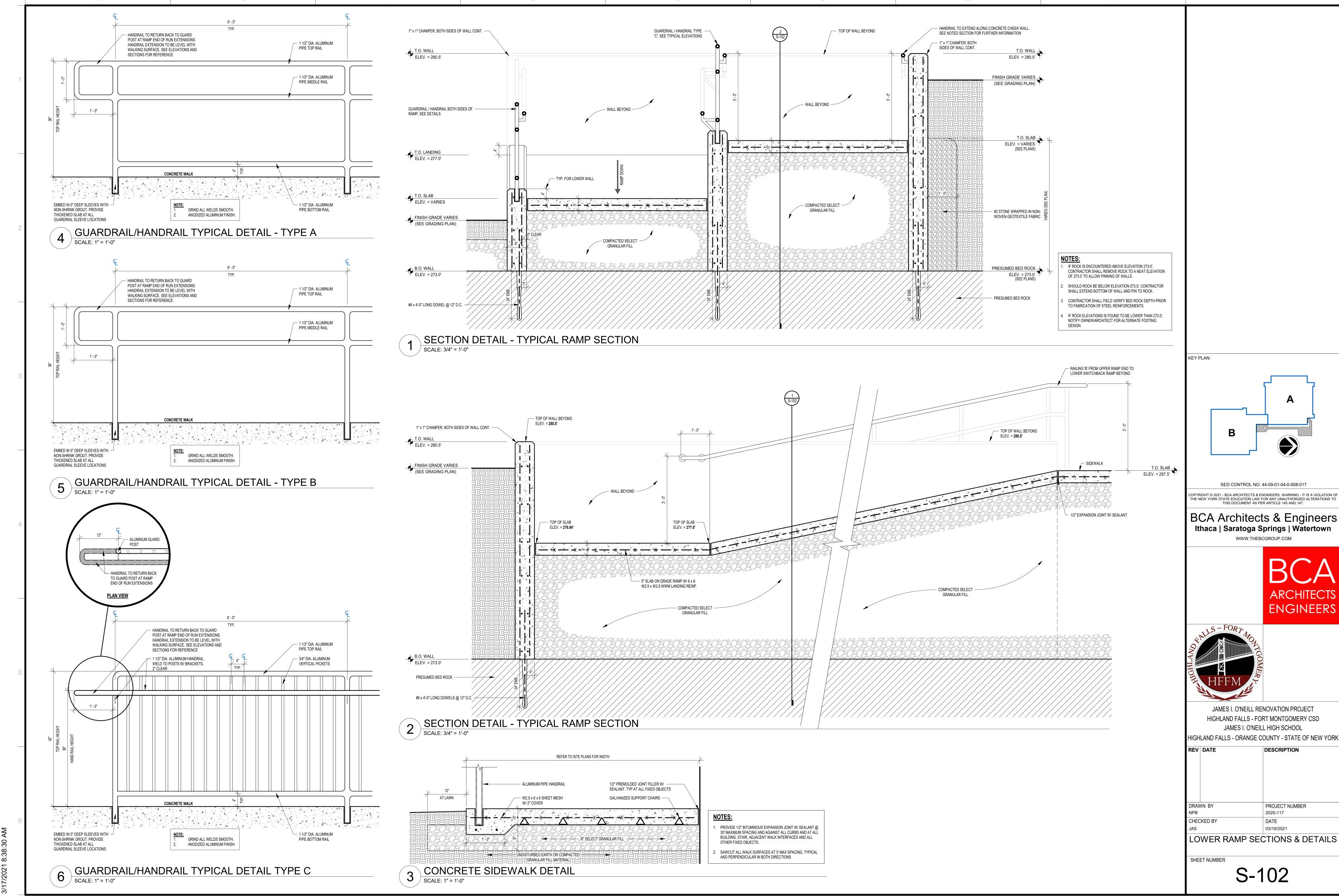


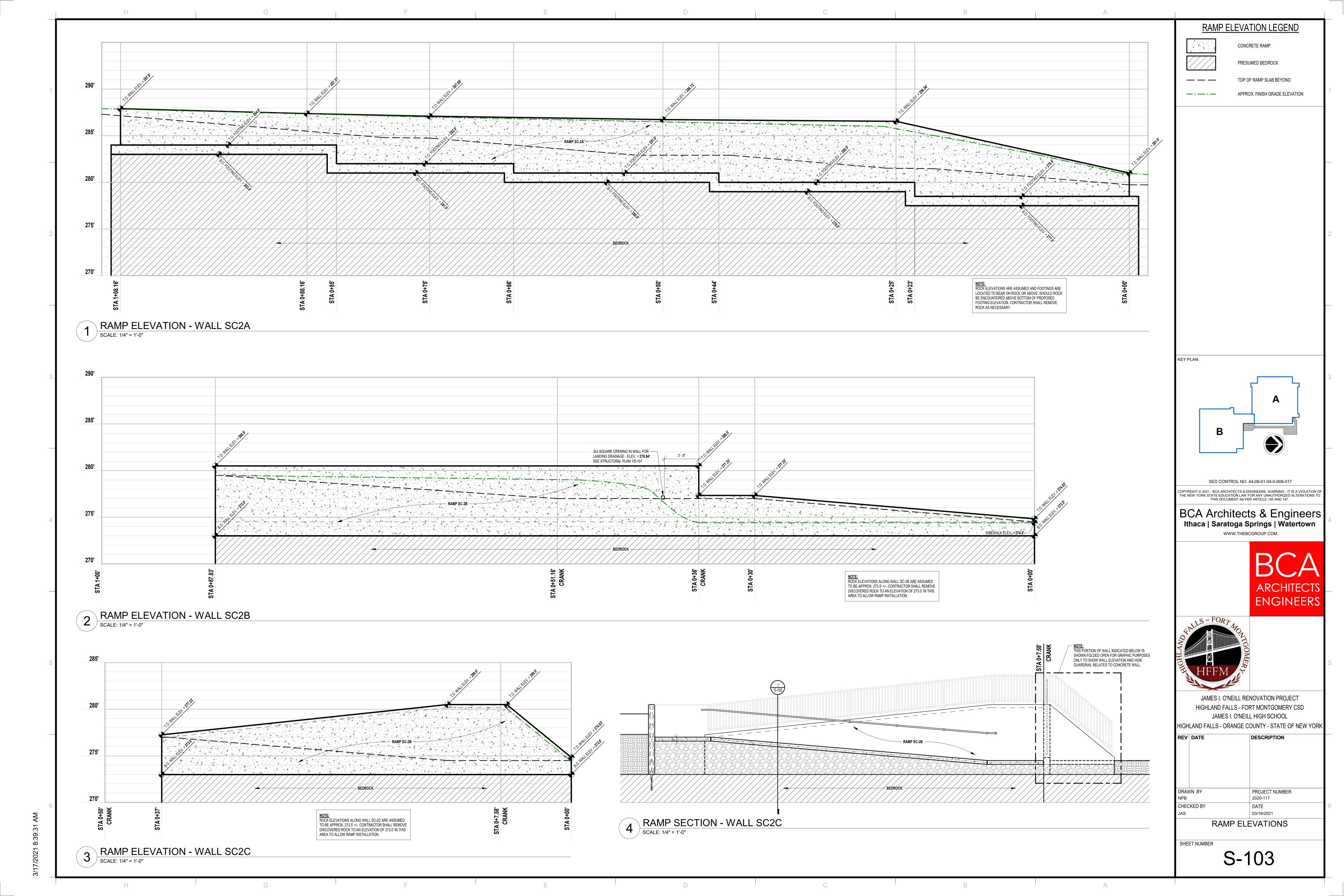


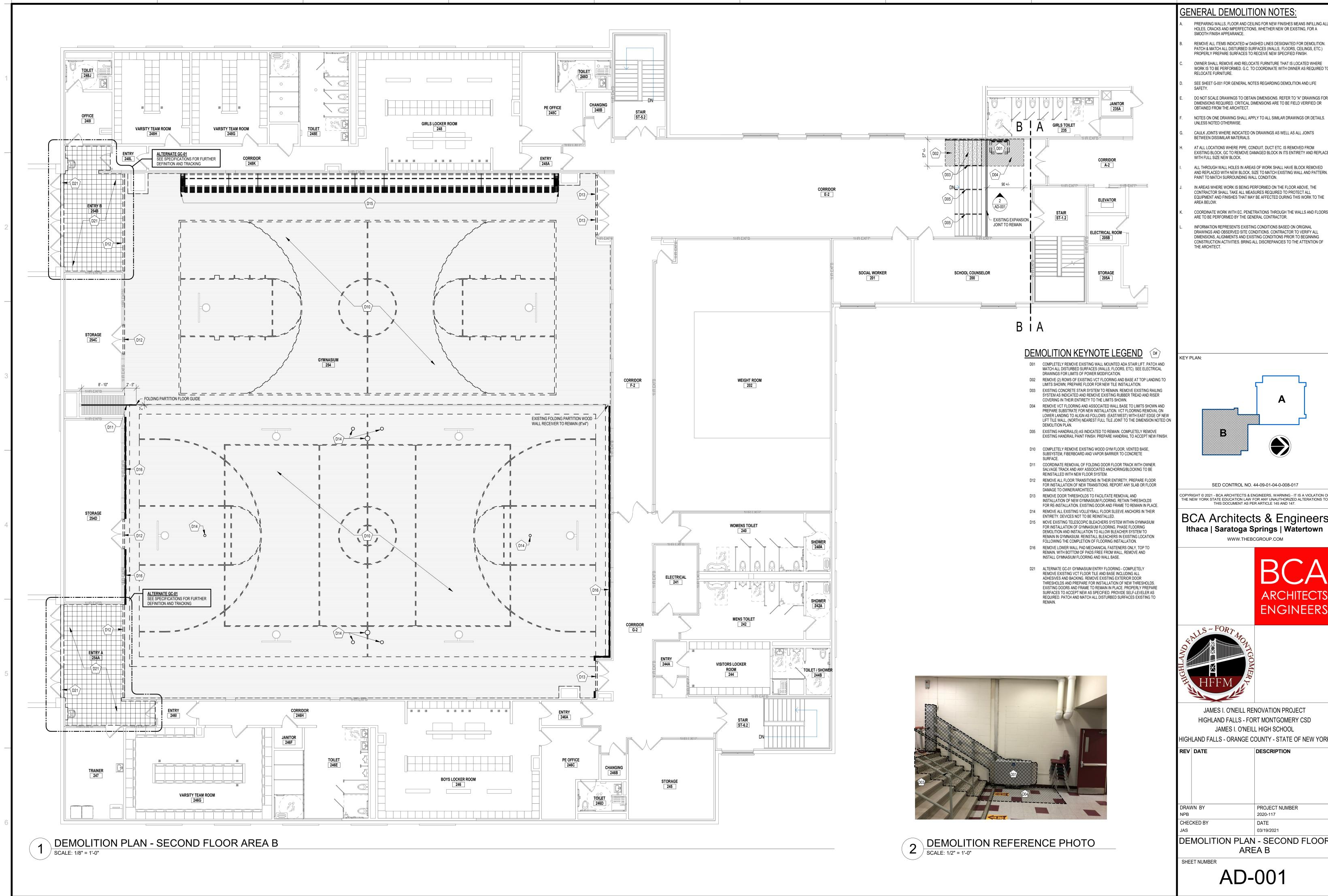












PREPARING WALLS, FLOOR AND CEILING FOR NEW FINISHES MEANS INFILLING AL HOLES, CRACKS AND IMPERFECTIONS, WHETHER NEW OR EXISTING, FOR A

REMOVE ALL ITEMS INDICATED w/ DASHED LINES DESIGNATED FOR DEMOLITION.

AT ALL LOCATIONS WHERE PIPE, CONDUIT, DUCT ETC. IS REMOVED FROM EXISTING BLOCK, GC TO REMOVE DAMAGED BLOCK IN ITS ENTIRETY AND REPLACE

IN AREAS WHERE WORK IS BEING PERFORMED ON THE FLOOR ABOVE, THE EQUIPMENT AND FINISHES THAT MAY BE AFFECTED DURING THIS WORK TO THE

DRAWINGS AND OBSERVED SITE CONDITIONS. CONTRACTOR TO VERIFY ALL DIMENSIONS, ALIGNMENTS AND EXISTING CONDITIONS PRIOR TO BEGINNING CONSTRUCTION ACTIVITIES. BRING ALL DISCREPANCIES TO THE ATTENTION OF

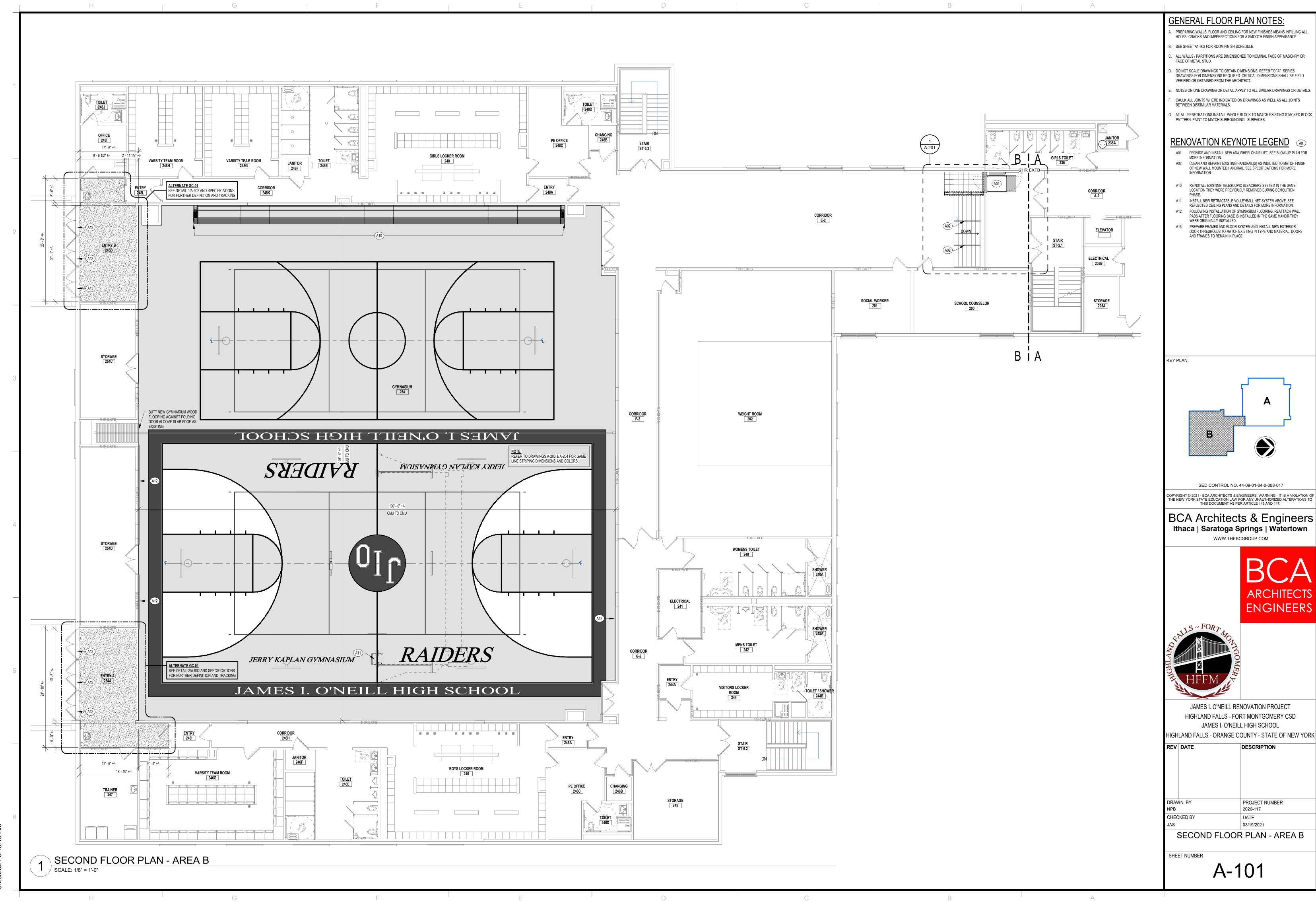
BCA Architects & Engineers
Ithaca | Saratoga Springs | Watertown

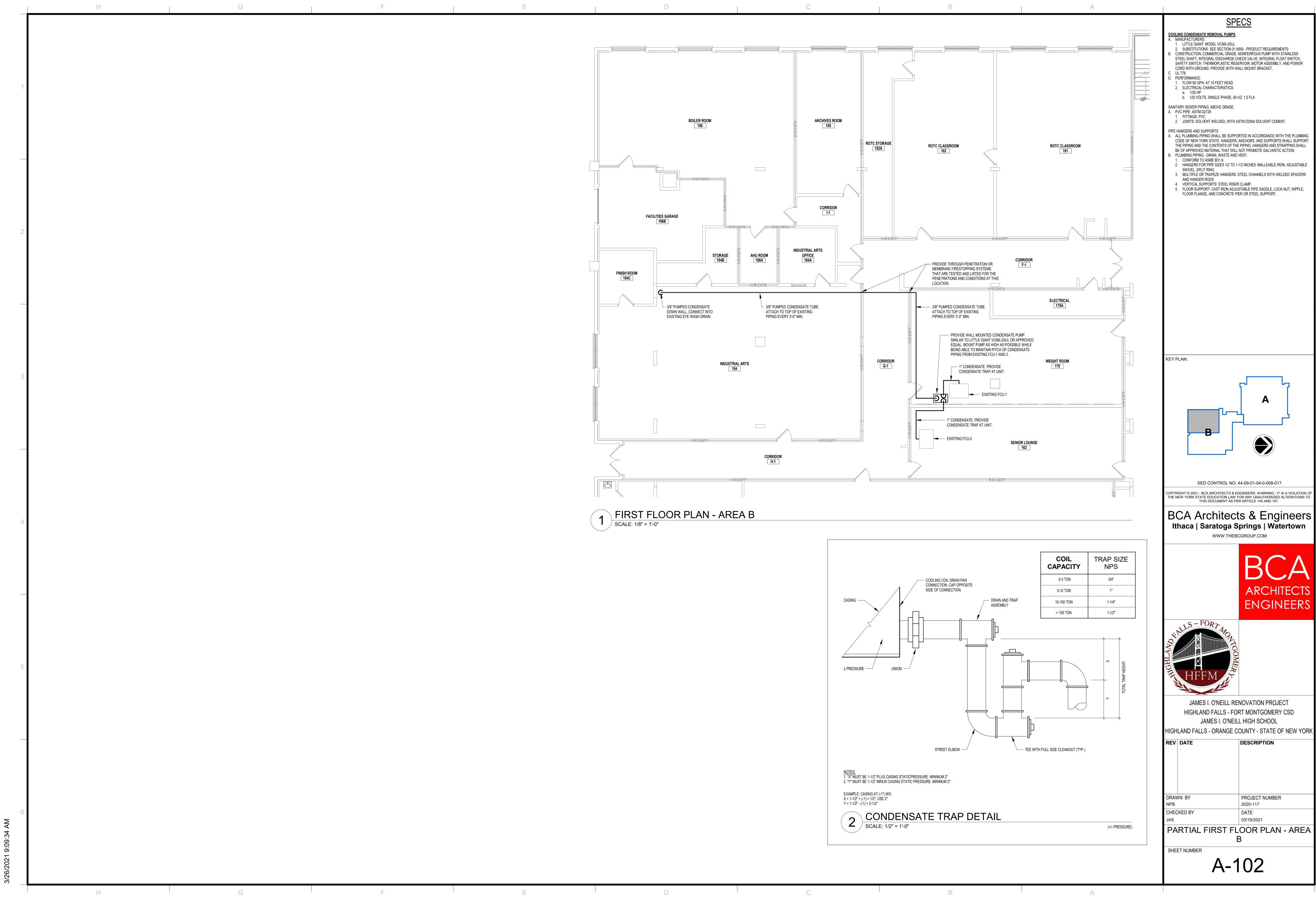


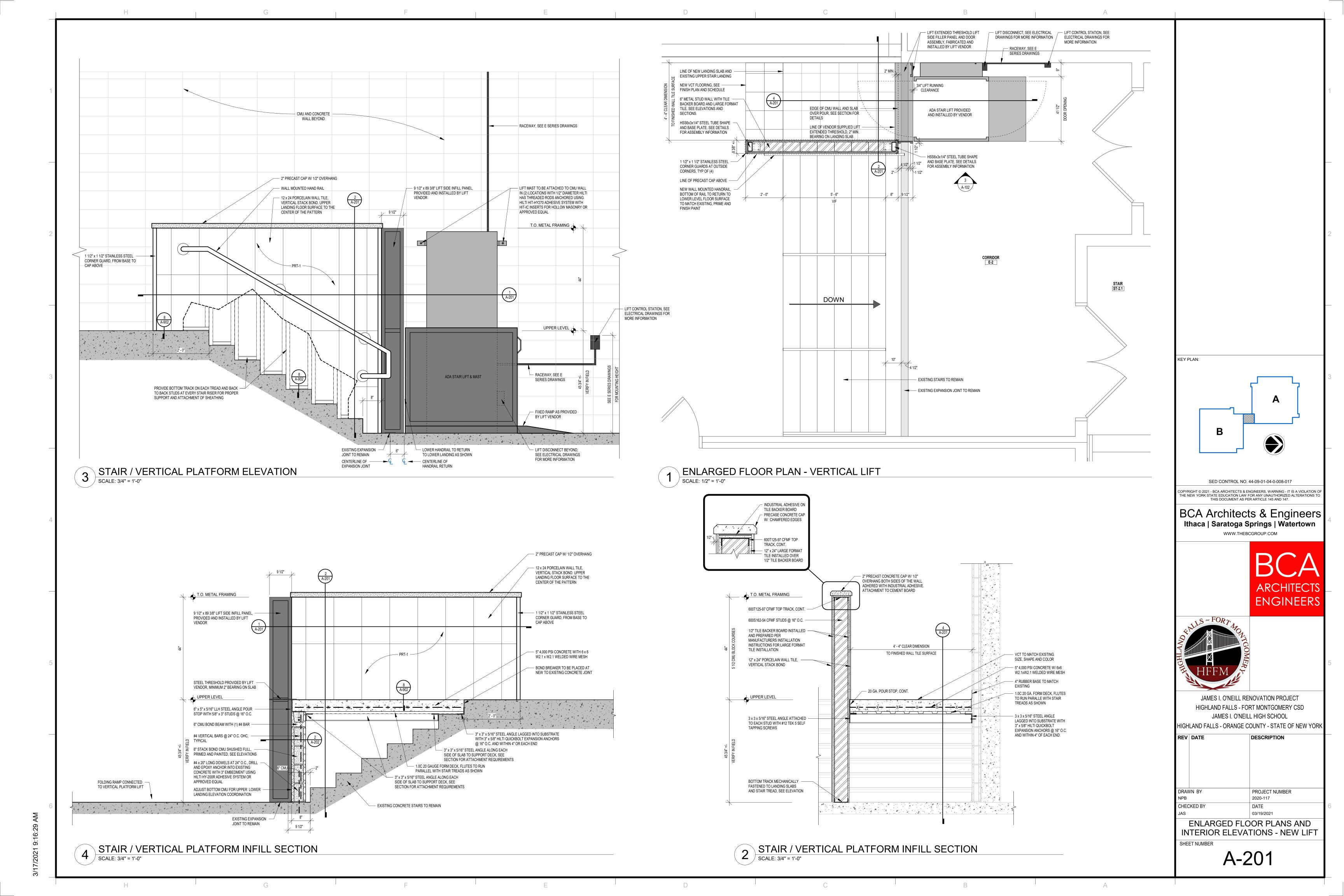
HIGHLAND FALLS - ORANGE COUNTY - STATE OF NEW YORK

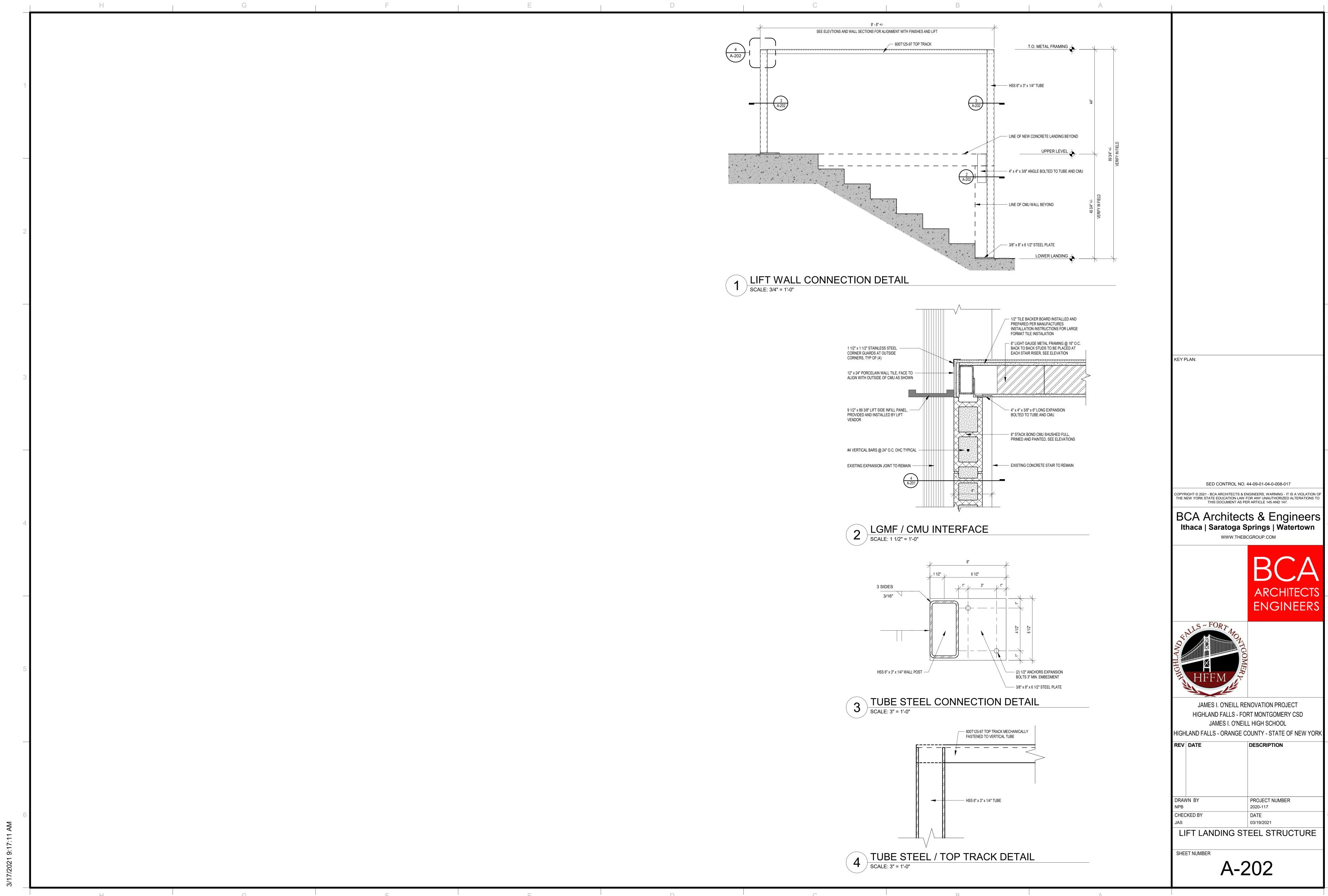
DRAWN BY NPB		PROJECT NUMBER 2020-117
OUEOVED DV		DATE

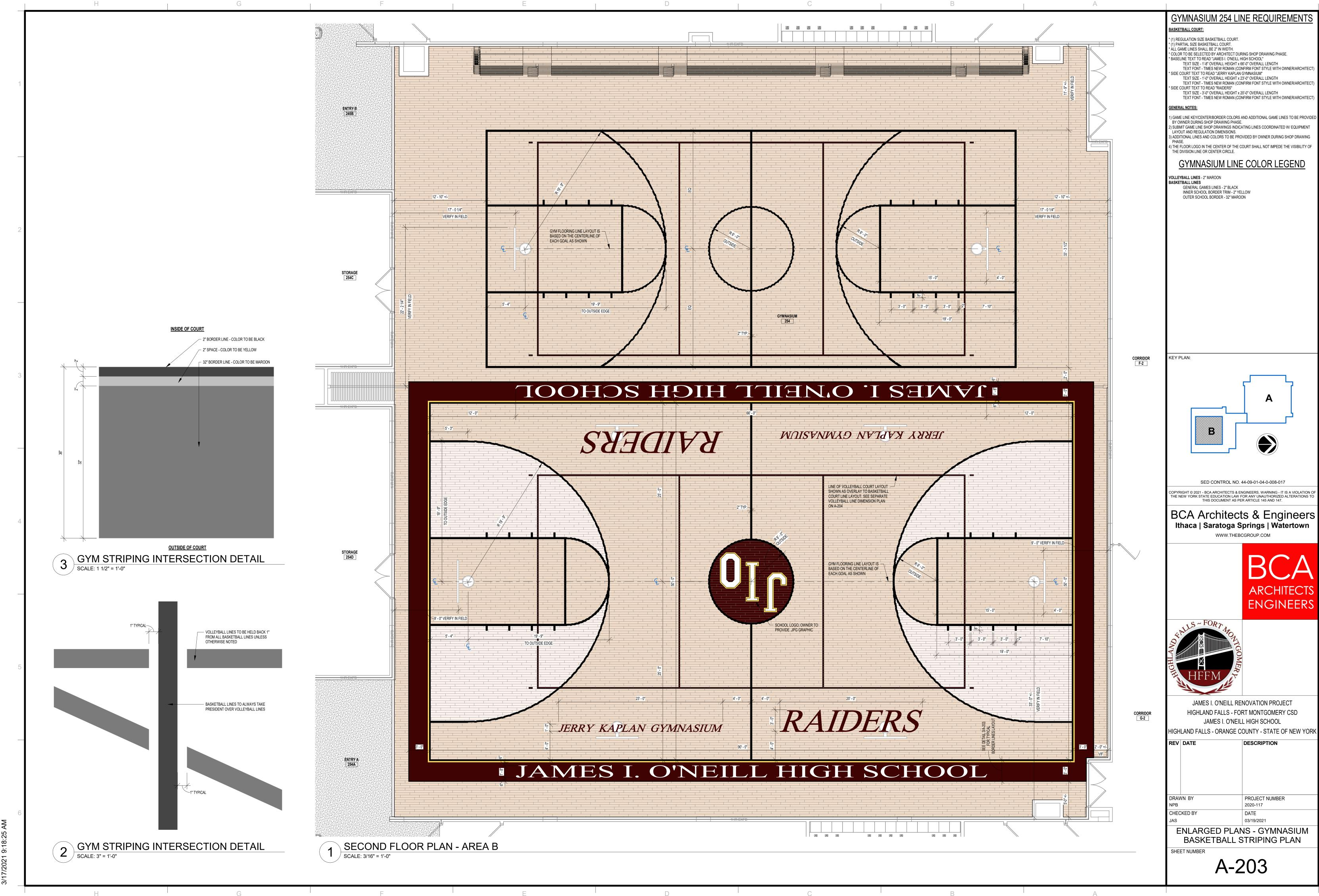
DEMOLITION PLAN - SECOND FLOOF

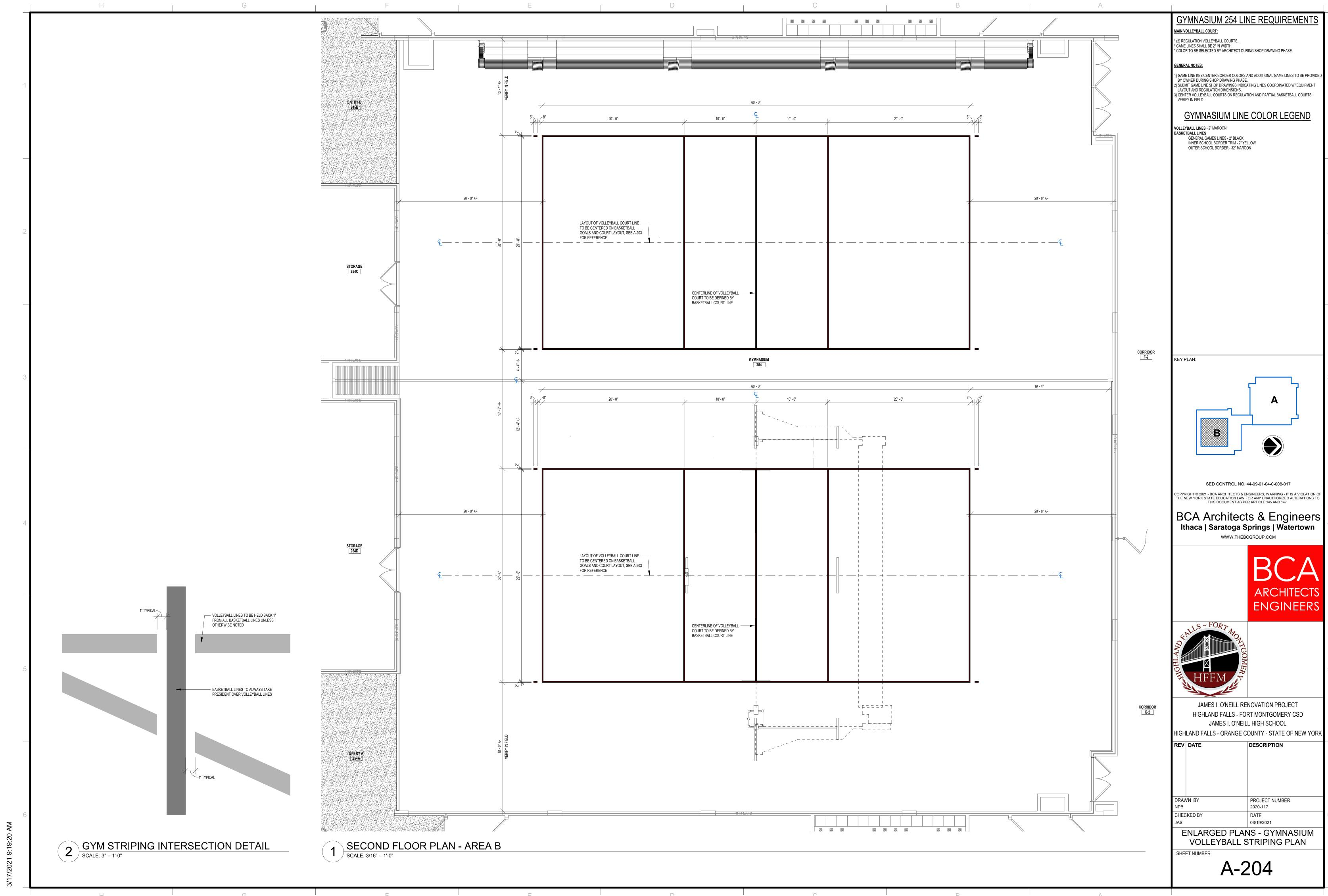


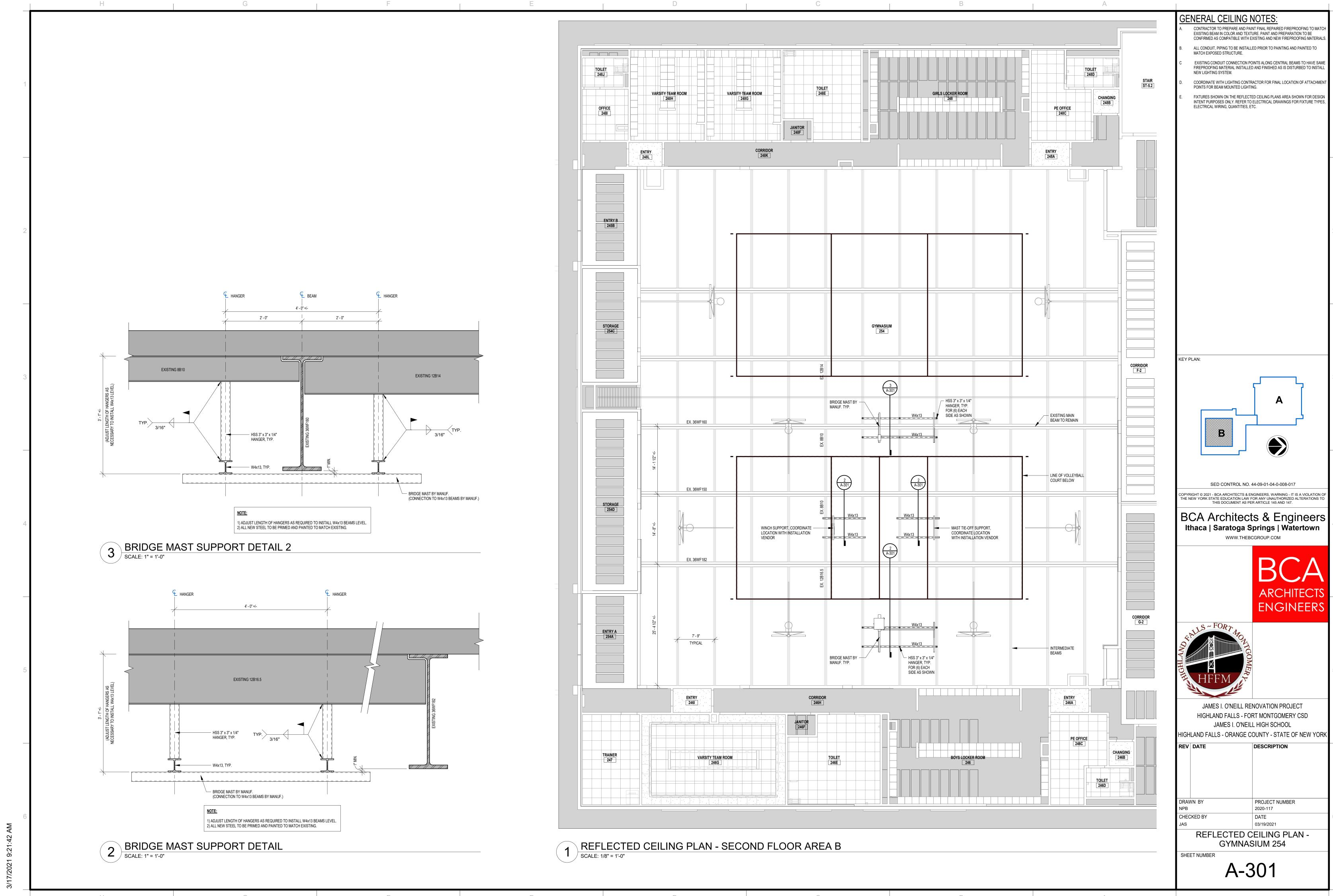


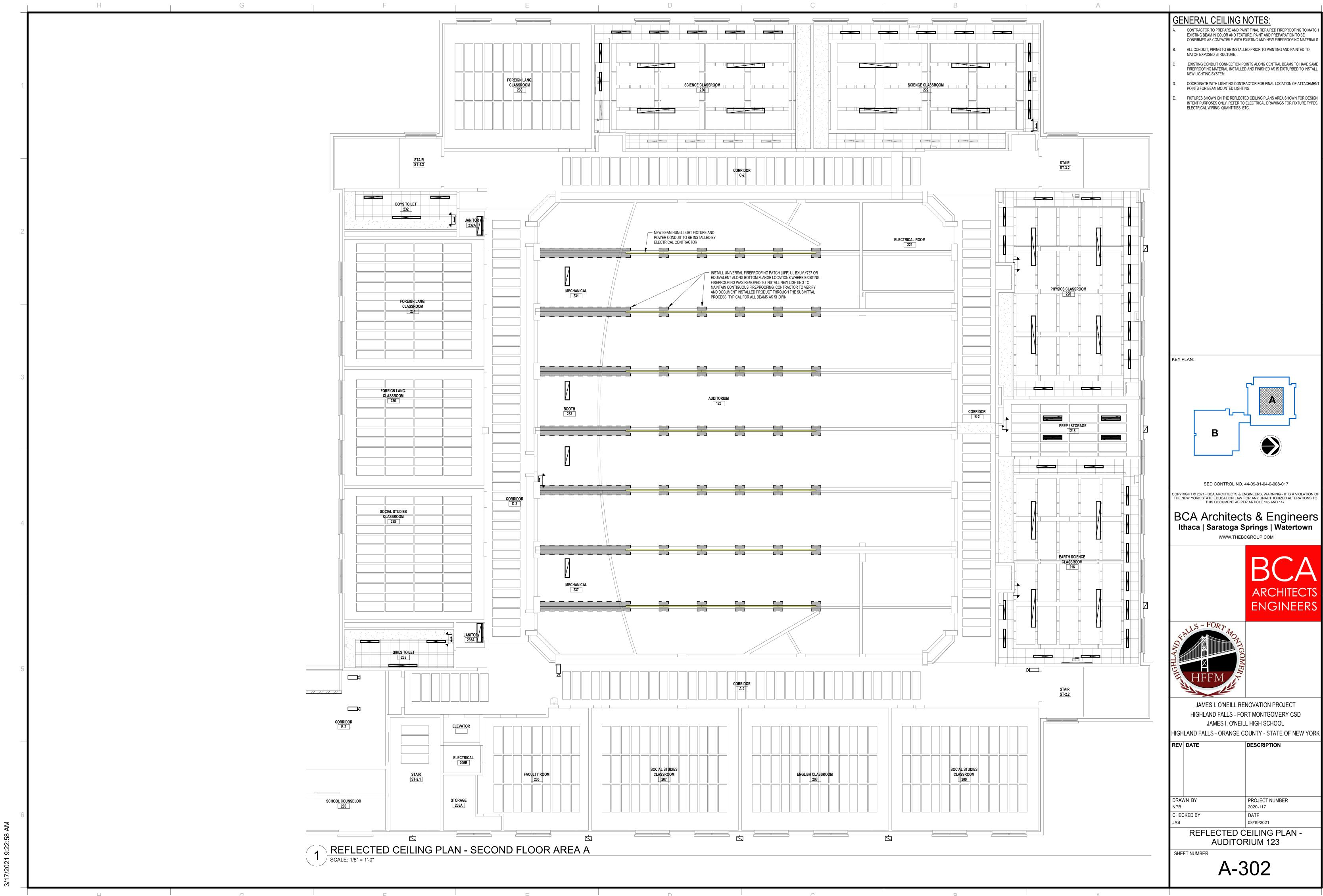


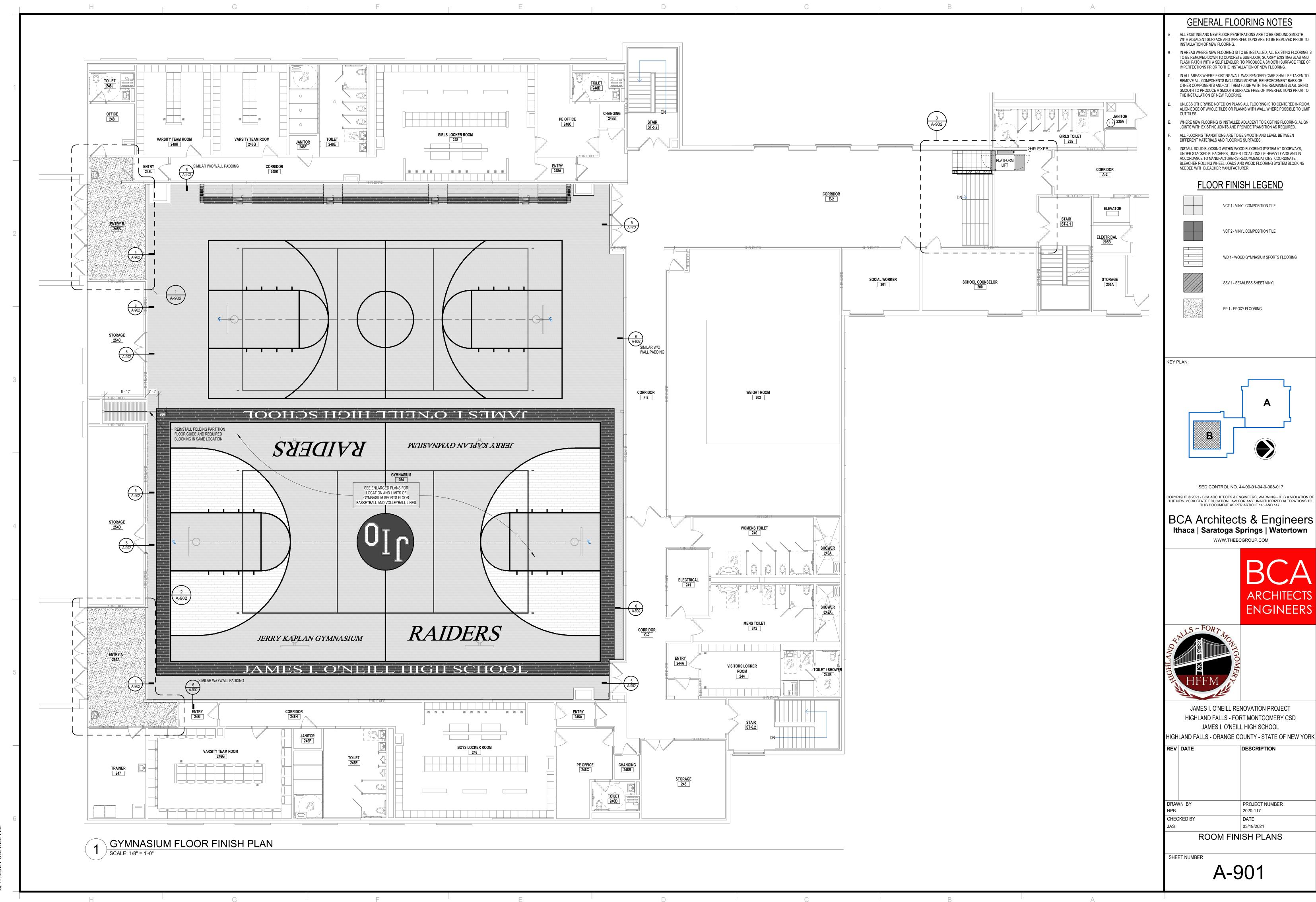


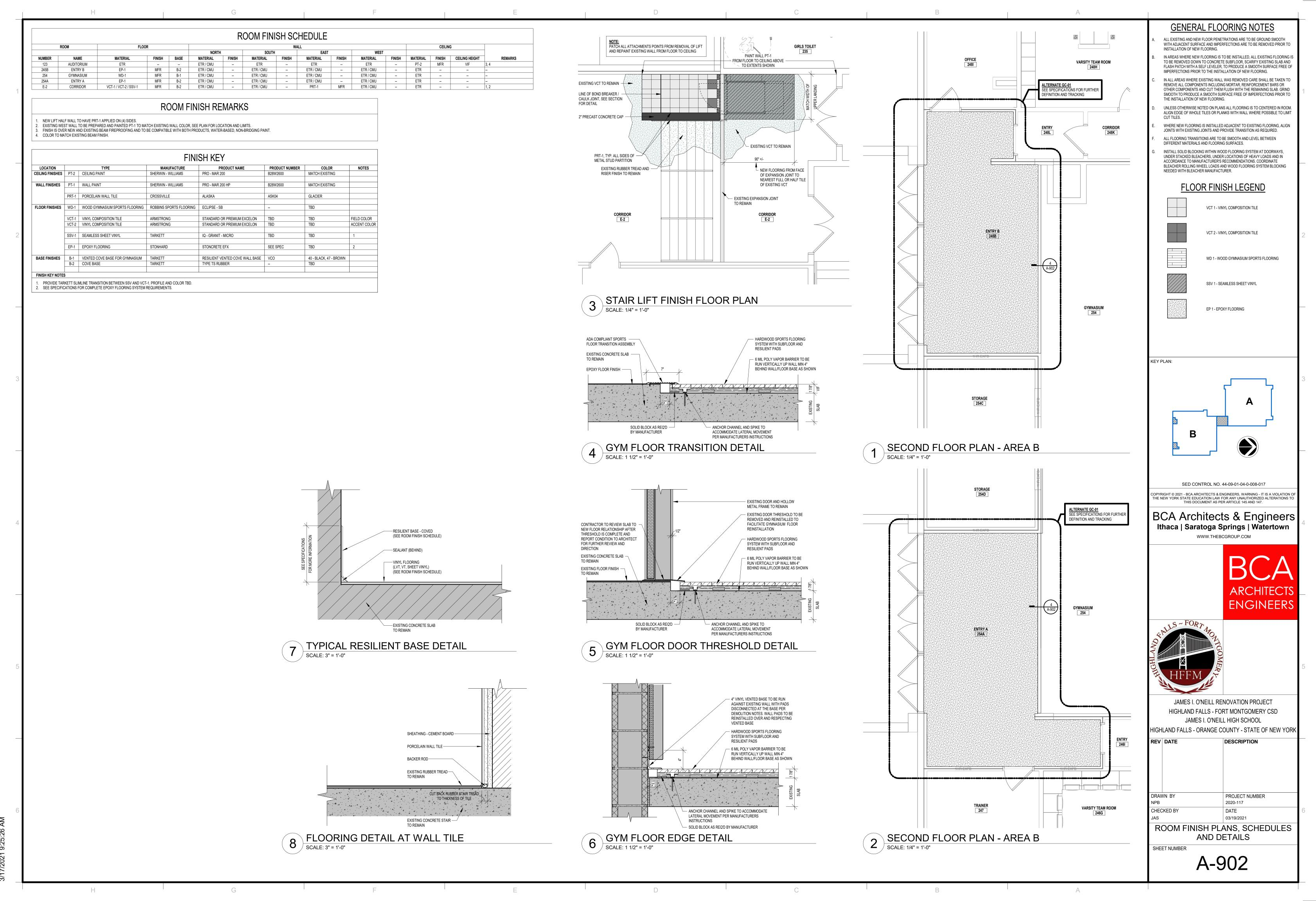


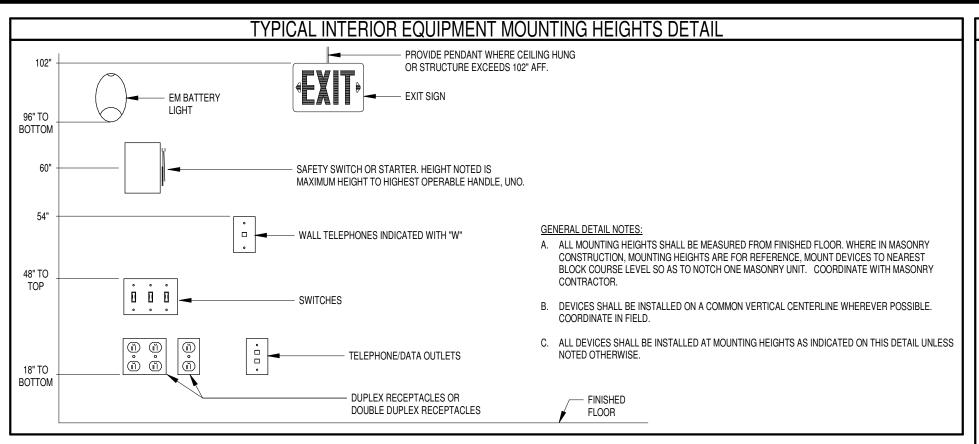


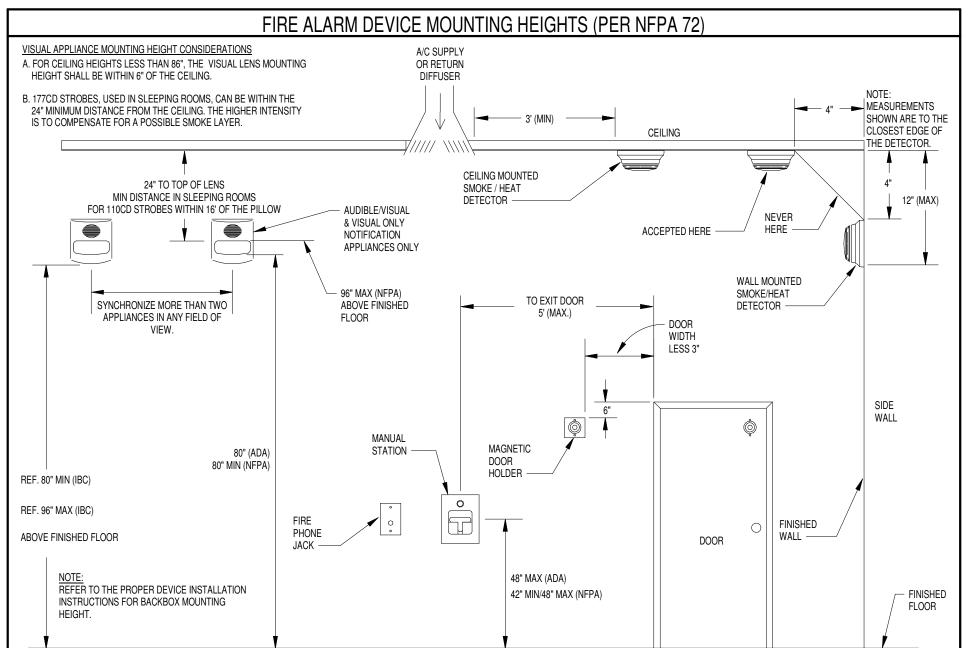












CONTRACT DRAWINGS AND SPECIFICATIONS ARE COMPLEMENTARY AND MUST BE SO CONSTRUED TO DETERMINE THE FULL SCOPE OF WORK. REFERENCES TO CODES, SPECIFICATIONS, AND STANDARDS CALLED FOR IN THE SPECIFICATION SECTIONS AND ON THE DRAWINGS MEAN, THE LATEST EDITION, AMENDMENT, AND REVISION OF SUCH REFERENCED STANDARD / CODE IN EFFECT ON THE DATE OF THESE CONTRACT DOCUMENTS.

ELECTRICAL NOTES

B. CONTRACT DRAWINGS ARE, IN PART, DIAGRAMMATIC AND ARE INTENDED TO CONVEY THE SCOPE OF THE WORK AND INDICATE THE GENERAL ARRANGEMENT OF THE EQUIPMENT. FOLLOW THESE DRAWINGS IN LAYING OUT THE WORK. CONSULT ALL BID DOCUMENT DRAWINGS AND COORDINATE WITH ALL TRADES TO BECOME FAMILIAR WITH ALL CONDITIONS AFFECTING THE WORK AND TO VERIFY SPACES IN WHICH THE WORK WILL BE INSTALLED, PROVIDE ALL ACCESSORIES REQUIRED FOR A COMPLETE, OPERATIONAL, AND SATISFACTORY INSTALLATION READY FOR CONTINUOUS USE, NOT ALL DEVICES TERMINATIONS, JUNCTION BOXES, AND WIRING

. REASONABLE CHANGES REQUIRED BY JOB CONDITIONS (INCLUDING OFFSETTING OF CONDUITS AROUND BEAMS, ETC.) SHALL BE MADE, AFTER OBTAINING THE ENGINEER'S APPROVAL, AT NO ADDITIONAL COST TO THE OWNER. OBTAIN WRITTEN AUTHORIZATION FROM PROJECT STRUCTURAL ENGINEER PRIOR TO PENETRATING OR CUTTING ANY STRUCTURAL COMPONENTS.

COORDINATE ELECTRICAL WORK, PHASING AND POWER OUTAGES WITH OWNER AND OTHER TRADES PRIOR TO THE START OF CONSTRUCTION. IT IS A REQUIREMENT OF THE PROJECT THAT THE CONSTRUCTION WORK BE PHASED TO FACILITATE MINIMUM IMPACT TO THE NORMAL OPERATION OF THE FACILITY. IT IS THE RESPONSIBILITY OF THE CONTRACTOR TO THOROUGHLY REVIEW THE GENERAL CONDITIONS AND ALL BID DOCUMENTS FOR THE PHASING REQUIREMENTS. CONTRACTOR SHALL TEST ALL ELECTRICAL SYSTEMS TO BE MODIFIED TO ESTABLISH BASE LINE OPERATING CONDITIONS.

COORDINATE EXACT LOCATION OF ALL CONDUIT ROUTES, EQUIPMENT, AND DEVICES WITH EXISTING CONDITIONS PRIOR TO CONSTRUCTION. COORDINATE ARRANGEMENT, MOUNTING, AND SUPPORT OF ELECTRICAL CONDUITS TO ALLOW MAXIMUM POSSIBLE HEADROOM IN THE CEILING CAVITIES. MINIMUM CONDUIT SIZE SHALL BE 1" FOR TELECOMMUNICATIONS AND 3/4" FOR ALL OTHER CIRCUITS. PROVIDE NYLON PULL STRING IN ALL EMPTY SPARE CONDUITS. PAINT ALL EXPOSED CONDUITS IN FINISHED SPACES TO MATCH SURROUNDING FINISH CONDITIONS, UNO. E. ALL NEW DEVICES TO BE INSTALLED IN SURFACE RACEWAY AND BOXES ON EXISTING NON-FISHABLE CONSTRUCTION, AND TO BE RECESSED IN NEW OR FISHABLE EXISTING CONSTRUCTION. WHEREVER POSSIBLE

REUSE EXISTING CONDUIT, RACEWAY, AND BACK BOXES IF IN GOOD CONDITION. EXTEND / INSTALL NEW CONDUIT / RACEWAY AS REQUIRED FOR PROPER MOUNTING OF DEVICES. CONCEAL ABOVE CEILINGS OR WITHIN

G. IN EXISTING CONSTRUCTION, ROUTE SURFACE RACEWAY AS FOLLOWS: LOCATE VERTICAL RUNS IN CORNERS OR ALONG MOLDINGS. (RUN TO ABOVE CEILING WHERE NEW CEILING IS BEING INSTALLED.) HORIZONTAL

H. PROVIDE THROUGH-PENETRATION AND MEMBRANE FIRESTOPPING SYSTEMS FOR ALL WORK PENETRATING VERTICAL AND HORIZONTAL FIRE-RATED AND SMOKE-RATED ASSEMBLIES. REFRENCE CODE COMPLIANCE DRAWINGS FOR FIRE RATED WALL LOCATIONS. SEE SPECIFICATION FOR ADDITIONAL INFORMATION.

ALL EQUIPMENT OR MATERIALS SHALL BE NEW AND FOR ANY GIVEN SYSTEM BE A PRODUCT OF THE SAME MANUFACTURER, UNO. MAINTAIN SERVICE CLEARANCES OF ALL EQUIPMENT, PER NEC ARTICLE 110. IN AREAS RECEIVING NEW CEILINGS, ALL CEILING MOUNTED ITEMS (DETECTORS, SPEAKERS, ETC.) ARE TO BE CENTERED WITHIN THE PATTERN OF THE CEILING PANEL. A 2'X4' PANEL SCORED TO SIMULATE A 2'X2'

PATTERN SHALL HAVE ITEMS CENTERED IN THE 2'X2' PORTION. CONTRACTOR SHALL TEMPORARILY DISMANTLE AND REMOVE EXISTING CEILINGS AS REQUIRED FOR THE INSTALLATION OF ELECTRICAL WORK. PROPERLY STORE CEILING COMPONENTS FOR REINSTALLATION.

REINSTALL CEILINGS UPON COMPLETION OF WORK.

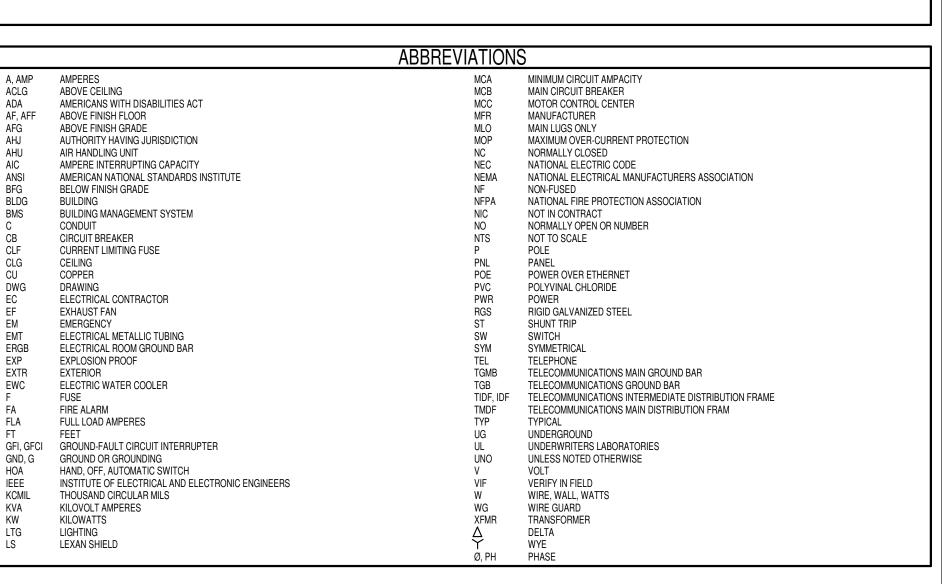
ALL CIRCUIT BREAKERS INSTALLED IN EXISTING POWER PANEL SHALL BE LISTED / LABELED FOR USE WITHIN EXISTING PANEL, AND SHALL MATCH EXISTING PANEL CHARACTERISTICS AND KAIC RATINGS. M. CONTRACTOR SHALL BE RESPONSIBLE FOR ALL CUTTING AND PATCHING REQUIRED TO ACCOMMODATE THE WORK OF THIS CONTRACT. CONTRACTOR SHALL BE RESPONSIBLE FOR REPAIRING AND/OR REPLACING ANY EXISTING TO REMAIN SURFACES OR MATERIALS DAMAGED OR REMOVED DURING THE COURSE OF CONSTRUCTION. CONTRACTOR SHALL PROTECT EXISTING TO REMAIN BUILDING FURNISHINGS AND DEVICES FROM DAMAGE AND PATCH/REPAIR ALL DAMAGES TO FINISHED SURFACES DISCOVERED UPON OR AFTER REMOVAL OF DEVICES AND FIXTURES. ALL PATCHING SHALL MATCH EXISTING COMPONENTS AND FINISHES. AND IS

CONTRACTOR SHALL FIFLD VERIFY AND DOCUMENT ALL EXISTING CONDITIONS AND DIMENSIONS PRIOR TO COMMENCEMENT OF WORK OR SHOP FARRICATION. CONTRACTOR SHALL REPORT ALL DISCREPANCIES TO ENGINEER IN WRITING. NO COMPENSATION WILL BE GRANTED FOR ADDITIONAL WORK CAUSED BY UNFAMILIARITY WITH SITE CONDITIONS THAT ARE VISIBLE OR READILY CONSTRUED BY EXPERIENCED OBSERVERS. ALL SYSTEMS TO BE RESTORED TO PRE CONSTRUCTION CONDITIONS (OR BETTER)

D. CONTRACTOR TO PROVIDE NECESSARY SUPPORT FRAMING, STIFFENERS, BRACING, AND HANGERS WHETHER SHOWN OR NOT TO ENSURE A COMPLETE AND DURABLE SYSTEM. SUPPORT FRAMING CONNECTIONS SHALL BE WELDED UNLESS SPECIFICALLY SHOWN OTHERWISE. ACTUAL SUPPORTS MAY VARY FROM THOSE SHOWN IN DETAILS AND AS REQUIRED FOR EQUIPMENT TO BE FURNISHED OR FOR EXISTING FIELD CONDITIONS.

WHERE DEVICES AND EQUIPMENT ARE TO BE REMOVED, REMOVE CIRCUITS BACK TO SOURCE UNLESS OTHERWISE REQUIRED TO MAINTAIN EXISTING EQUIPMENT SCHEDULED TO REMAIN. CONTRACTOR TO MAINTAIN, RELOCATE AND RESTORE, IF INTERRUPTED BY REMOVALS OR IN PATH OF NEW CONSTRUCTION, ANY AND ALL CIRCUITS, CONDUITS OR FEEDERS PASSING THROUGH AND SERVING UNDISTURBED AREAS (SHOWN OR NOT SHOWN). ANY DEVICE INTERFERING WITH DEMOLITION WORK NOT SHOWN ON THESE DRAWINGS SHALL NOT BE REMOVED WITHOUT WRITTEN AUTHORIZATION FROM THE OWNER'S REPRESENTATIVE OR THE ELECTRICAL

2. EXISTING FIRE ALARM SYSTEM SHALL BE KEPT OPERATIONAL DURING CONSTRUCTION. CONTRACTOR TO PROTECT ALL FIRE ALARM DETECTION DEVICES IN THE PROXIMITY OF ON-GOING CONSTRUCTION ACTIVITIES. REMOVE MASKING UPON COMPLETION OF SCHEDULED WORK. CLEAN DETECTION DEVICES UPON SUBSTANTIAL COMPLETION. CONTRACTOR SHALL OBTAIN WRITTEN AUTHORIZATION FROM FIRE DEPARTMENT AUTHORITY



ELECTRICAL SYMBOL / TAG LEGEND FIRE ALARM LEGEND MANUAL PULL STATION DASHED AND/OR HATCHED INDICATES EXISTING EQUIPMENT TO BE AUDIO / VISUAL SIGNAL DEVICE, ##cd INDICATES STROBE INTENSITY VISUAL ONLY SIGNAL DEVICE, SOLID LIGHT INDICATES EXISTING TO REMAIN EQUIPMENT ##cd INDICATES STROBE INTENSITY VOICE EVAC AUDIO / VISUAL SIGNAL DEVICE, ##cd HEAVY & SOLID INDICATES EQUIPMENT TO BE PROVIDED NEW INDICATES STROBE INTENSITY EXISTING EQUIPMENT TO BE REMOVED AND SECURED FOR REUSE. DISCONNECT VOICE EVAC AUDIO ONLY SIGNAL DEVICE. AND REMOVE. REINSTALL AT LOCATION SHOWN AND RECONNECT ITEM AS VOICE EVAC AUDIO / VISUAL SIGNAL DEVICE, ##cd EXISTING EQUIPMENT TO BE REMOVED AND REPLACED INDICATES STROBE NTENSITY VOICE EVAC AUDIO ONLY SIGNAL DEVICE.

	E DETECTOR E DETECTOR W/ AUXILIARY CONTACTS		LIGHTING LEGEND
	ON MONOXIDE DETECTOR	a a A#	LIGHT FIXTURES (LUMINAIRES) UPPERCASE TEXT # DENOTES TYPE
RATE (OF RISE HEAT DETECTOR	/ \	LOWERCASE LETTER INDICATES SWITCH
FIXED	TEMPERATURE HEAT DETECTOR	a A# ♀ a A#	LIGHT FIXTURES (LUMINAIRES) UPPERCASE TEXT # DENOTES TYPE LOWERCASE LETTER INDICATES SWITCH
"R" DE	CT MOUNTED SMOKE DETECTOR NOTES MOUNTED ON RETURN SIDE NOTES MOUNTED ON SUPPLY SIDE	EM#	EMERGENCY BATTERY UNIT UPPERCASE TEXT # DENOTES TYPE
"S" DEI	ALTY DETECTOR NOTES SPARK DETECTOR NOTES VAPOR DETECTOR	⊈ EM#	REMOTE EMERGENCY LIGHT UPPERCASE TEXT # DENOTES TYPE
REMO ¹	TE TEST SWITCH / RESET SWITCH	EX# 🕏	CEILING MOUNTED EXIT LIGHT FIXTURE, SINGLE FACED, UPPERCASE TEXT $\#$ DENOTES TYPE
MAGNI	ETIC DOOR HOLDER	EX# 🔄	WALL MOUNTED EXIT LIGHT FIXTURE, DOUBLE FACED, UPPERCASE TEXT $\#$ DENOTES TYPE
FIRE A	ALARM CONTROL PANEL	4 🕏	COMBINED EMERGENCY BATTERY UNIT AND EXIT LIGHT FIXTURE UPPERCAS TEXT # DENOTES TYPE
FIRE A	ALARM ANNUNCIATOR PANEL	AR# (AR)-	AREA OF REFUGE FIXTURE, UPPERCASE TEXT # DENOTES TYPE
ANSUL	L FIRE SUPPRESSION SYSTEM		MULTI-POLE CONTACTOR, QUANTITY. OF POLES AS INDICATED ON PLANS
"R" DE	TYPE SMOKE DETECTOR NOTES RECEIVER UNIT NOTES TRANSMITTER UNIT	C-#	TIME CLOCK, TYPE AS SPECIFIED
TAMPE	ER SWITCH		
FLOW	SWITCH		WIDING DEVICES LECEND

_ ,FSD	FLOW SWITCH	WIRING DEVICES LEGEND
ادى	FIRE SMOKE DAMPER EQUIPMENT CONNECTION	Φ SINGLE RECEPTACLE
		□ DUPLEX RECEPTACLE
	POWER LEGEND	DOUBLE DUPLEX RECEPTACLE
R	PANEL, EXISTING TO REMAIN PANEL, TO BE REPLACED WITH NEW	ARC ARC FLASH RESISTANT RECEPTACLE EXP EXPLOSION RESISTANT RECEPTACLE GFI GROUND FAULT CIRCUIT INTERRUPTER PROTECTED USB RECEPTACLE WITH INTEGRAL USB PORTS WP WEATHER PROOF RECEPTACLE
	PANEL, NEW	SPECIAL PURPOSE RECEPTACLE, # DENOTES NEMA CONFIGURATION
J	JUNCTION BOX	# BENOTED NEMINOSKI INCHINION
	PULL BOX OR HAND HOLE	FB FLOOR BOX, TYPE NOTED AND WITH DEVICES INDICATED
JV-XX	MECHANICAL EQUIPMENT CONNECTION SYMBOL, REFER TO MECHANICAL EQUIPMENT CONNECTION SCHEDULE	VS VACANCY SENSOR (MANUAL-ON, AUTOMATIC OFF)
	MAGNETIC MOTOR STARTER	OS OCCUPANCY SENSOR (AUTOMATIC-ON, AUTOMATIC OFF)
٦	COMBINATION MAGNETIC STARTER / FUSED DISCONNECT	OS DT OCCUPANCY SENSOR (DUAL TECHNOLOGY)
##AF #P	600 V HEAVY DUTY NON-FUSED DISCONNECT SWITCH "AF" - INDICATES FRAME SIZE "P" - INDICATED # OF POLES	DS DAYLIGHT SENSOR (OPEN LOOP) PC PHOTOCELL
##AF ##AT #P	600 V HEAVY DUTY FUSED DISCONNECT SWITCH "AF" - INDICATES FRAME SIZE "AT" - INDICATES FUSED TRIP SIZE "P" - INDICATED # OF POLES	LIGHT SWITCH a,b LOWER CASE LETTER INDICATES SWITCH DESIGNATION 3 3-WAY SWITCH
IS	MOTOR RATED SNAP SWITCH WITH OVERLOADS	4 4-WAY SWITCH D DIMMER SWITCH
]	AUTOMATIC TRANSFER SWITCH	K KEYED SWITCH DT DUAL TECHNOLOGY OCCUPANCY SENSOR SWITCH
]	VARIABLE FREQUENCY DRIVE WITH INTEGRAL DISCONNECT SWITCH	OS OCCUPANCY SENSOR SWITCH VS VACANCY SENSOR SWITCH
	SURGE PROTECTION DEVICE	DR DUAL CHANNEL SURFACE RACEWAY
<u>L</u>	MAIN GROUNDING BUS BAR	SR SINGLE CHANNEL SURFACE RACEWAY
	HAND DRYER / HAIR DRYER	SURFACE MOUNTED CONDUIT
	DUAL CHANNEL TELECOMMUNICATIONS / POWER POLE	
	PUSH BUTTON CONTROL SWITCH, (TYPE AS NOTED)	COMMUNICATIONS LEGEND
	EMERGENCY OFF BUTTON (TYPE AS NOTED)	СГОСК
	POINT OF CONNECTION	S PAGING SYSTEM SPEAKER
	DOINT OF DICCONNICCTION	

POWER SUPPLY (TYPE AS NOTED)		
CONTROL STATION (TYPE AS NOTED)	WAP	WIRELESS ACCESS POINT
CORD REEL, # INDICATES FIXTURE DESIGNATION	abla	COMMUNICATIONS OUTLET, # DENOTES QUANTITY OF PORTS
	TV	TELEVISION OUTLET
ACCESS CONTROL LEGEND	PROJ	PROJECTOR / PROJECTOR MOUNT
REQUEST TO EXIT DEVICE	SMBD	SMART BOARD / PROJECTOR MOUNT
SECURITY MOTION SENSOR	VC	VOLUME CONTROL
ACCESS CONTROL PANEL	AR	AREA OF REFUGE COMMUNICATION CALL STATION
ELECTRIC DOOR STRIKE	>	INTERCOM CALL-SWITCH
DOOR STATUS SWITCH (CONTACTOR)		T TO COMMUNICATION DEVICES INDICATES CONFIGURATION ITING HEIGHT. REFER TO LIST BELOW FOR DEFINITIONS:
PROXIMITY READER		IT DEVICE ABOVE COUNTER HEIGHT. COORDINATE WITH OTHER ES TO DETERMINE PROPOSED COUNTER HEIGHT PRIOR TO
CARD READER	MOUN	ITING DEVICE.
KEY PAD		BER INDICATES QUANTITY OF INDIVIDUAL DATA JACKS REQUIRED IAT LOCATION. TERMINATE IN NEAREST DATA RACK, UNO.
DOOR RELEASE BUTTON		BER INDICATES QUANTITY OF INDIVIDUAL TELEPHONE JACKS JIRED AT THAT LOCATION. TERMINATE TO TELEPHONE INTERFACE.
DOWED TRANSFER DEVICE (JUNCE)	XX" MOUN	NT DEVICE AT INDICATED LEVEL ABOVE FINISHED FLOOR (AFF).
POWER TRANSFER DEVICE (HINGE)	ADMIN ADMII	NISTRATIVE MASTER HANDSET

TS TEACHERS STATION	
	SITE SYMBOLS LEGEND
——UE——	UNDERGROUND ELECTRIC LINE
——ОЕ ——	OVER HEAD NEW OVERHEAD ELECTRIC LINE
——UC——	UNDERGROUND COMMUNICATIONS
Ø	UTILITY POLE
о⊏ ^{А#} ↓ С А# В# ↓ В#	NEW LIGHT POLE AND POLE BASE A# DENOTES FIXTURE TYPE B# DENOTES POLE BASE TYPE
РВ	PULL BOX

MANHOLE

NOTE: NOT ALL SYMBOLS USED THIS PROJECT.

KEY PLAN: COPYRIGHT © 2021 - BCA ARCHITECTS & ENGINEERS, WARNING - IT IS A VIOLATION (THE NEW YORK STATE EDUCATION LAW FOR ANY UNAUTHORIZED ALTERATIONS TO

HORN STYLE PAGING SYSTEM SPEAKER

COMBINATION CLOCK / PAGING SYSTEM SPEAKER

BCA Architects & Engineers Ithaca | Saratoga Springs | Watertown WWW.THEBCGROUP.COM

SED CONTROL NO. 44-09-01-04-0-008-017

THIS DOCUMENT AS PER ARTICLE 145 AND 147.





JAMES I O'NEILL RENOVATION PROJECT HIGHLAND FALLS - FORT MONTGOMERY CSD JAMES I O'NEILL HIGH SCHOOL

HIGHLAND FALLS - ORANGE COUNTY - STATE OF NEW YOR

REV DATE **DESCRIPTION**

DRAWN BY PROJECT NUMBER NRW 2020-117 CHECKED BY DATE 03/19/2021

LEGEND, ABBREVIATIONS AND **GENERAL NOTES**

SHEET NUMBER

ES-000

VIDEO SURVEILLANCE LEGEND

CAMERA, PTZ = PAN, TILT, ZOOM VCR TIME LAPSE VIDEO RECORDER DIGITAL VIDEO RECORDER MULT VIDEO MULTIPLEXOR

POINT OF DISCONNECTION

HARD EQUIPMENT CONNECTION

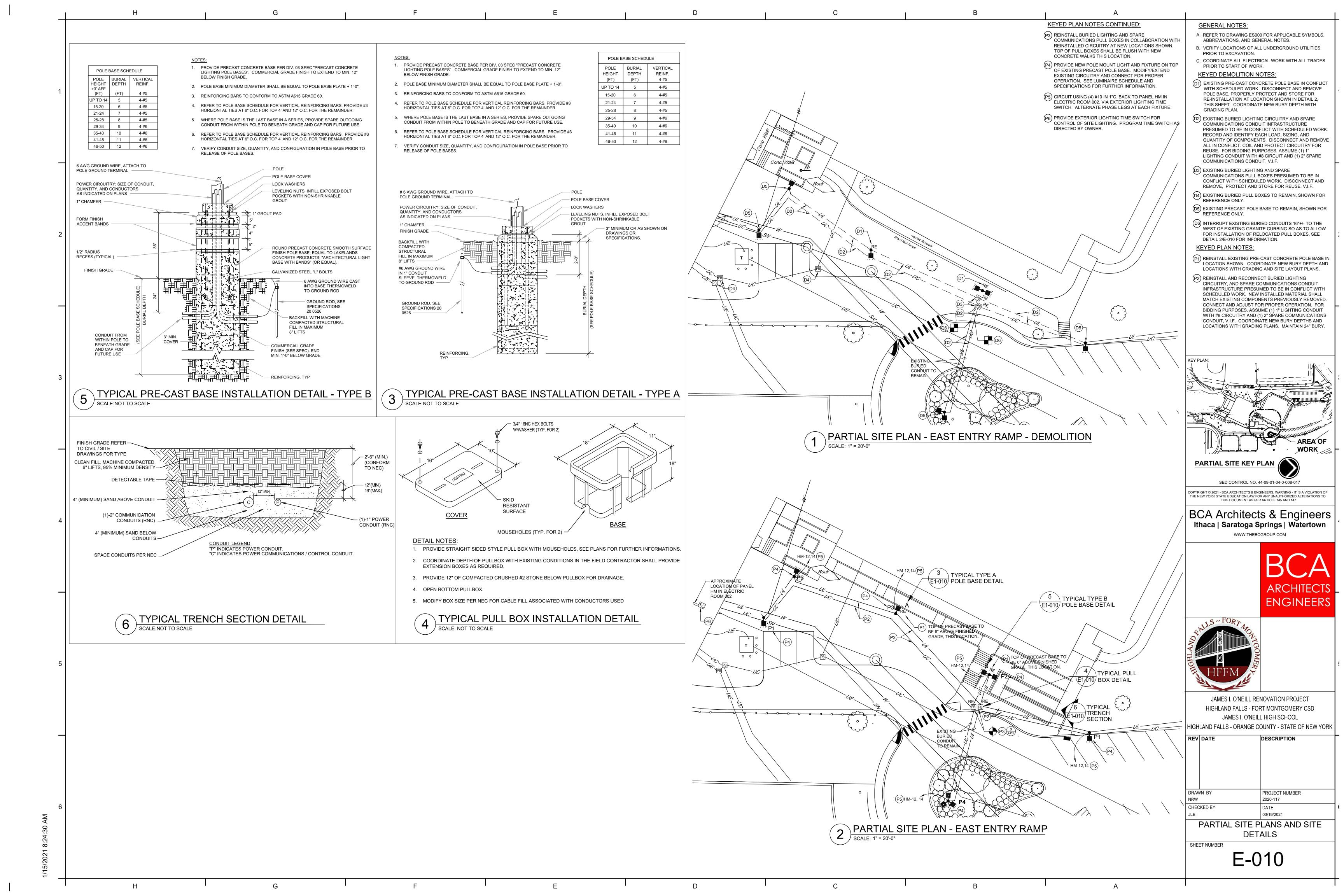
POWER SUPPLY (TYPE AS NOTED)

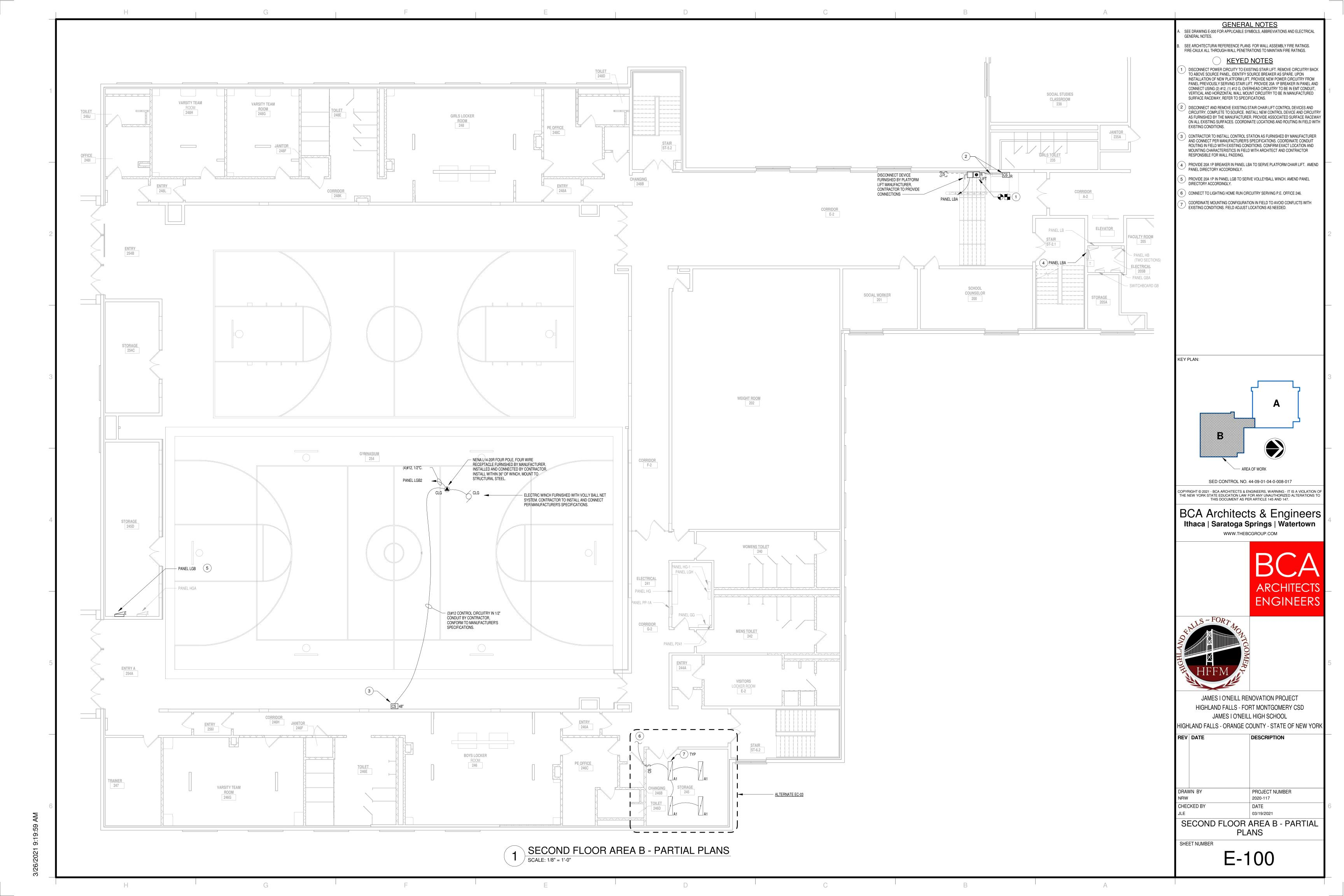
CIRCUITING LEGEND SINGLE PHASE HOMERUN TO PANEL "LP2A", BREAKER #1 THREE PHASE HOMERUN TO PANEL "LP2A", BREAKERS #1,3,5

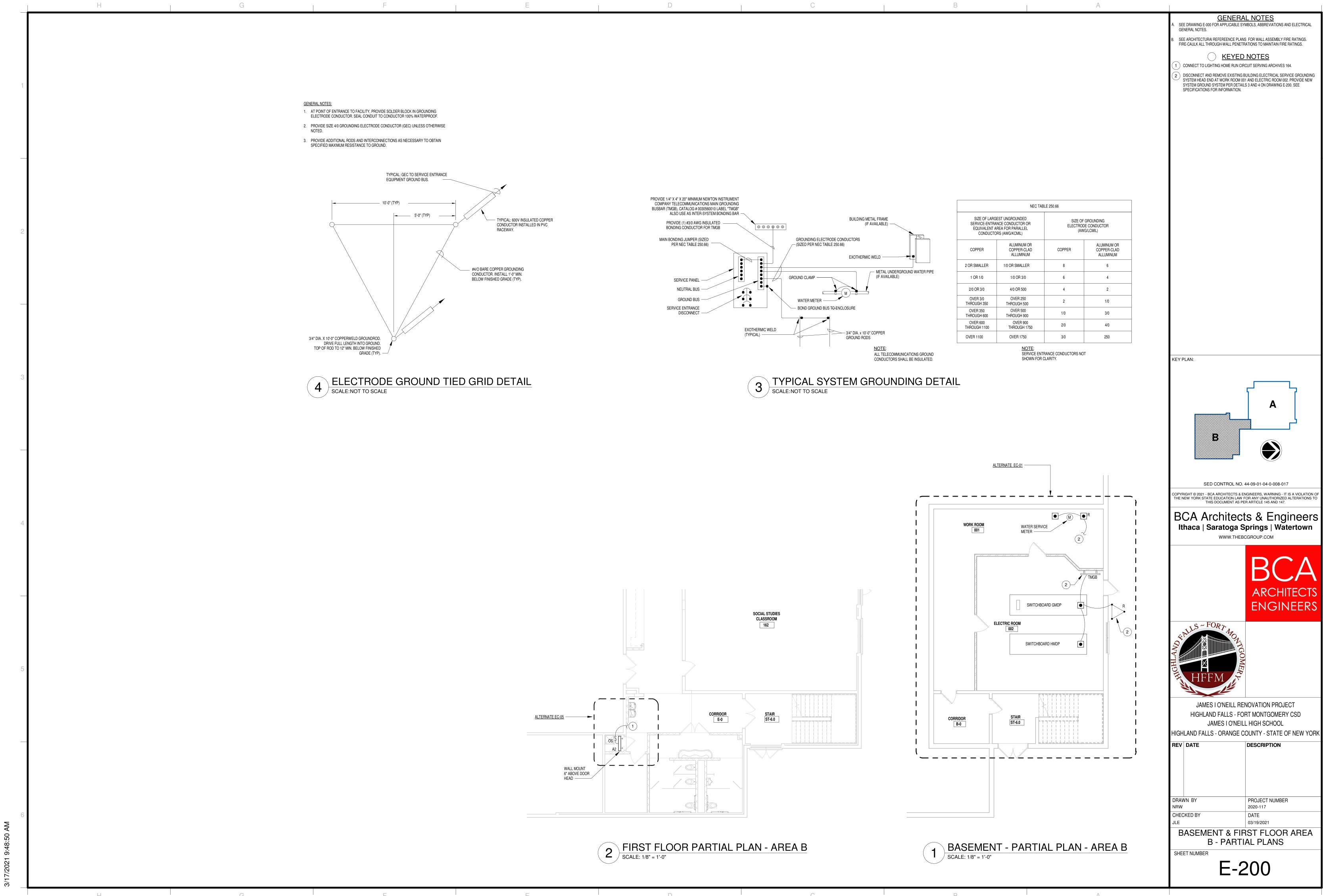
REX

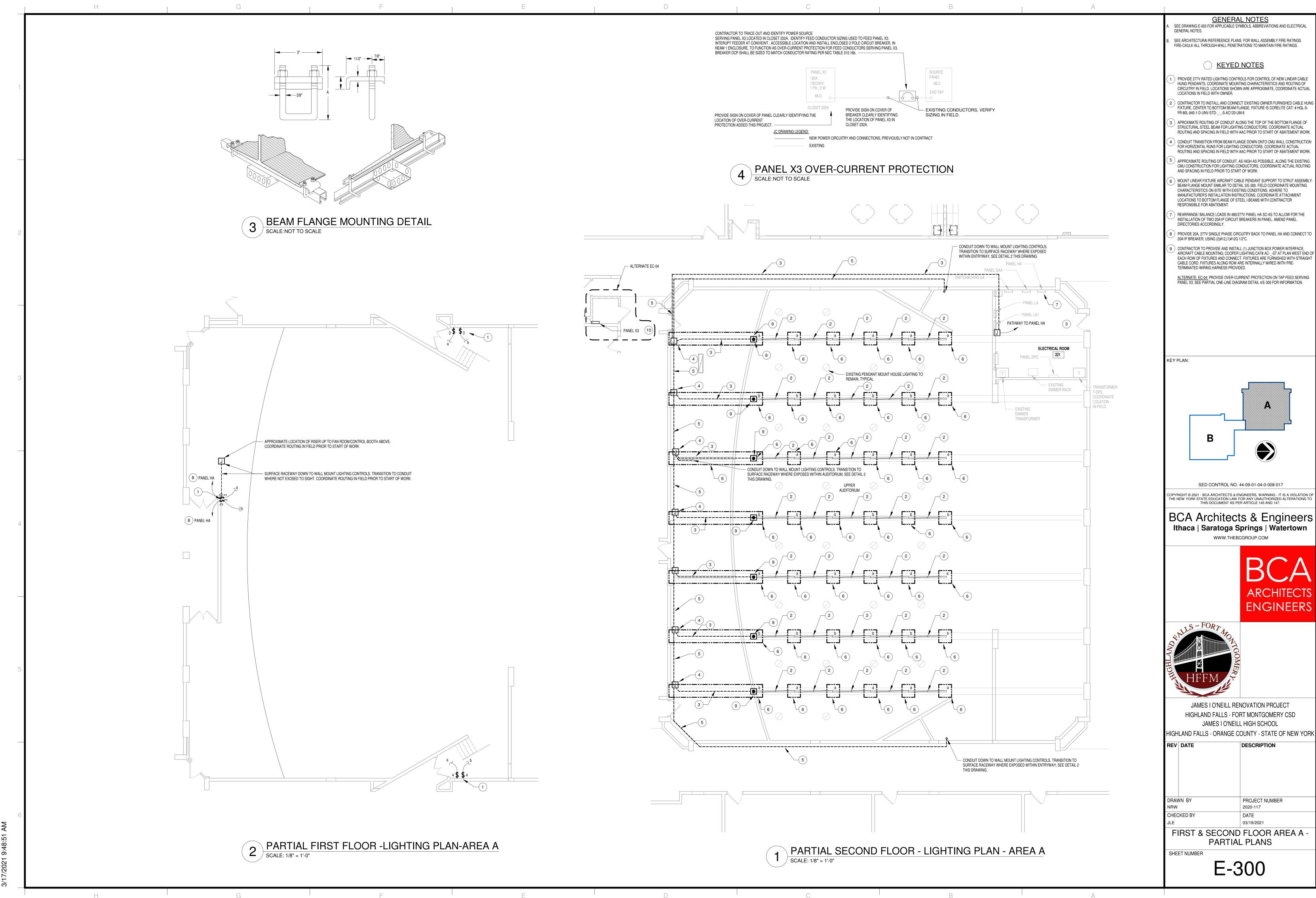
ACP

KP









GENERAL NOTES SEE DRAWING E-000 FOR APPLICABLE SYMBOLS, ABBREVIATIONS AND ELECTRICAL KEYED NOTES DISCONNECT AND REMOVE ABANDONED 20A 2P BREAKER, PROVIDE (2) NEW 20A 1P BREAKERSS IN AVAILABLE SPACE, IDENTIFY BREAKER 2 FOR PLATFORM CHAIR LIFT. IDENTIFY BREAKER 2 AS "SPACE". KEY PLAN: INTERIOR LUMINAIRE SCHEDULE **SPECIFICATION 26 5100** DESCRIPTION MFR. & CATALOG No. LAMP | SIZE | VOLTAGE | MOUNTING | MOUNTING HEIGHT | WATTS | REMARKS FINISH TYPE FAIL-SAFE LED 4" X 44" UNIVERSAL SURFACE A1 VANDAL RESISTANT LINEAR LED SURFACE, WHITE CAT. # HVSL4-4-LD4-2-STD-40-UNV-O-EDC1 CEILING MOUNT SEE 45° WALL MOUNT BRACKET LED 4" X 24" UNIVERSAL SURFACE VANDAL RESISTANT LINEAR LED CAT. # HVSL4-2-LD4-2-STD-40-UNV-O-EDC1 -HVSL4-2-WMAB45 WHITE A2 SURFACE, WALL MOUNT **EXTERIOR LUMINAIRE SCHEDULE SPECIFICATION 26 5600** DESCRIPTION MFR. & CATALOG No. LAMP SIZE VOLTAGE MOUNTING MOUNTING HEIGHT WATTS FINISH TYPE MCGRAW-EDISON # GLEON-AF-04-LED-E1-5WQ-BZ-800-MS/2-L40 POLE# RTA-25-C-6-B-4-BM POLE MOUNT SITE LIGHT - SINGLE HEAD MVOLT POLE SINGLE HEAD, 25' POLE, 2 LEVEL MOTION SENSOR, SPECIFIED TO MATCH EXISTING DARK BRONZE SED CONTROL NO. 44-09-01-04-0-008-017 25'-0" POLE HEIGHT COPYRIGHT © 2021 - BCA ARCHITECTS & ENGINEERS, WARNING - IT IS A VIOLATION OF THE NEW YORK STATE EDUCATION LAW FOR ANY UNAUTHORIZED ALTERATIONS TO THIS DOCUMENT AS PER ARTICLE 145 AND 147. MCGRAW-EDISON 342 DOUBLE HEADS, 15' POLE, 2 LEVEL MOTION SENSOR, SPECIFIED TO MATCH POLE MOUNT SITE LIGHT - TWO-HEAD MVOLT POLE DARK BRONZE # GLEON-AF-04-LED-E1-T4FT-BZ-800-MS/2-L40 15'-0" 20'-0" POLE HEIGHT EXISTING SITE LIGHTING POLE# RTA-20-C-6-B-4-BM BCA Architects & Engineers MCGRAW-EDISON SINGLE HEAD AT 90 DEGREES, 16' POLE, 2 LEVEL MOTION SENSOR, SPECIFIED TO MATCH EXISTING SITE LIGHTING. POLE MOUNT SITE LIGHT - SINGLE HEAD MVOLT POLE DARK BRONZE # GLEON-AF-04-LED-E1-SL3-BZ-800-MS/2-L40 16'-0" Ithaca | Saratoga Springs | Watertown 16'-0" POLE HEIGHT POLE# RTA-16-D-4-A-4-BM WWW.THEBCGROUP.COM MCGRAW-EDISON 3 HEADS AT 90 DEGREES, 25' POLE, 2 LEVEL MOTION SENSOR, SPECIFIED TO MATCH DARK BRONZE P4 EXISTING SITE LIGHTING. POLE MOUNT SITE LIGHT - SINGLE HEAD MVOLT POLE # GLEON-AF-04-LED-E1-T4W-BZ-800-MS/2-L40 25'-0" 25'-0" POLE HEIGHT POLE# RTA-25-C-6-B-4-BM EXISTING PANEL HM LOCATION: **ELECTRICAL ROOM 002** BUS / MAIN: 400A (VIF) MOUNTING: SURFACE FEEDER: FED FROM: WITHIN HEATING SWITCHGEAR VOLTAGE/PHASE: 277/480V, 3Ø, 4W MIN AIC RATING: ACCESSORIES: **ENGINEERS** **- SHUNT TRIP BEAKER *- GFI BREAKER LOAD CKT BKR LOAD DESCRIPTION LOAD DESCRIPTION AMP POLE WATTS PH WATTS POLE AMP SPARE 3 | 125 | FOOTBALL FIELD POLE LIGHT GIRLS ROOM 1ST, CAFE DARE ROOM, BOYS ROOM, 1ST FLR STAIR 1 20 ART ROOM ART ROOM U. V. 1 20 ART ROOM, GRADE STAIRS HEAT CAFE AHU 2 50 SPARE CONCESSION STAND PANEL 2 50 SPARE MAINTENANCE GARAGE PANEL 3 20 EXISTING LOAD JAMES I O'NEILL RENOVATION PROJECT HIGHLAND FALLS - FORT MONTGOMERY CSD JAMES I O'NEILL HIGH SCHOOL EXISTING PANEL LBA HIGHLAND FALLS - ORANGE COUNTY - STATE OF NEW YORK ELECTRICAL 205B BUS / MAIN: LOCATION: 100A REV DATE DESCRIPTION SURFACE MOUNTING: FEEDER: 120/208V, 3Ø, 4W VOLTAGE/PHASE: FED FROM: PANEL LB MIN AIC RATING: ACCESSORIES: *- GFI BREAKER **- SHUNT TRIP BEAKER CKT BKR LOAD CKT BKR LOAD DESCRIPTION AMP POLE WATTS PH WATTS POLE AMP 1 COPIER RECEPTACLE 1 20 HANDICAP LIFT DRAWN BY PROJECT NUMBER B 1 20 SPARE
20 1 1800 C 1800 1 20 RECP. TEACHERS LOUNGE
20 1 1800 A 1800 1 20 RECEPTACLES NRW 2020-117 5 RECEPTACLES IN COPIER RM CHECKED BY DATE 7 SPARE? 9 SPARE? 1800 B 1800 1 20 RECEPTACLES 03/19/2021 2 20 COPIER RECEPTACLES 11 UPS 1ST FLOOR DATA CLOSET SCHEDULES 13 RECEPTACLES IN TOILET 135 1 20 HAND DRYER IN TOILET 131 15 POWER SUPPLY FOR FIXTURES IN TOILET 135 1 15 EF-1, EF-2 17 POWER SUPPLY FOR FIXTURES IN TOILET 135 20 1 A 1 20 POWER SUPPLY FOR FIXTURES IN TOILET 131 SHEET NUMBER 19 RECEPTACLES IN TOILET 131 20 1 B 1 20 POWER SUPPLY FOR FIXTURES IN TOILET 131 21 HAND DRYER IN TOILET 131 E-600 23 SPACE