PDF SpecBook by The KCL CADalog



9/8/2021 9:27:42 AM

Table of Contents	Old	Oaks	СС
-------------------	-----	------	----

ltem	MfrName	Model	Category	Page
	2 Perlick	BBSN72**R	Back Bar Equipment	3
	3 Perlick	BBSN72**L	Back Bar Equipment	6
	4 Perlick	TS12BLW	Underbar Blender Station	9
	5 Perlick	TS18	Underbar Fillers & Drainboards	12
	7 Perlick	TS24IC-EC10	Underbar Ice Chest	15
	8 Perlick	TS12LS	Underbar Liquor Display	18
	9 Perlick	TS12HSN	Underbar Handsink	21
	10 Perlick	TS53C	Underbar Sink	24
	11 Perlick	TS24IC-EC10	Underbar Ice Chest	27
	13 Perlick	TS24LS	Underbar Liquor Display	30
	14 Perlick	TS14BLW	Underbar Blender Station	33
	15 Perlick	MBV05	Underbar Modular Bar Die	36
	16 Victory	VERSA-1D-GD-HC	CRefrigerator, Reach-In	41

## Perlick - BBSN72\*\*R

2



#### Perlick - BBSN72\*\*R

Item: 2 Qty: 1 Category: Back Bar Equipment

#### Electrical

4.2 Amps, 0.25 HP, 120 Volts, 1 Ph, 60 Hz, Cord/Plug., 5-15P NEMA Remarks -

#### Plumbing

Indirect Drain 1" Conn., 0.25" AFF

#### HVAC

Remarks -

#### Equipment

Remarks -

#### Refrigeration

Remarks -

#### **PRODUCT SPECIFICATION SHEETS** <br/> Refrigerated Cabinets

#### SELF-CONTAINED NARROW DOOR REFRIGERATOR 1-, 2-, 3- AND 4-DOOR



R

ērlick





NSF/ANSI Standard 7 Listed for open food storage.

Note: Models furnished with wine temperature are listed for the storage and display of bottled and canned products only.

JOB	
AREA	
ITEM NO.	
MODEL NO.	
BBSN32	1-Door Model
BBSN52	2-Door Model
BBSN72	3-Door Model
BBSN92	4-Door Model

MODEL NUMBERS		BBSN32	BBSN52	BBSN72	BBSN92
NUMBER OF DOORS		1	2	3	4
EXTERIOR	Length - in. (mm)	32 (813)	52 (1321)	72 (1829)	92 (2337)
CABINET	Depth - in. (mm)	24¾ (629)	24¾ (629)	24¾ (629)	24¾ (629)
DIMENSIONS	Height - in. (mm)	34%16 (878)	34% (878)	34%16 (878)	341/16 (878)
INTERIOR	Length - in. (mm)	167/16 (418)	367/16 (926)	567/16 (1434)	767/16 (1942)
CABINET	Depth - in. (mm)	18¾ (476)	18¾ (476)	18¾ (476)	18¾ (476)
DIMENSIONS	Height - in. (mm)	31 (787)	31 (787)	31 (787)	31 (787)
INTERNAL VOLUME Net. Cu.	Ft. (Litres)	6.0 (170)	13.3 (377)	20.6 (583)	27.8 (787)
PRODUCT CAPACITY	CASE PACKED - 12 OZ. BOTTLE/CAN	161/238	329/483	518/763	707/1043
PRODUCT CAPACITY	STAGGERED - 12 OZ. BOTTLE/CAN	173/255	354/517	565/819	765/1121
SHIPPING WEIGHT Lbs. (kg.)		248# (112kg)	344# (156kg)	446# (202kg)	577# (262kg)
	Electrical Supply	120 VAC/60 Hz/1 Ph			
	Running Load Amps	1.8	2.5	4.2	4.2
	Electrical Connection	Cord connected	Cord connected	Cord connected	Cord connected
	Cord Plug Type	NEMA 5-15	NEMA 5-15	NEMA 5-15	NEMA 5-15
ELECTRICAL SPECIFICATIONS	Cord Length	8'	8'	8'	8'
	Defrost Initiation	Automatic	Automatic	Automatic	Automatic
	Defrost Type	Off cycle	Off cycle	Off cycle	Off cycle
	Thermostat	Digital control	Digital control	Digital control	Digital control
	Lighting Type	LED	LED	LED	LED
	Horsepower	1/6	1/5	1/4	1/4
	Refrigerant	R290	R290	R290	R290
	Refrigerant Charge (grams)	90	100	90	90
	Factory Temperature Setting - Refrigerator F (C)	38° (3.3°)	38° (3.3°)	38° (3.3°)	38° (3.3°)
	Temperature Range - Refrigerator F (C)	33°-40° (0.5°-4.5°)	33°-40° (0.5°-4.5°)	33°-40° (0.5°-4.5°)	33°-40° (0.5°-4.5°)
REFRIGERATION SPECIFICATIONS	Factory Temperature Setting - White Wine F (C)	50°-55° (10.0°-13.0°)	50°-55° (10.0°-13.0°)	50°-55° (10.0°-13.0°)	50°-55° (10.0°-13.0°)
	Factory Temperature Setting - Red Wine F (C)	60°-65° (15.5°-18.0°)	60°-65° (15.5°-18.0°)	60°-65° (15.5°-18.0°)	60°-65° (15.5°-18.0°)
	Temperature Range - Wine F (C)	50°-65° (10.0°-18.0°)	50°-65° (10.0°-18.0°)	50°-65° (10.0°-18.0°)	50°-65° (10.0°-18.0°)
	Condensing Unit Location	Left or Right	Left or Right	Left or Right	Left or Right
	Expansion Device	Capillary tube	Capillary tube	Capillary tube	Capillary tube
	Pull-Out Condensing Unit	Yes	Yes	Yes	Yes
	Front Vented	Yes	Yes	Yes	Yes
PLUMBING	Evaporator Condensate	Automatically	Automatically	Automatically	Automatically

Form No. 95177 Rev. 12.18.2018

PERLICK CORPORATION 8300 W. Good Hope Rd., Milwaukee, WI 53223 • (800) 558-5592 • perlick.com

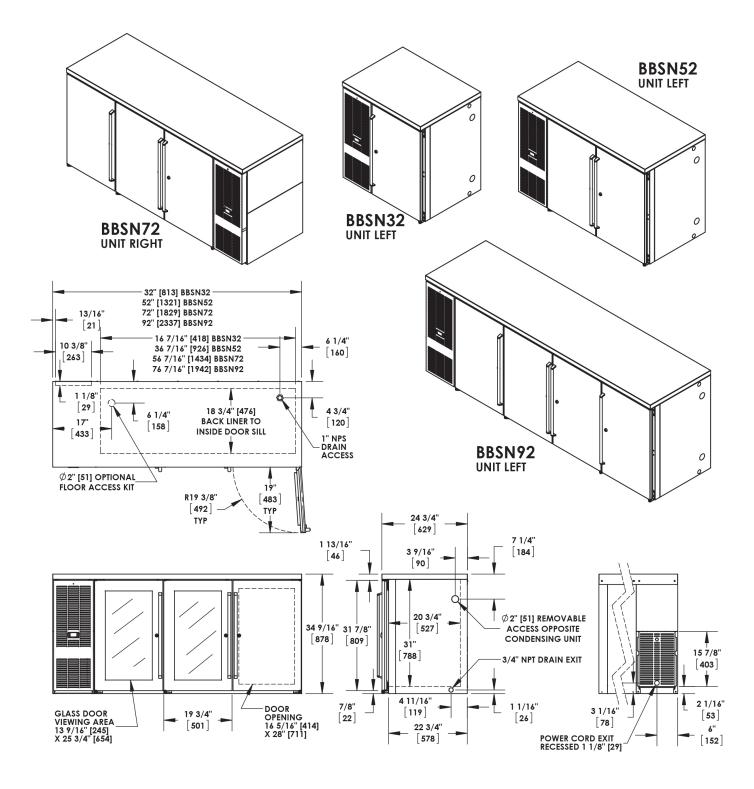
Perlick

2

**Project Name** 



Note: Open floor drain not provided on models intended for non-packaged food.



#### **California Prop 65 Notice:**

**WARNING:** The materials used in this product may contain chemicals known to the State of California to cause cancer and birth defects or other reproductive harm, For more information go to www.P65Warnings.ca.gov.

Form No. 95177 Rev. 12.18.2018

## Perlick - BBSN72\*\*L

3



#### Perlick - BBSN72\*\*L

Item: 3 Qty: 1 Category: Back Bar Equipment

#### Electrical

4.2 Amps, 0.25 HP, 120 Volts, 1 Ph, 60 Hz, Cord/Plug., 5-15P NEMA Remarks -

#### Plumbing

Indirect Drain 1" Conn., 0.25" AFF

#### HVAC

Remarks -

#### Equipment

Remarks -

#### Refrigeration

Remarks -

#### **PRODUCT SPECIFICATION SHEETS** <br/> Refrigerated Cabinets

#### SELF-CONTAINED NARROW DOOR REFRIGERATOR 1-, 2-, 3- AND 4-DOOR



R

ērlick



L)

US

R290 Hydrocarbon Refrigerant

NSF/ANSI Standard 7 Listed for open food storage.

Note: Models furnished with wine temperature are listed for the storage and display of bottled and canned products only.

JOB	
AREA	
ITEM NO.	
MODEL NO.	
BBSN32	1-Door Model
BBSN52	2-Door Model
BBSN72	3-Door Model
BBSN92	4-Door Model

MODEL NUMBERS		BBSN32	BBSN52	BBSN72	BBSN92
NUMBER OF DOORS		1	2	3	4
	Length - in. (mm)	32 (813)	52 (1321)	72 (1829)	92 (2337)
EXTERIOR CABINET	Depth - in. (mm)	24¾ (629)	24¾ (629)	24¾ (629)	24¾ (629)
DIMENSIONS	Height - in. (mm)	34%16 (878)	34%6 (878)	34% (878)	34% (878)
INTERIOR	Length - in. (mm)	161/16 (418)	367/16 (926)	567/16 (1434)	767/16 (1942)
INTERIOR CABINET	Depth - in. (mm)	18¾ (476)	18¾ (476)	18¾ (476)	18¾ (476)
DIMENSIONS	Height - in. (mm)	31 (787)	31 (787)	31 (787)	31 (787)
INTERNAL VOLUME Net. Cu	. Ft. (Litres)	6.0 (170)	13.3 (377)	20.6 (583)	27.8 (787)
	CASE PACKED - 12 OZ. BOTTLE/CAN	161/238	329/483	518/763	707/1043
PRODUCT CAPACITY	STAGGERED - 12 OZ. BOTTLE/CAN	173/255	354/517	565/819	765/1121
SHIPPING WEIGHT Lbs. (kg.	)	248# (112kg)	344# (156kg)	446# (202kg)	577# (262kg)
	Electrical Supply	120 VAC/60 Hz/1 Ph			
	Running Load Amps	1.8	2.5	4.2	4.2
	Electrical Connection	Cord connected	Cord connected	Cord connected	Cord connected
	Cord Plug Type	NEMA 5-15	NEMA 5-15	NEMA 5-15	NEMA 5-15
ELECTRICAL SPECIFICATIONS	Cord Length	8'	8'	8'	8'
	Defrost Initiation	Automatic	Automatic	Automatic	Automatic
	Defrost Type	Off cycle	Off cycle	Off cycle	Off cycle
	Thermostat	Digital control	Digital control	Digital control	Digital control
	Lighting Type	LED	LED	LED	LED
	Horsepower	1/6	1/5	1/4	1/4
	Refrigerant	R290	R290	R290	R290
	Refrigerant Charge (grams)	90	100	90	90
	Factory Temperature Setting - Refrigerator F (C)	38° (3.3°)	38° (3.3°)	38° (3.3°)	38° (3.3°)
	Temperature Range - Refrigerator F (C)	33°-40° (0.5°-4.5°)	33°-40° (0.5°-4.5°)	33°-40° (0.5°-4.5°)	33°-40° (0.5°-4.5°)
REFRIGERATION SPECIFICATIONS	Factory Temperature Setting - White Wine F (C)	50°-55° (10.0°-13.0°)	50°-55° (10.0°-13.0°)	50°-55° (10.0°-13.0°)	50°-55° (10.0°-13.0°)
	Factory Temperature Setting - Red Wine F (C)	60°-65° (15.5°-18.0°)	60°-65° (15.5°-18.0°)	60°-65° (15.5°-18.0°)	60°-65° (15.5°-18.0°)
	Temperature Range - Wine F (C)	50°-65° (10.0°-18.0°)	50°-65° (10.0°-18.0°)	50°-65° (10.0°-18.0°)	50°-65° (10.0°-18.0°)
	Condensing Unit Location	Left or Right	Left or Right	Left or Right	Left or Right
	Expansion Device	Capillary tube	Capillary tube	Capillary tube	Capillary tube
	Pull-Out Condensing Unit	Yes	Yes	Yes	Yes
	Front Vented	Yes	Yes	Yes	Yes
PLUMBING	Evaporator Condensate	Automatically	Automatically	Automatically	Automatically

Form No. 95177 Rev. 12.18.2018

PERLICK CORPORATION 8300 W. Good Hope Rd., Milwaukee, WI 53223 • (800) 558-5592 • perlick.com

Perlick

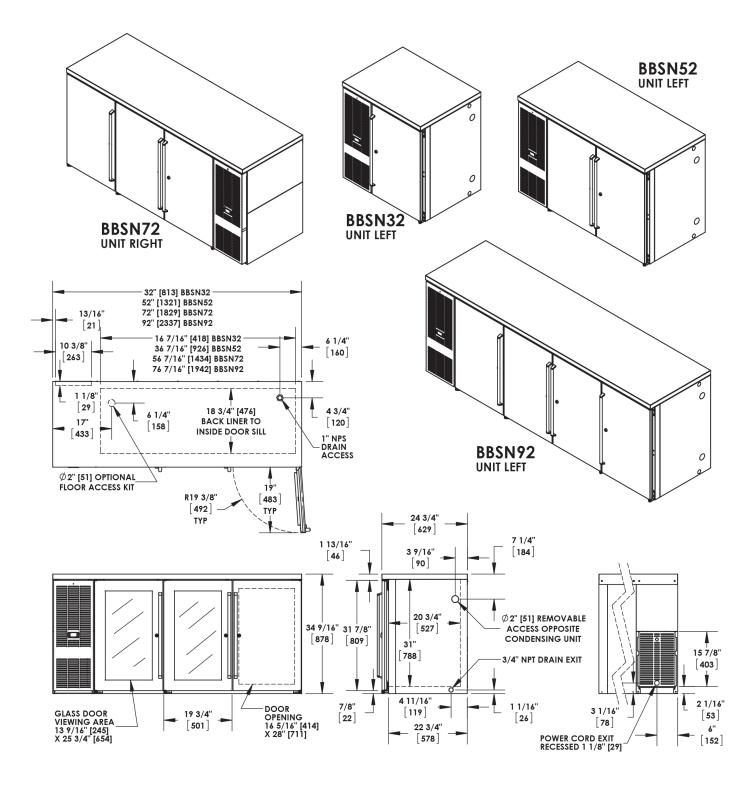
3

BBSN72\*\*L

#### **PRODUCT SPECIFICATION SHEETS** <br/> Refrigerated Cabinets



Note: Open floor drain not provided on models intended for non-packaged food.



#### **California Prop 65 Notice:**

**WARNING:** The materials used in this product may contain chemicals known to the State of California to cause cancer and birth defects or other reproductive harm, For more information go to www.P65Warnings.ca.gov.

Form No. 95177 Rev. 12.18.2018

4



#### Perlick - TS12BLW

Item: 4 Qty: 1 Category: Underbar Blender Station

#### Plumbing

Hot Water 0.375" Conn., 13" AFF Cold Water 0.375" Conn., 13" AFF Indirect Drain 1.5" Conn., 21" AFF

#### Electrical

Remarks -

#### HVAC

Remarks -

#### Equipment

Remarks -

#### Refrigeration

Remarks -

#### **PRODUCT SPECIFICATION SHEETS Underbar** Sinks



4

UNDERBAR SINKS 12" BLENDER STATION WITH SINK



JOB	
AREA	
ITEM NO.	
TENINO.	
MODEL NO.	

MODELS		
TS Series TSD Series		
TS12BLW	TSD12BLW	



#### **Perlick Features**

- Deep drawn stainless steel bowl.
- NSF listed, commercial grade hot/cold water faucet (must be ordered separately).
- Underside is sound-deadened.
- Convenient front-mounted shelf with access hole for electrical cord.
- Stainless steel legs install without tools and have "Rust Free" Thermoplastic feet.

Form No. BL01 Rev. 10.21.2016

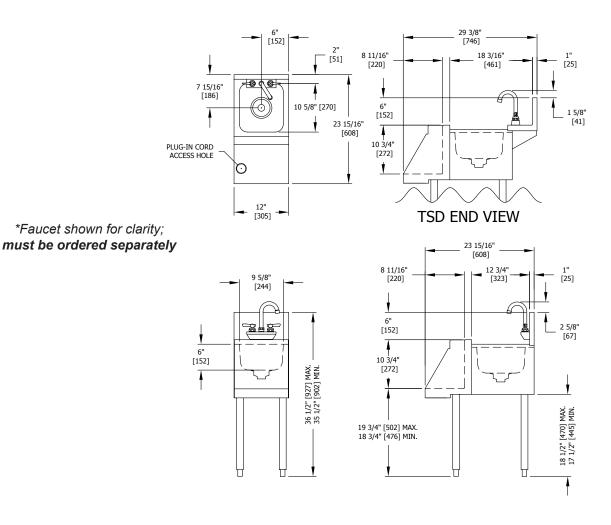
#### **PRODUCT SPECIFICATION SHEETS** <br/> Underbar Sinks



4

#### UNDERBAR SINKS 12" BLENDER STATION WITH SINK

MODEL NOS.	TS(D)12BLW
LENGTH IN. (mm)	12″ (305)
SHIP WT. lbs. (kg)	45 (20)
TOP & SHELF	Stainless steel. Shelf includes access hole for plug-in cord
<b>BACK &amp; BOTTOM</b>	Stainless steel
BACKSPLASH	Stainless steel 6" high (4" high optional) with 1" return at top, mechanically fastened and sealed with steel support brackets. <b>TSD Series:</b> Stainless steel rear deck.
LEGS	1-5/8" tubular, stainless steel with 1" adjustable thermoplastic foot.
BOWL	Stainless steel with sound deadening. All horizontal and vertical edges 1-3/4" radius with balled corners. Furnished with 1-1/2" stainless steel drain socket and duo-strainer. 10-5/8" x 9-5/8" x 6" deep.
WATER FAUCET	Chrome plated, hot and cold, goose-neck faucet. Heavy-duty all brass construction. <i>Must be ordered separately</i> . Lead free Faucet also available.
PLUMBING	Drain-connection- 1-1/2" NPS Male. Hot and cold water connection: <b>TS Series:</b> 3/8" O.D. copper supply tubes. <b>TSD Series:</b> 1/2" IPS shanks and nuts.
ELECTRIC	Duplex outlet included, but not installed.



Form No. BL01 Rev. 10.21.2016

## Perlick - TS18



#### Perlick - TS18

Item: 5 Qty: 1 Category: Underbar Fillers & Drainboards

#### Plumbing

Indirect Drain 1.5" Conn., 26" AFF

#### Electrical

Remarks -

#### HVAC

Remarks -

#### Equipment

Remarks -

#### Refrigeration

Remarks -

# **DRAINBOARDS** TS and TSD SERIES



•

٠

٠

**Perlick Features** 

5

MODELS TS Series	MODELS TSD Series
□ TS12*	□ TSD12*
□ TS18*	□ TSD18*
□ TS24	□ TSD24
□ TS30	□ TSD30
□ TS36	□ TSD36
□ TS42	□ TSD42
□ TS48	□ TSD48

\* Available in 1" increments from 13" to 23"



Embossed stainless steel drainboard

Stainless steel legs install without tools

and have "Rust Free" Thermoplastic feet

Screw-in legs for fast installation







Form No.DB01 Rev. 01.16.2012

8300 West Good Hope Road • Milwaukee, WI 53223 • Phone 414.353.7060 • Fax 414.353.7069 Toll Free 800.558.5592 • E-Mail perlick@perlick.com • www.perlick.com

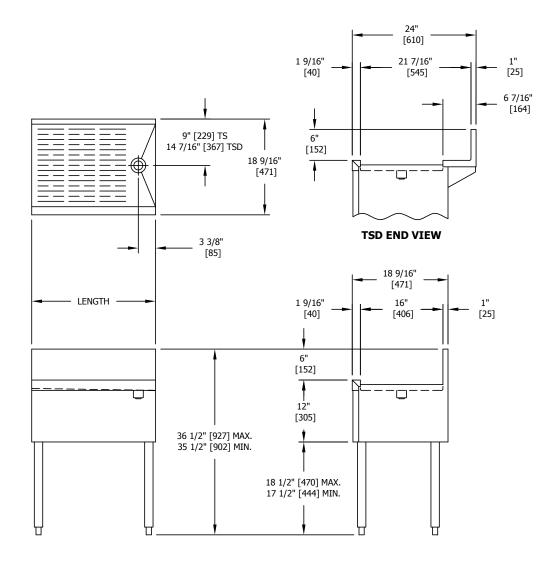
Page 13

## **Size and Specifications**

Drainboards - TS and TSD Series

Job	
Area	
Item No.	
Model No.	

MODEL NOS.	TS(D)12	TS(D)18	TS(D)24	TS(D)30	TS(D)36	TS(D)42	TS(D)48
LENGTH IN. (mm)	12" (305)	18" (457)	24" (610)	30" (914)	36" (914)	42" (1067)	48" (1219)
SHIP WT. lbs. (kg)	35 (16)	40 (18)	45 (20)	50 (23)	60 (27)	90 (41)	115 (52)
FRONT & SIDES	Stainless steel						
BACKSPLASH	General and TS Series: Stainless steel 6" high (4" optional) with 1" return at top, mechanically fastened and sealed to top with steel support brackets TSD Series: Stainless steel rear deck						
BACK	Galvanized steel						
DRAINBOARD	Embossed stainless steel, 16" deep front to back. All horiztonal and vertical edges 1/4" radius with balled corners. Underside reinforced with welded brackets. Stainless steel drain socket.						
LEGS	1-5/8" tubular, stainless steel with 1" adjustable thermoplastic foot						
PLUMBING	Drain connection- 1-1/2" NPS male						



Form No. DB01 Rev. 01.16.2012



8300 West Good Hope Road • Milwaukee, WI 53223 • Phone 414.353.7060 • Fax 414.353.7069 Toll Free 800.558.5592 • E-Mail perlick@perlick.com • www.perlick.com

Perlick is committed to continuous improvement. Therefore, we reserve the right to change specifications without prior notice

(NSF.

### Perlick - TS24IC-EC10

7



#### Perlick - TS24IC-EC10

Item: 7 Qty: 1 Category: Underbar Ice Chest

#### Plumbing

Indirect Drain 0.5" Conn., 8" AFF

#### Electrical

Remarks -

#### HVAC

Remarks -

#### Equipment

Remarks -

#### Refrigeration

Remarks -

#### **PRODUCT SPECIFICATION SHEETS** Ice Chests



7

ICE CHESTS EXTRA CAPACITY WITH COLD PLATE



JOB	
AREA	
ITEM NO.	
MODEL NO.	

MODELS				
TS Series	TSD Series			
TS24IC-EC10	TSD24IC-EC10			
TS30IC-EC10	TSD30IC-EC10			
TS36IC-EC10	TSD36IC-EC10			



Covers sold separately

#### **Features**

- Dent-resistent ABS top ledge
- Stainless steel legs install without tools and have rust-free thermoplastic feet

Form No. IC05-2 Rev. 02.24.2014

#### **PRODUCT SPECIFICATION SHEETS** Ice Chests

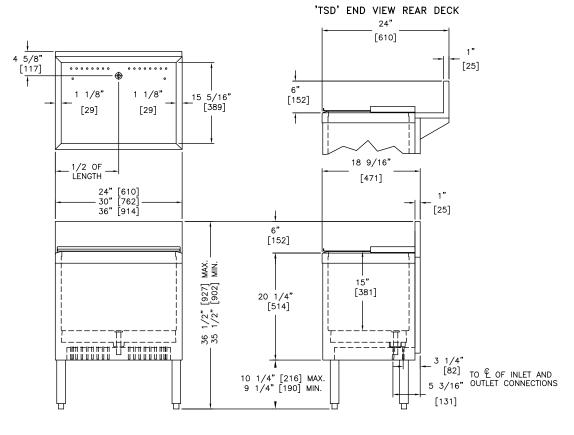


7

#### ICE CHESTS EXTRA CAPACITY WITH COLD PLATE

MODEL NOS.	TS(D)24IC-EC10	TS(D)30IC-EC10	TS(D)36IC-EC10		
LENGTH, INCHES (mm)	24 (610)	30 (762)	36 (914)		
ICE CAPACITY, LBS. (kg)	75 (34)	95 (43.1)	115 (52.2)		
SHIP WEIGHT, LBS. (kg)	100 (45.4)	110 (49.9)	120 (54.4)		
FRONT & SIDES	Stainless steel, top rim ABS				
BACKSPLASH	Stainless steel, 6" high with 1" re with steel support brackets	Stainless steel, 6" high with 1" return at top, mechanically fastened and sealed to ice chest top with steel support brackets			
BACK & BOTTOM	Galvanized steel				
INTERIOR	Stainless steel with 1/4" radius corners, welded and sealed with non-exposed cold plate. Interiors can be divided with freestanding ice dividers.				
INSULATION	Foamed-in-place polyurethane				
LEGS (optional)	1-5/8" tubular, stainless steel with 1" adjustable thermoplastic foot.				
PLUMBING	Drain connection – 1/2" NPS male				
COLD PLATE	Cast aluminum plate concealed under ice chest liner. Cold plate has two full-length circuits and 8 half-length circuits. Connections 5/16" O.D. stainless steel tubing with swagged end to accept standard 1/4" I.D. beverage tubing				
OPERATING SPECIFICATIONS	Each full circuit will deliver four 6 oz. drinks per minute at 40° continuously, or 40 oz. every three minutes in a single draw (flow rate 2 oz./sec, 75° ambient, 75° degree product)				
ACCESSORIES	Covers, bottle well and cover kits, condiment trays, soda chases				

Note: Covers not included.



Form No. IC05-2 Rev. 02.24.2014

#### Perlick - TS12LS

8

Item: 8 Qty: 1 Category: Underbar Liquor Display

#### Electrical

Remarks -

#### Plumbing

Remarks -

#### HVAC

Remarks -

#### Equipment

Remarks -

#### Refrigeration

Remarks -



8

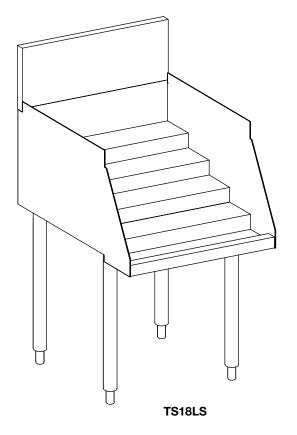
# **STORAGE BINS FOR LIQUOR**

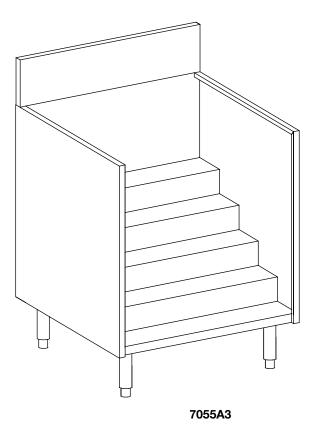
### **Perlick Features**

 Solid stainless steel steps without gaps.

## MODEL NOS.

TS12LS
TS18LS
TS24LS
7055A3







8300 West Good Hope Road • Milwaukee, WI 53223 • Phone 414-353-7060 • Fax 414-353-7069 Toll Free 800-558-5592 • E-Mail: Perlick@Perlick.com • www.Perlick.com

TS12LS

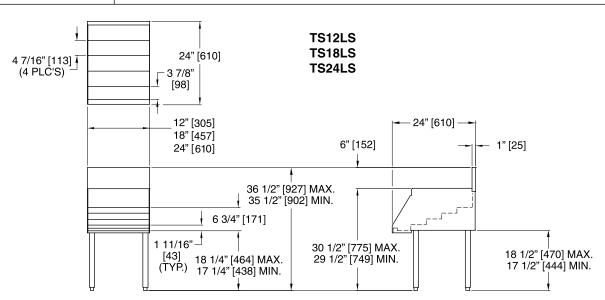
NSF

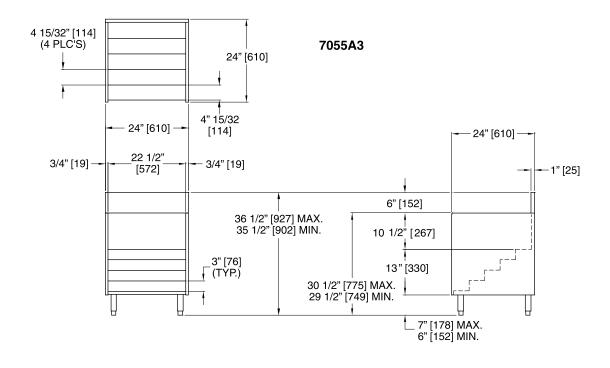
8

## Sizes and Specifications Storage Bins for Liquor

Job \_\_\_\_\_ Area \_\_\_\_\_ Item No. \_\_\_\_\_ Model No.

MODEL NOS.	TS12LS	TS18LS	TS24LS	7055A3		
Length Ins. (mm)	12" (305)	18" (457)	24" (610)	24" (610)		
Ship wt lbs. (kg)	30 (14)	35 (16)	40 (18)	40 (18)		
general PARTS	Sainless steel.	Sainless steel.				
Backsplash		Stainless steel 6" high (4" high optional) with 1" return at top, mechanically fastened and sealed with steel support brackets.				
Legs	Models TS12LS, TS12 plastic foot.	<b>Models TS12LS, TS18LS and TS24LS</b> : 15/8" tubular, stainless steel with 1" adjustable thermo- plastic foot.				
	Model 7055A3: 15/8" t	Model 7055A3: 15/8" tubular, stainless steel with 1" adjustable stainless steel foot.				







8300 West Good Hope Road • Milwaukee, WI 53223 • Phone 414-353-7060 • Fax 414-353-7069 Toll Free 800-558-5592 • E-Mail: Perlick@Perlick.com • www.Perlick.com

Perlick is committed to continuous improvement.	
Therefore, we reserve the right to change specifications without prior no	tice.

Page 20

### Perlick - TS12HSN

9



#### Perlick - TS12HSN

Item: 9 Qty: 1 Category: Underbar Handsink

#### Plumbing

Hot Water 0.375" Conn., 13" AFF Cold Water 0.375" Conn., 13" AFF Indirect Drain 1.5" Conn., 17" AFF

#### Electrical

Remarks -

#### HVAC

Remarks -

#### Equipment

Remarks -

#### Refrigeration

Remarks -

#### **PRODUCT SPECIFICATION SHEETS** Underbar Sinks



#### **Features**

9

- Deep drawn stainless steel bowl
- NSF listed, commercial grade hot/cold water faucet (must be ordered separately)
- 16 oz. pump soap dispenser
- Underside is sound-deadening
- Stainless steel legs install without tools and have rust-free thermoplastic feet

Form No. SK07 Rev. 10.21.2016

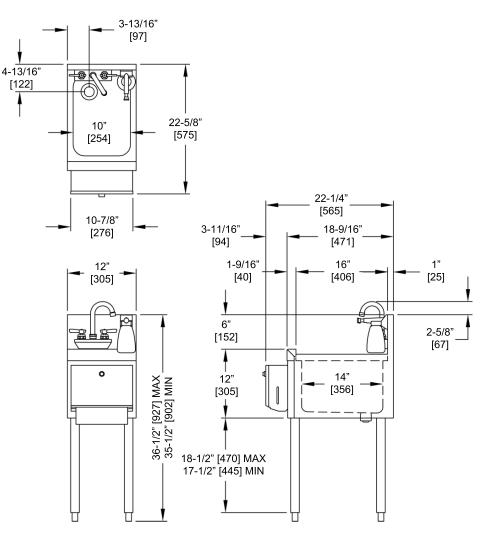
#### **PRODUCT SPECIFICATION SHEETS** <br/> Underbar Sinks



9

UNDERBAR SINKS SINGLE TANK/STAINLESS STEEL BOWL

MODEL NO.	TS12HSN	
LENGTH, INCHES (mm)	12 (305)	
SHIP WEIGHT, LBS. (kg)	50 (23)	
TOP & SIDES	Stainless steel	
BACK & BOTTOM	Stainless steel	
BACKSPLASH	Stainless steel 6" high (4" high optional) with 1" return at the top, mechanically fastened and sealed to hand sink top with steel support brackets	
LEGS	1-5/8" tubular, stainless steel with 1" adjustable thermoplastic feet	
BOWL	Stainless steel, 10"x14"x9-1/4" deep. All horizontal and vertical edges 1-1/2" radius with balled corners. Furnished with 1-1/2" stainless steel drain socket. 8-1/2" standpipe. Sound deadening underside.	
WATER FAUCET	Hot and cold, heavy-duty all brass construction, chrome plated goose neck swing spout faucet. <b>Must be ordered separately.</b> Lead-free faucet also available.	
PLUMBING	Drain connection: 1-1/2" NPS male. Hot and cold water connection	



Faucet shown for clarity. Must be ordered separately.

Form No. SK07 Rev. 10.21.2016

PERLICK CORPORATION 8300 W. Good Hope Rd., Milwaukee, WI 53223 • 800.558.5592 • perlick.com

Perlick

## Perlick - TS53C



#### Perlick - TS53C

Item: 10 Qty: 1 Category: Underbar Sink

#### Plumbing

Hot Water 0.375" Conn., 13" AFF Cold Water 0.375" Conn., 13" AFF Indirect Drain (1) 1.5" Conn., 26" AFF Indirect Drain (2) 1.5" Conn., 17" AFF Indirect Drain (3) 1.5" Conn., 17" AFF

#### Electrical

Remarks -

#### HVAC

Remarks -

#### Equipment

Remarks -

#### Refrigeration

Remarks -

#### **PRODUCT SPECIFICATION SHEETS •** Underbar Sinks



UNDERBAR SINKS THREE TANK, STAINLESS STEEL BOWL



JOB	
AREA	
ITEM NO.	
MODEL NO.	

MODELS			
TS Series	TSD Series		
TS33C	TSD33C		
TS43R	TSD43R		
TS43L	TSD43L		
TS53C	TSD53C		
TS63C	TSD63C		
TS73C	TSD73C		
TS83C	TSD83C		



#### Features

- Deep drawn stainless steel bowls
- NSF listed, commercial grade hot/cold water faucet (must be ordered separately)
- Embossed stainless steel drainboard
- Underside is sound-deadening
- Stainless steel legs install without tools and have rust-free thermoplastic feet

10

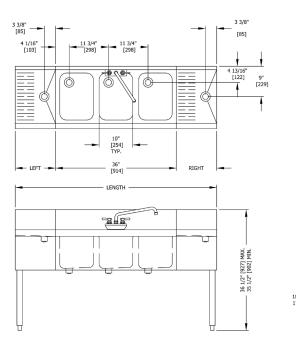
Form No. SK04 Rev. 10.21.2016

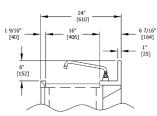
#### **PRODUCT SPECIFICATION SHEETS >** Underbar Sinks



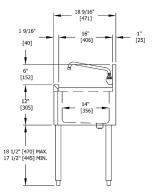
#### UNDERBAR SINKS THREE TANK, STAINLESS STEEL BOWL

MODEL NOS.	TS(D)33C	TS(D)43R	TS(D)43L	TS(D)53C	TS(D)63C	TS(D)73C	TS(D)83C
LENGTH, INCHES (mm)	36 (914)	48 (1219)	48 (1219)	60 (1524)	72 (1829)	84 (2134)	96 (2438)
SHIP WEIGHT, LBS. (kg)	95 (43)	115 (52)	115 (52)	125 (57)	145 (66)	160 (73)	195 (88)
DRAINBOARD LOCATIONS	N/A	Left	Right	Left/Right	Left/Right	Left/Right	Left/Right
DRAINBOARD LENGTHS, INCHES (mm)	N/A	12 (305)/NA	NA/12 (305)	12 (305) each side	18 (458) each side	24 (610) each side	30 (762) each side
FRONT & SIDES	Stainless stee	el					
BACK & BOTTOM	Stainless stee	el					
BACKSPLASH	Stainless steel 6" high (4" high optional) with 1" return at the top, mechanically fastened and sealed to hand sink top with steel support brackets <b>TSD Series:</b> Stainless steel rear deck						
LEGS	1-5/8" tubular, stainless steel with 1" adjustable thermoplastic feet						
DRAINBOARD	Embossed stainless steel, 16" deep front to back with 1-1/2" stainless steel drain socket. All horizontal and vertical edges 1/4" radius with balled corners. Sound deadening underside reinforced with welded brackets.						
BOWLS	Stainless steel, 10"x14"x9-1/4" deep. All horizontal and vertical edges 1-1/2" radius with balled corners. Furnished with 1-1/2" stainless steel drain socket. 8-1/2" standpipe.						
WATER FAUCET	Hot and cold, heavy-duty all brass construction, chrome plated 10" swing spout faucet. <b>Must be</b> ordered separately.						
PLUMBING	Drain connection: 1-1/2" NPS male. Hot and cold water connection <b>TS Series:</b> 3/8" copper supply tubes <b>TSD Series:</b> 1/2" IPS shanks and nuts						
OPTIONAL ACCESSORIES	Wall faucet with 10" swing spout, also available lead-free; deck faucet with 10" swing spout, also available lead-free, drain connection kit, wet waste pan (drains into standpipe)			pout, also			





TSD END VIEW



Faucet shown for clarity. Must be ordered separately.

Form No. SK04 Rev. 10.21.2016

## Perlick - TS24IC-EC10



#### Perlick - TS24IC-EC10

Item: 11 Qty: 1 Category: Underbar Ice Chest

#### Plumbing

Indirect Drain 0.5" Conn., 8" AFF

#### Electrical

Remarks -

#### HVAC

Remarks -

#### Equipment

Remarks -

#### Refrigeration

Remarks -

#### **PRODUCT SPECIFICATION SHEETS** Ice Chests





JOB	
AREA	
ITEM NO.	
MODEL NO.	

MODELS				
TS Series	TSD Series			
TS24IC-EC10	TSD24IC-EC10			
TS30IC-EC10	TSD30IC-EC10			
TS36IC-EC10	TSD36IC-EC10			



Covers sold separately

#### **Features**

- Dent-resistent ABS top ledge
- Stainless steel legs install without tools and have rust-free thermoplastic feet

Form No. IC05-2 Rev. 02.24.2014

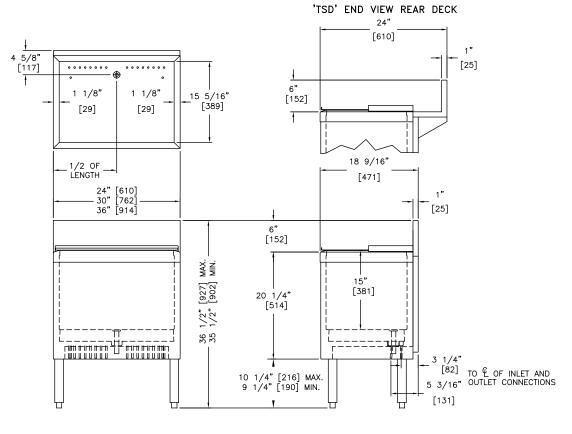
#### **PRODUCT SPECIFICATION SHEETS** Ice Chests



#### ICE CHESTS EXTRA CAPACITY WITH COLD PLATE

MODEL NOS.	TS(D)24IC-EC10	TS(D)30IC-EC10	TS(D)36IC-EC10	
LENGTH, INCHES (mm)	24 (610)	30 (762)	36 (914)	
ICE CAPACITY, LBS. (kg)	75 (34)	95 (43.1)	115 (52.2)	
SHIP WEIGHT, LBS. (kg)	100 (45.4)	110 (49.9)	120 (54.4)	
FRONT & SIDES	Stainless steel, top rim ABS			
BACKSPLASH	Stainless steel, 6" high with 1" return at top, mechanically fastened and sealed to ice chest top with steel support brackets			
BACK & BOTTOM	Galvanized steel			
INTERIOR	Stainless steel with 1/4" radius corners, welded and sealed with non-exposed cold plate. Interiors can be divided with freestanding ice dividers.			
INSULATION	Foamed-in-place polyurethane			
LEGS (optional)	1-5/8" tubular, stainless steel with 1" adjustable thermoplastic foot.			
PLUMBING	Drain connection – 1/2" NPS male			
COLD PLATE	Cast aluminum plate concealed under ice chest liner. Cold plate has two full-length circuits and 8 half-length circuits. Connections 5/16" O.D. stainless steel tubing with swagged end to accept standard 1/4" I.D. beverage tubing			
OPERATING SPECIFICATIONS	Each full circuit will deliver four 6 oz. drinks per minute at 40° continuously, or 40 oz. every three minutes in a single draw (flow rate 2 oz./sec, 75° ambient, 75° degree product)			
ACCESSORIES	Covers, bottle well and cover kits, condiment trays, soda chases			

Note: Covers not included.



Form No. IC05-2 Rev. 02.24.2014

#### Perlick - TS24LS

Item: 13 Qty: 1 Category: Underbar Liquor Display

#### Electrical

Remarks -

#### Plumbing

Remarks -

#### HVAC

Remarks -

#### Equipment

Remarks -

#### Refrigeration

Remarks -



13

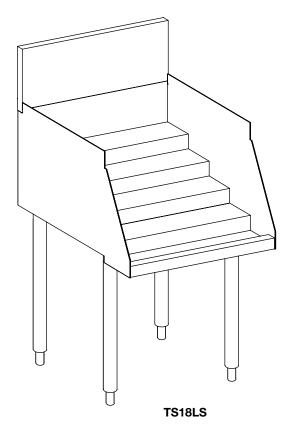
# **STORAGE BINS FOR LIQUOR**

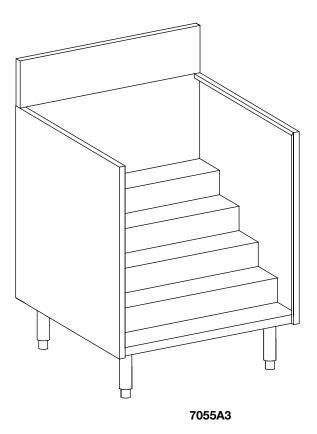
### **Perlick Features**

• Solid stainless steel steps without gaps.

## **MODEL NOS.**

TS12LS
TS18LS
TS24LS
7055A3







8300 West Good Hope Road • Milwaukee, WI 53223 • Phone 414-353-7060 • Fax 414-353-7069 Toll Free 800-558-5592 • E-Mail: Perlick@Perlick.com • www.Perlick.com

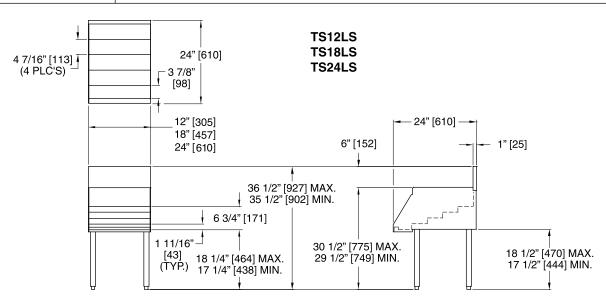
NSF

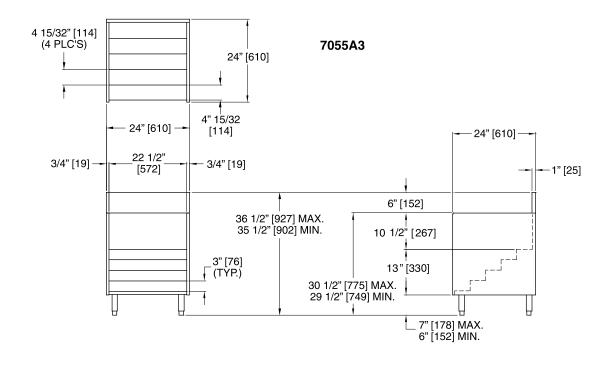
13

## Sizes and Specifications Storage Bins for Liquor

Job \_\_\_\_\_ Area \_\_\_\_\_ Item No. \_\_\_\_\_ Model No.

MODEL NOS.	TS12LS	TS18LS	TS24LS	7055A3	
Length Ins. (mm)	12" (305)	18" (457)	24" (610)	24" (610)	
Ship wt lbs. (kg)	30 (14)	35 (16)	40 (18)	40 (18)	
general PARTS	Sainless steel.	Sainless steel.			
Backsplash		Stainless steel 6" high (4" high optional) with 1" return at top, mechanically fastened and sealed with steel support brackets.			
Legs	Models TS12LS, TS18 plastic foot.	<b>Models TS12LS, TS18LS and TS24LS</b> : 15/8" tubular, stainless steel with 1" adjustable thermo- plastic foot.			
	Model 7055A3: 15/8" t	Model 7055A3: 15/8" tubular, stainless steel with 1" adjustable stainless steel foot.			







8300 West Good Hope Road • Milwaukee, WI 53223 • Phone 414-353-7060 • Fax 414-353-7069 Toll Free 800-558-5592 • E-Mail: Perlick@Perlick.com • www.Perlick.com

Page 32

### Perlick - TS14BLW



#### Perlick - TS14BLW

Item: 14 Qty: 1 Category: Underbar Blender Station

#### Plumbing

Hot Water 0.375" Conn., 13" AFF Cold Water 0.375" Conn., 13" AFF Indirect Drain 1.5" Conn., 21" AFF

#### Electrical

Remarks -

#### HVAC

Remarks -

#### Equipment

Remarks -

### Refrigeration

Remarks -

#### **PRODUCT SPECIFICATION SHEETS •** Underbar Sinks



UNDERBAR SINKS 14" BLENDER STATION WITH SINK



JOB	
AREA	
ITEM NO.	
MODEL NO.	

MODELS			
TS Series TSD Series			
TS14BLW	TSD14BLW		



#### **Perlick Features**

- Deep drawn stainless steel bowl.
- NSF listed, commercial grade hot/cold water faucet (must be ordered separately).
- Underside is sound-deadened.
- Convenient front-mounted shelf with access hole for electrical cord.
- Stainless steel legs install without tools and have "Rust Free" Thermoplastic feet.

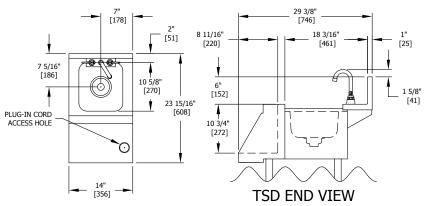
Form No. BL02 Rev. 10.21.2016

#### **PRODUCT SPECIFICATION SHEETS** <br/> Underbar Sinks

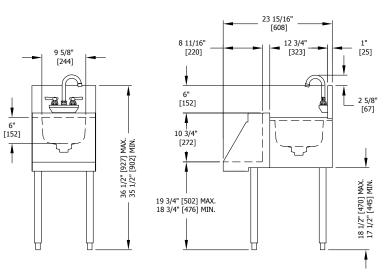


#### UNDERBAR SINKS 14" BLENDER STATION WITH SINK

MODEL NOS.	TS(D)14BLW		
LENGTH IN. (mm)	14" (356)		
SHIP WT. lbs. (kg)	55 (25)		
TOP & SHELF	Stainless steel. Shelf includes access hole for plug-in cord		
<b>BACK &amp; BOTTOM</b>	Stainless steel		
BACKSPLASH	Stainless steel 6" high (4" high optional) with 1" return at top, mechanically fastened and sealed with steel support brackets. <b>TSD Series:</b> Stainless steel rear deck.		
LEGS	1-5/8" tubular, stainless steel with 1" adjustable thermoplastic foot.		
BOWL	Stainless steel with sound deadening. All horizontal and vertical edges 1-3/4" radius with balled corners. Furnished with 1-1/2" stainless steel drain socket and duo-strainer. 10-5/8" x 9-5/8" x 6" deep.		
WATER FAUCET	Chrome plated, hot and cold, goose-neck faucet. Heavy-duty all brass construction. <i>Must be ordered separately</i> . Lead free faucet also available.		
PLUMBING	Drain-connection- 1-1/2" NPS Male. Hot and cold water connection: <b>TS Series:</b> 3/8" O.D. copper supply tubes. <b>TSD Series:</b> 1/2" IPS shanks and nuts.		
ELECTRIC	Duplex outlet included, but not installed.		







Form No. BL02 Rev. 10.21.2016

#### Perlick - MBV05

Item: 15 Qty: 1 Category: Underbar Modular Bar Die

#### Electrical

Remarks -

#### Plumbing

Remarks -

#### HVAC

Remarks -

#### Equipment

Remarks -

#### Refrigeration

Remarks -

# **MODULAR BAR SYSTEM**

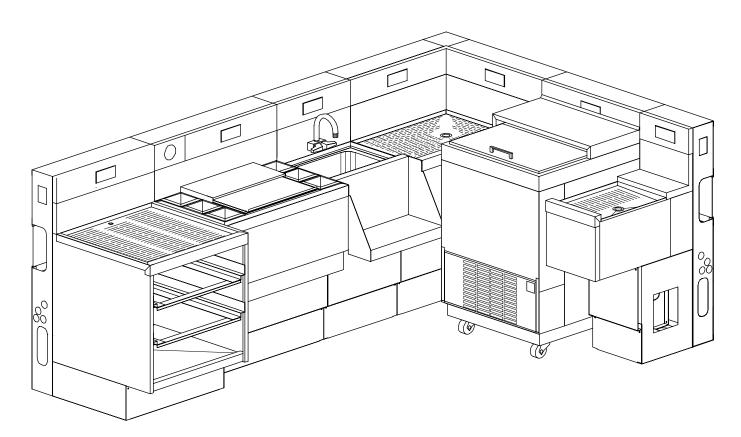
### **Perlick Features**

15

- Pre-engineered sections up to 8<sup>1</sup>/<sub>2</sub> feet assures exact fit, eliminates on-site adjustments.
- All metal construction conceals beverage and utility lines.
- Interior finish panel is adjustable for sealing to the floor.
- Set-in-place beverage line chase eliminates damage to insulated beverage lines.
- Bar front panels are easily removed for quick access to all utilities and beverage lines.
- Bar top and front panels can be prefabricated to reduce on-site millwork costs.
- Factory-installed faucets and drain sockets.
- Optional electrical outlets and fluorescent lighting.



MBS Style





8300 West Good Hope Road • Milwaukee, WI 53223 • Phone 414-353-7060 • Fax 414-353-7069 Toll Free 800-558-5592 • E-Mail: Perlick@Perlick.com • www.Perlick.com

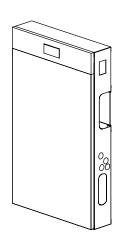
Page 37

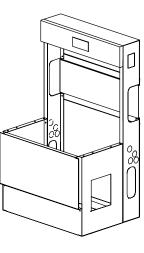
## Sizes and Specifications Modular Bar System

15

Job\_\_\_\_\_ Area \_\_\_\_\_ Item No. \_\_ Model No.

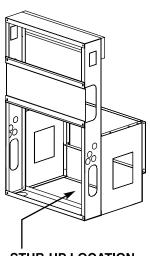
MODEL NOS.		MBS			
GENERAL	Structure:	Configured to the exact size and shape of underbar equipment, freestanding cabinets and			
		openings, as specified.			
	Chase:	An 8" x 3 <sup>1</sup> / <sub>2</sub> " beverage line chase runs the entire length of structure to include corners.			
Millwork:		By others			
MECHANICAL	Utility Lines:	Dedicated chase locations for hot/cold water supply lines, beverage line conduits, and electrical			
		conduit (accessible from customer's side of the bar.) This chase is accessible from the floor and			
		runs the entire length of the bar.			
	Floor Drains:	Locate floor drains directly below workboard equipment. The number of floor drains will vary			
		depending on the bar layout and local codes.			
UTILITY	Utilities:	A five inch (5") bar die behind the equipment, provides room for trunk lines, soda lines,			
		lumbing, electrical, etc. to travel vertically or horizontally within the bar structure.			
		Connections can be made from the front of the bar when panels are removed.			
	Plumbing and	All water service and waste connections can be made from the customer's side of the bar			
	Electrical	(decorative front panel removed). Local codes dictate installation (by others). All electrical			
		equirements such as receptacle to blenders, washers, coolers, soda guns, lights, etc. are by			
		others. Plug-in flourescent lighting is optional. Note: All Plumbing and Electrical must be			
		installed in compliance with local codes.			
	Electrical	Electrical cutouts with solid cover included in top filler strip of each section. One cutout included			
	Cutouts	in sections up to 30". Sections over 30" include two cutouts			
MODULAR Cabinet Base Cabinet-style bases are used for underbar equipment which is typic		Cabinet-style bases are used for underbar equipment which is typically mounted on 6" legs. It is			
DESCRIPTION		not advisable to locate stub-ups under cabinet bases.			
	Pedestal Base	Pedestal bases are used for equipment which is normally mounted on 18" legs.			
		Note: Plumbing and Electrical stub-ups should be located underneath pedestal bases.			
	Flat Wall	Flat walls are placed in sections where free-standing equipment will be located or to create an			
		open space.			



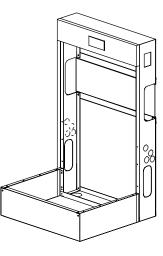


FLAT WALL

PEDESTAL BASE



STUB-UP LOCATION IN PEDESTAL BASE



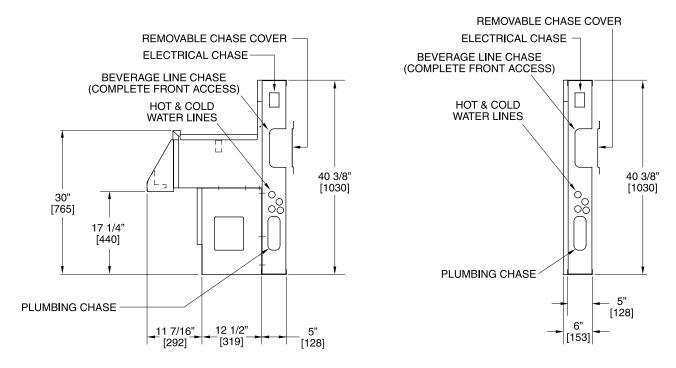
**CABINET BASE** 



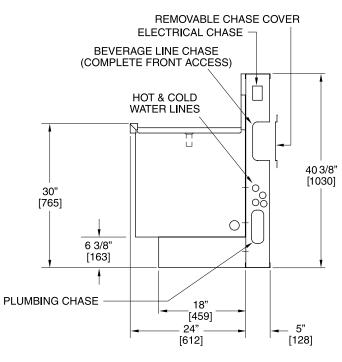
8300 West Good Hope Road • Milwaukee, WI 53223 • Phone 414-353-7060 • Fax 414-353-7069 Toll Free 800-558-5592 • E-Mail: Perlick@Perlick.com • www.Perlick.com

Perlick is committed to continuous improvement. Therefore, we reserve the right to change specifications without prior notice.

## Sizes and Specifications Modular Bar End Views



PEDESTAL BASE END VIEW



FLAT WALL END VIEW

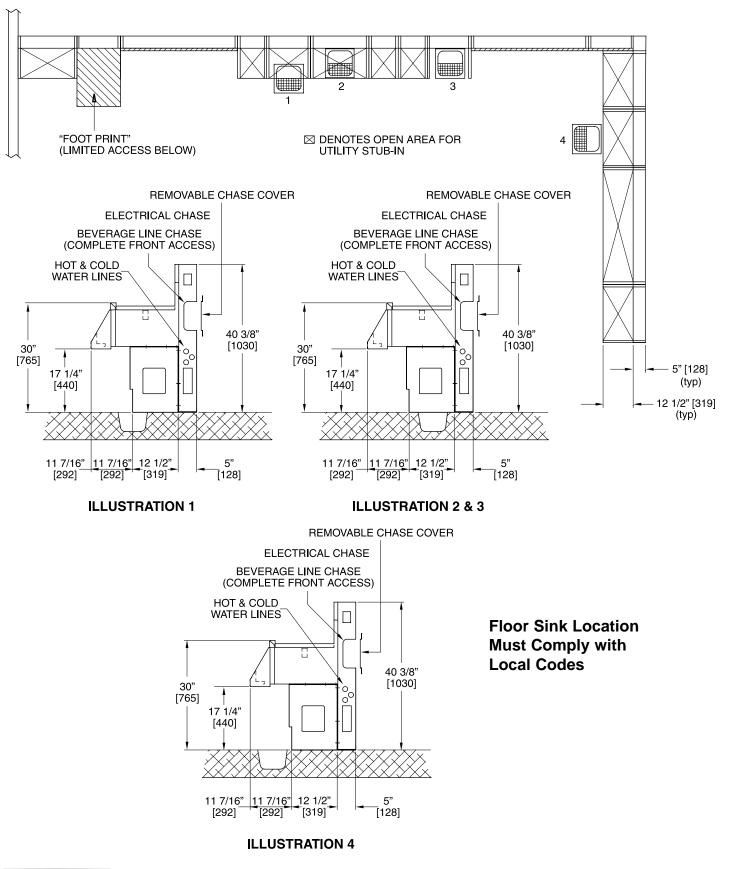
#### **CABINET BASE END VIEW**



8300 West Good Hope Road • Milwaukee, WI 53223 • Phone 414-353-7060 • Fax 414-353-7069 Toll Free 800-558-5592 • E-Mail: Perlick@Perlick.com • www.Perlick.com

Perlick is committed to continuous improvement. Therefore, we reserve the right to change specifications without prior notice.

## Sizes and Specifications Floor Sink Location





8300 West Good Hope Road • Milwaukee, WI 53223 • Phone 414-353-7060 • Fax 414-353-7069 Toll Free 800-558-5592 • E-Mail: Perlick@Perlick.com • www.Perlick.com

Perlick is committed to continuous improvement. Therefore, we reserve the right to change specifications without prior notice. Form No. 080100 Rev. 1.16.03

MBV05

## Victory - VERSA-1D-GD-HC



#### Victory - VERSA-1D-GD-HC

Item: 16 Qty: 1 Category: Refrigerator, Reach-In

#### Electrical

2.7 Amps, 1/4 HP, 115 Volts, 1 Ph, 60 Hz, 78" AFF, 78" ACH Remarks -

#### Plumbing

Remarks -

#### HVAC

Remarks -

#### Equipment

Remarks -

#### Refrigeration

Remarks -

\_\_\_ QTY: \_



PROJECT: \_ ITEM # \_ MODEL # \_\_\_

SIS #

AIA # \_

**CABINET CONSTRUCTION** Stainless Steel Front, Aluminum Interior

Field Reversible Doors

• Energy Efficient LED Lighting · Heavy Duty Epoxy Coated Shelves

REFRIGERATION

Environmental Concerns Hot Gas Condensate Evaporator

Between 36°F And 38°F

**Consistent Product Temperatures** 

6" Casters 8' Cord and Plug

**FEATURES** 

Snap-in, Magnetic Door Gasket(s) With A 2 Year Warranty

· Heavy Duty Cam Lift Hinges With Lifetime Warranty Stay-Open Door Feature For Easy Product Loading Required Clearance Is 12" Top, 3" Rear And 0" Sides

# VICTORY ELITE<sup>™</sup> TOP MOUNT REFRIGERATOR

## **VERSA-1D-GD-HC**

16





- **3 Year Parts & Labor Warranty** Plus An Additional 4 Year Compressor Warranty
- Exclusive 2 Year Warranty On Magnetic Door Gaskets
- Lifetime Warranty On Handles & Hinges (Parts Only)

#### **OPTIONS & ACCESSORIES**

- Stainless Steel Back Stainless Steel Exterior
- Stainless Steel Breaker (No charge at time of unit order) Tray Slides
- Seismic/Flanged Legs
  - Additional Shelves: Heavy Duty Epoxy Coated Chrome Plated Or Stainless Steel

Please verify qualifying units by visiting: www.energystar.gov/cfs

Refrigeration System Uses R-290 Refrigerant To Comply With All

Adaptive Defrost For Reduced Energy Consumption And More

Epoxy Coated Evaporator Coil, Located Out Of The Food Zone Refrigerator Capable Of Maintaining Product Temperature

- Stainless Steel Interior
- 6" Legs Or 3" Casters
- Remote Models\* (6" Legs Only) (Refrigerant must be specified at time of order, see note on back page)

#### 3779 Champion Blvd, Winston-Salem, NC 27105

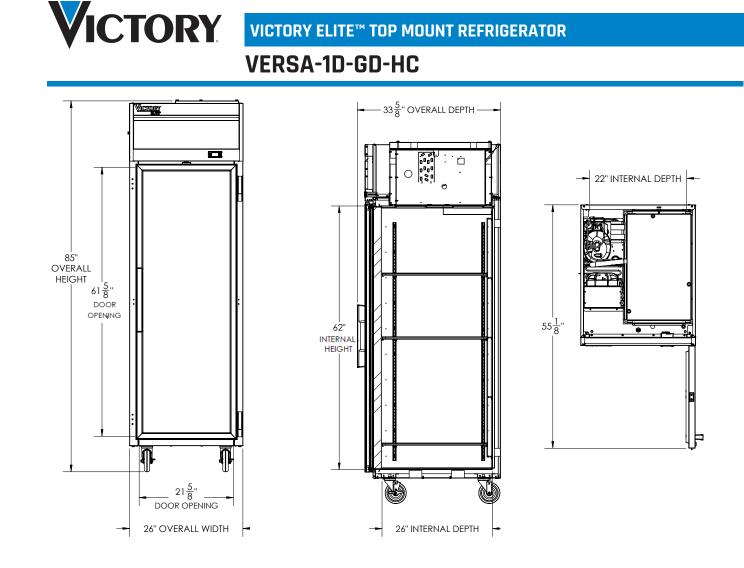
ph: (888) 845-9800 fax: (800) 253-5168

Sales@VictoryRefrigeration.com VictoryRefrigeration.com Rev. 3/23/20 Printed in U.S.A.

APPROVAL: \_ Page 42

\_ DATE: .

VERSA-1D-GD-HC



We reserve the right to change specifications and product design without notice. Such revisions do not entitle the buyer to corresponding changes, improvements, additions or replacements for previously purchased equipment. Dimensional tolerances +/- 1/4". Metric dimensions (MM)

12" Top and 3" rear clearance is	required
----------------------------------	----------

CHARACTERISTICS		ELECTRICAL DATA		SHIPPING DETAILS	
Net Capacity (cubic ft.)	21.66	Cabinet Voltage	115/60/1	Height	88″
Width, Overall (in.)	26″	Total Amperes	2.7	Width	33″
Depth, Overall (With Handle)	33 5/8″	NEMA Plug* (8' cord)	5-15P	Depth	41″
Height Overall (6" Casters)	85″	REFRIGERATION DATA		Crated Weight	356 lbs
Depth, Door Open 90°	55 1/8"	Condensing Unit Size, HP*	1/4	*NOTE: Remote units are field wired and comes with 6" legs. Refrigerant must be specified at time of order.	
Door Opening (in.)	21 5/8" x 61 5/8"	Refrigerant*	R290		
No. Of Doors/Shelves	1/3	Capacity (BTU/HR) (100°F/20°F)	1702		

3779 Champion Blvd, Winston-Salem, NC 27105 | ph: (888) 845-9800 | fax: (800) 253-5168

Sales@VictoryRefrigeration.com VictoryRefrigeration.com

Rev. 3/23/20 Printed in U.S.A.

an Ali Group Company



16

Page 43