

	LEGEND
	EXISTING PIPING, FIXTURES, ETC. TO REMAIN
	NEW PIPING, FIXTURES, ETC.
•	COLD WATER PIPING
••	HOT WATER PIPING
-••-	HOT WATER RETURN PIPING
	PLUMBING VENT PIPING
= SAN =	SANITARY PIPING (UNDERGROUND)
=ESAN=	EXISTING SANITARY PIPING (UNDERGROUND)
—ESAN—	EXISTING SANITARY PIPING
	FLOW DIRECTION WITHIN PIPE
1	CLEANOUT
<u> </u>	CLEANOUT DECK PLATE
→ ×	SHUT-OFF VALVE
→ ₩—	COMBINATION BALANCING & SHUT-OFF VALVE
ᢒ᠆ᠬ᠆ᢒ	PIPE CONNS. (BOTTOM; TOP 45 OR 90; PIPE UP)
*	PLUMBING FIXTURE IDENTIFICATION
VTR	VENT THRU ROOF
FD	FLOOR DRAIN
COWP	CLEAN OUT WALL PLATE
•	POINT OF CONNECTION
	PART PLAN, DETAIL, SECTION NUMBER DRAWING NUMBER SECTION IDENTIFICATION

PLUMBING FIXTURE SCHEDULE

MARK	DESCRIPTION		BRANCH SIZE			
MANN	DESCRIPTION	W	V	Н	С	
A1	WALL MOUNTED WATER CLOSET	4"	2"	_	1"	
A2	WALL MOUNTED WATER CLOSET (HANDICAPPED)	4"	2"	_	1 "	
B1	WALL MOUNTED LAVATORY (HANDICAPPED)	1-1/2"	1-1/2"	1/2"	1/2"	
C	URINAL — WALL MOUNTED	3"	2"	_	1/2"	
R	EXISTING FIXTURE TO REMAIN	_	_	_	_	
X	EXISTING FIXTURE TO BE REMOVED	_	_	_	-	

REMOVAL NOTES

- WORK TO BE PERFORMED AND NOT THE COMPLETE SCOPE OF DEMOLITION AND/OR REMOVAL WORK. IT SHALL BE THE RESPONSIBILITY OF THIS CONTRACTOR TO REMOVE ANY RELATED MECHANICAL DEVICES EVEN IF NOT SPECIFICALLY INDICATED TO BE REMOVED IN ORDER TO ACCOMMODATE NEW WORK. SCOPE OF REMOVAL SHOWN IS DIAGRAMMATIC ONLY AND INDICATES THE INTENT OF THE
- (2) REMOVE ALL PLUMBING EQUIPMENT, SPECIALTIES, DRAINS, CONTROLS, HANGERS, BASES, SUPPORTS, PIPING, VALVES, TUBING AND PLUMBING ACCESSORIES THAT ARE NOT INCORPORATED IN THE NEW LAYOUT.
- WHERE REMOVAL IS INDICATED OR IMPLIED OR NOT INCORPORATED IN THE NEW LAYOUT, THE ITEM ITSELF IS TO BE REMOVED COMPLETELY TOGETHER WITH ALL CONNECTING PIPING, SPECIALTIES, SUPPORTS, CONTROLS, ETC. CONNECTING PIPING IS TO BE REMOVED BACK TO MAINS WHERE THE ARE TO BE CAPPED OR DISCONNECTED. THIS INCLUDES ALL GAS, SANITARY, VENT, WATER, AND PUMP DISCHARGE PIPING. REFER TO DIVISION I OF SPECIFICATION FOR CUTTING AND PATCHING REQUIREMENTS.
- (4) WHERE EXISTING PIPING ENTERS INACCESSIBLE TRENCHES, TUNNELS, SHAFTS, WALLS AND CEILINGS INSIDE THE EXISTING BUILDING, IT SHALL BE CUT BACK AT LEAST 2" INTO SUCH
- INACCESSIBLE SPACES AND SHALL BE SUITABLY CAPPED AND SEALED BY THE CONTRACTOR. 5) THE CONTRACTOR SHALL EXERCISE NORMAL CAUTION TO PREVENT UNNECESSARY CUTTING AND DAMAGE TO THE EXISTING BUILDING. ANY EXCESSIVE DAMAGE AS DETERMINED BY THE OWNER SHALL BE REPAIRED AND PAID FOR BY THE CONTRACTOR CAUSING THE DAMAGE.

PREMISES, AND DISPOSED OF LEGALLY.

(S) all demolished equipment etc. except those items specifically requested by the OWNER SHALL BECOME THE CONTRACTORS PROPERTY, SHALL BE REMOVED FROM THE

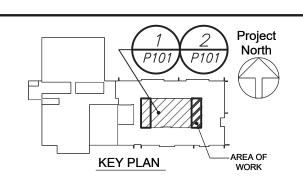


BARILE GALLAGHER & ASSOCIATES

CONSULTING ENGINEERS 39 MARBLE AVE PLEASANTVILLE, NY 10570 914.328.6060 GENERAL@BGA-ENG.com www.BGA-ENG.co

NY SED PROJECT CONTROL NO. 48-05-03-04-0-004-016

CONSTRUCTION DOCUMENTS

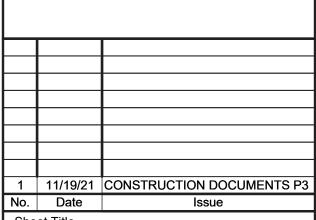


NOTE: ALL IDEAS, DESIGNS, ARRANGEMENTS AND PLANS INDICATED OR REPRESENTED BY THIS DRAWING ARE OWNED BY AND ARE THE PROPERTY OF KAEYER, GARMENT, & DAVIDSON ARCHITECTS, PC (KG&D), AND WERE CREATED FOR USE ON THIS PROJECT. NONE OF SUCH IDEAS, DESIGNS, ARRANGEMENTS OR PLANS SHALL BE USED BY OR DISCLOSED TO ANY PURPOSE WHATSOEVER WITHOUT THE WRITTEN PERMISSION OF (KG&D).

WRITTEN DIMENSIONS ON THIS DRAWING SHALL HAVE PRECEDENCE OVER SCALED DIMENSIONS. CONTRACTOR SHALL VERIFY ALL ACTUAL DIMENSIONS AND CONDITIONS ON THE JOB AND THE ARCHITECT MUST BE NOTIFIED OF ANY BE SUBMITTED TO THIS OFFICE FOR APPROVAL BEFORE PROCEEDING WITH

ALTERATIONS BY ANY PERSON, IN ANY WAY, OF ANY ITEM CONTAINED ON THIS DOCUMENT, UNLESS ACTING UNDER THE DIRECTION OF THE LICENCED ARCHITECT WHOSE PROFESSIONAL SEAL IS AFFIXED HERETO, IS A VIOLATION OF TITLE VII, SECT. 69.5 (b) OF NEW YORK STATE LAW. COPYRIGHT KAEYER, GARMENT + DAVIDSON ARCHITECTS & ENGINEERS, PC ALL RIGHTS RESERVED.

Professional Seal



FIRST AND SECOND FLOOR REMOVAL PLANS

	Job No.	Date		
	2020-1051	01/14/2021		
	Scale	Drawn / Checked		
	AS NOTED	BGA/BGA		
		·		

P101

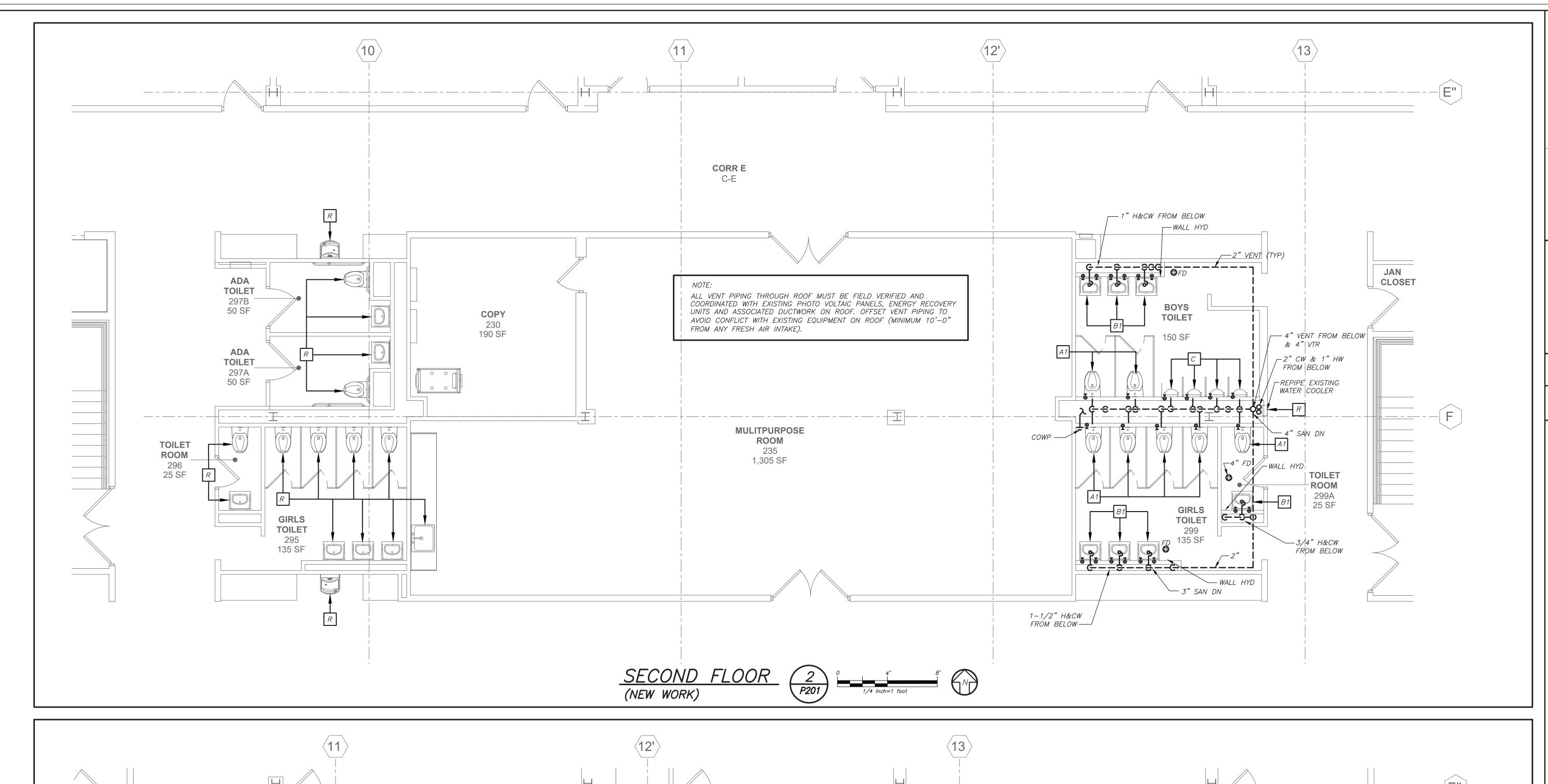
PROJECT TRUE NORTH

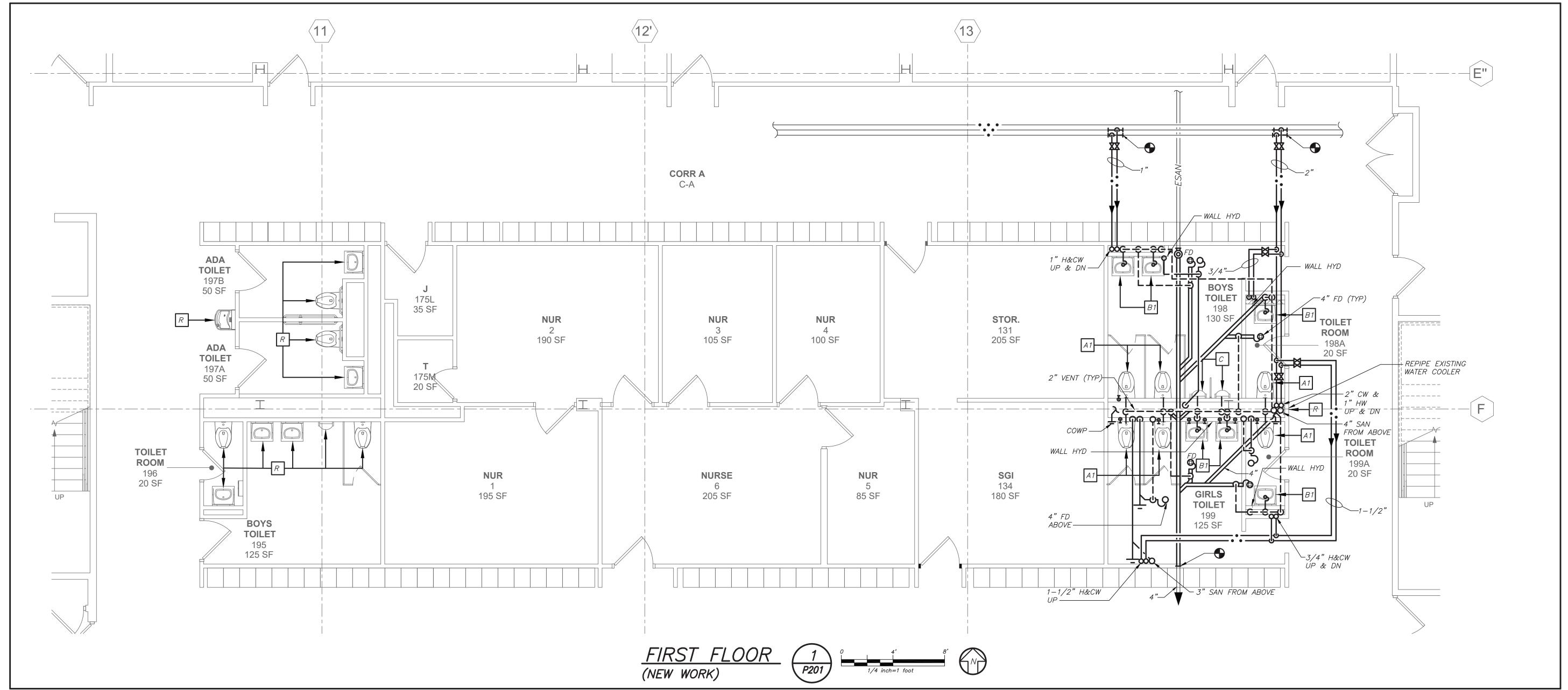
DBE: TAB: Layout1 - Y:\PUTNAM VALLEY CSD\PVCSD - MS - Toilet Renovations - Phase 3 (2147.00)\Drawings\Plumbing\214700P101.dwg - DATE: Nov 12, 2021 - 12:09pm

BEFORE FABRICATION THIS CONTRACTOR SHALL VERIFY ALL MEASUREMENTS AND CONDITIONS ON

OF ALL OTHER CONTRACTORS

JOB AND COORDINATE HIS WORK WITH THE WORK





PUTNAM VALLEY
MIDDLE SCHOOL
TOILET ROOM
ALTERATIONS

2018 CAPITAL PROJECTS
PHASE 3
142 PEEKSKILL HOLLOW RD,
PUTNAM VALLEY, NY 10579



KG+D . ARCHITECTS PC
285 MAIN STREET MOUNT KISCO . NEW YORK . 10549
P:914.666.5900 KGDARCHITECTS.COM



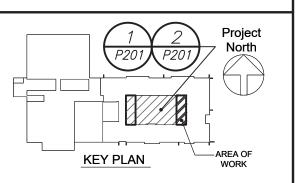
BARILE GALLAGHER & ASSOCIATES

CONSULTING ENGINEERS
39 MARBLE AVE PLEASANTVILLE, NY 10570

914.328.6060 GENERAL@BGA-ENG.com www.BGA-ENG.com

NY SED PROJECT CONTROL NO. 48-05-03-04-0-004-016

CONSTRUCTION DOCUMENTS



NOTE: ALL IDEAS, DESIGNS, ARRANGEMENTS AND PLANS INDICATED OR REPRESENTED BY THIS DRAWING ARE OWNED BY AND ARE THE PROPERTY OF KAEYER, GARMENT, & DAVIDSON ARCHITECTS, PC (KG&D), AND WERE CREATED FOR USE ON THIS PROJECT. NONE OF SUCH IDEAS, DESIGNS, ARRANGEMENTS OR PLANS SHALL BE USED BY OR DISCLOSED TO ANY PURPOSE WHATSOEVER WITHOUT THE WRITTEN PERMISSION OF (KG&D).

WRITTEN DIMENSIONS ON THIS DRAWING SHALL HAVE PRECEDENCE OVER SCALED DIMENSIONS ON THE JOB AND THE ARCHITECT MUST BE NOTIFIED OF ANY VARIATIONS FROM DIMENSIONS AND CONDITIONS FROM DIMENSIONS AND CONDITIONS SHOWN. SHOP DETAILS MUST BE SUBMITTED TO THIS OFFICE FOR APPROVAL BEFORE PROCEEDING WITH

ALTERATIONS BY ANY PERSON, IN ANY WAY, OF ANY ITEM CONTAINED ON THIS DOCUMENT, UNLESS ACTING UNDER THE DIRECTION OF THE LICENCED ARCHITECT WHOSE PROFESSIONAL SEAL IS AFFIXED HERETO, IS A VIOLATION OF TITLE VII, SECT. 69.5 (b) OF NEW YORK STATE LAW.

COPYRIGHT KAEYER, GARMENT + DAVIDSON ARCHITECTS & ENGINEERS, PC ALL RIGHTS RESERVED.

Professional Seal

1 11/19/21 CONSTRUCTION DOCUMENTS P3
No. Date Issue

FIRST AND SECOND FLOOR PLANS

 Job No.
 Date

 2020-1051
 01/14/2021

 Scale
 Drawn / Checked

 AS NOTED
 BGA/BGA

PROJECT TRUE NORTH

P201

BEFORE FABRICATION THIS CONTRACTOR SHALL
VERIFY ALL MEASUREMENTS AND CONDITIONS ON
JOB AND COORDINATE HIS WORK WITH THE WORK
OF ALL OTHER CONTRACTORS