

		/E ALARM SYSTEM) VISUAL DEVICES		
		SYMBOLS, AS SHOWN, REPRESENT FLUSH MOUNTED WALL DEVICES UNLESS SPECIFICALLY NOTED OTHERWISE.	СТ1	1
5	HORN WITH INTEGRAL VISUAL DEVICE	INTENSITY OF VISUAL DEVICE SHALL BE 75 CD	СТ2	2
ST	HORN WITH INTEGRAL VISUAL DEVICE CEILING MOUNTED	SUBSCRIPT UPPER CASE LETTERS DENOTE THE FOLLOWING: WP - WEATHERPROOF		
ST	VISUAL/STROBE, WALL MOUNTED		F	MANU, STATIO PROVI MANU,
ST	VISUAL/STROBE, CEILING MOUNTED		WF	WATE

FIRE PROTECTIVE ALARM SYSTEM EQUIPMENT & DEVICES											
FCS	FIRE ALARM CONTROL PANEL										
RA	FIRE ALARM REMOTE ANNUNCIATOR										
ARCS	RADIO COMMUNICATION SYSTEM										
ACP	ARCS CONTROL PANEL										

		FIRE PROTECTIVE ALARM ADDRESSABLE MODULI								
СТ1	1	ADDRESSABLE SINGLE INPUT MODULE								
Ст	2	ADDRESSABLE DUAL INPUT MODULE								
		ACTUATING DEV								
F	STATI PROV	AL FIRE ALARM ACTUATING DEVIC ON IDE CLEAR PROTECTIVE COVER ON AL PULL STATION								
WF	WATE	RFLOW DETECTOR								
TS	ΤΑΜΙ	PER SWITCH								
GR		RATOR RUNNING Y CONTACTS								
GF		RATOR FAILURE TO T RELAY CONTACTS								
GL		RATOR LOW FUEL Y CONTACTS								
S	1	RESSABLE SMOKE ECTOR								
Ð	DETE SAMI	RESSABLE DUCT CTOR WITH PLING TUBE AND DTE ALARM LED								
L	1									

CONTRACTOR TO FURNISH AND INSTALL AN APPROVED EMERGENCY RESPONDER RADIO SYSTEM IN ACCORDANCE WITH CHAPTER 5 SECTION 510 OF THE NEW YORK STATE FIRE CODE 2020 EDITION.

EMERGENCY RESPONDER RADIO SYSTEM SHALL BE AS MANUFACTURED BY SIEMENS.





FIRE ALARM DRAWING LIST

SHEET NUMBER	SHEET NAME
FA-001	FIRE ALARM GENERAL NOTES, SYMBOLS, AND DRAWING LIST
FA-100	FIRE ALARM PLAN - 1ST FLOOR
FA-101	FIRE ALARM PLAN - ROOF
FA-500	FIRE ALARM DETAIL SHEET AND RISER DIAGRAM

TO THE BEST OF MY KNOWLEDGE, BELIEF AND PROFESSIONAL JUDGMENT, THESE PLANS AND SPECIFICATIONS ARE IN COMPLIANCE WITH THE 2020 ENERGY CONSERVATION CODE OF NYS

This plan is approved only for work indicated on the not to be relied upon, or to be considered as either being approved or in accordance with applicable codes.

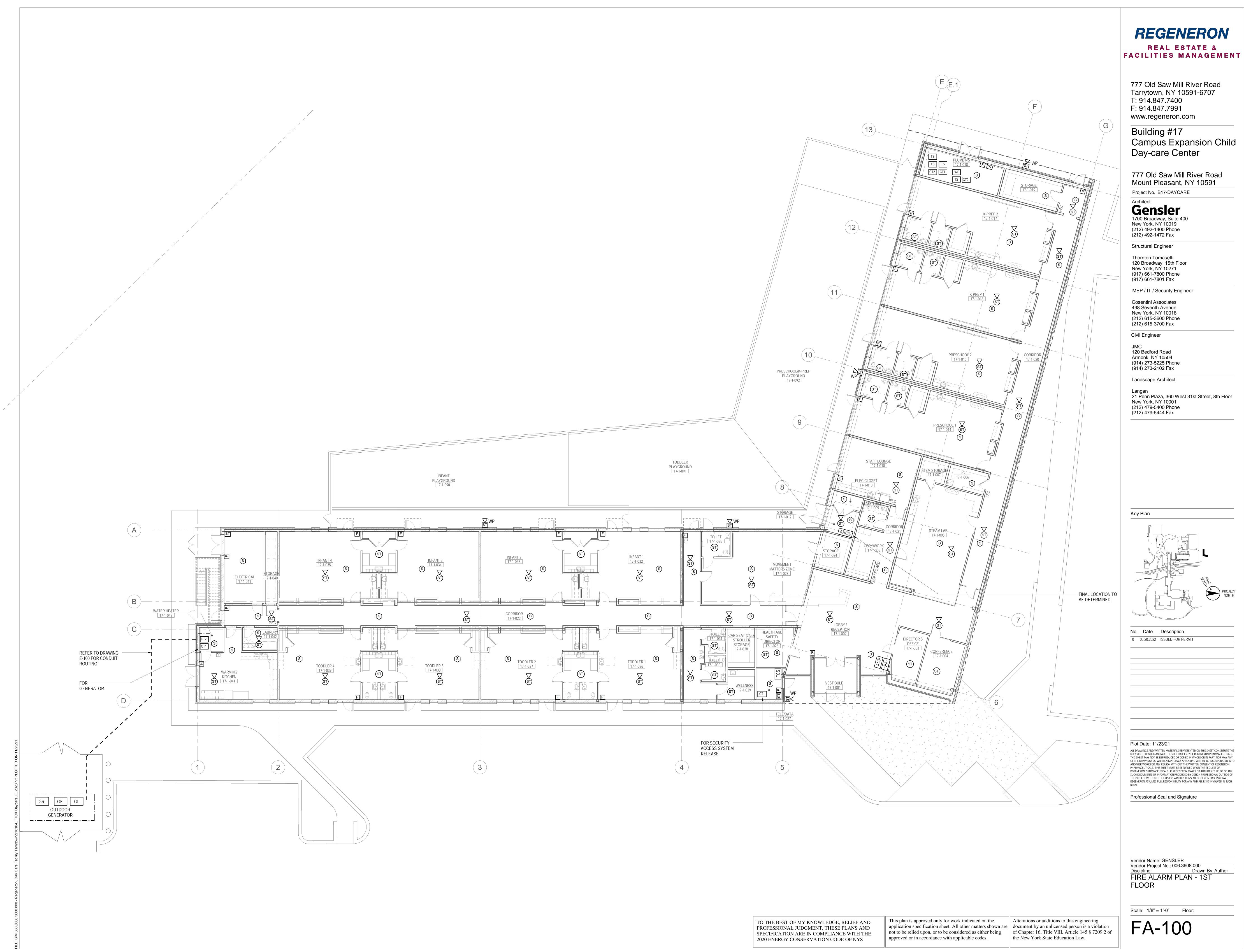
REGENERON REAL ESTATE & Facilities management 777 Old Saw Mill River Road Tarrytown, NY 10591-6707 T: 914.847.7400 F: 914.847.7991 www.regeneron.com Building #17 Campus Expansion Child Day-care Center 777 Old Saw Mill River Road Mount Pleasant, NY 10591 Project No. B17-DAYCARE Architect Gensler 1700 Broadway, Suite 400 New York, NY 10019 (212) 492-1400 Phone (212) 492-1472 Fax Structural Engineer Thornton Tomasetti 120 Broadway, 15th Floor New York, NY 10271 (917) 661-7800 Phone (917) 661-7801 Fax MEP / IT / Security Engineer Cosentini Associates 498 Seventh Avenue New York, NY 10018 (212) 615-3600 Phone (212) 615-3700 Fax Civil Engineer JMC 120 Bedford Road Armonk, NY 10504 (914) 273-5225 Phone (914) 273-2102 Fax Landscape Architect Langan 21 Penn Plaza, 360 West 31st Street, 8th Floor New York, NY 10001 (212) 479-5400 Phone (212) 479-5444 Fax _____ Key Plan _____ PROJECT NORTH No. Date Description 0 05.20.2022 ISSUED FOR PERMI ALL DRAWINGS AND WRITTEN MATERIALS REPRESENTED ON THIS SHEET CONSTITUTE THE COPYRIGHTED WORK AND ARE THE SOLE PROPERTY OF REGENERON PHARMACEUTICALS. THIS SHEET MAY NOT BE REPRODUCED OR COPIED IN WHOLE OR IN PART, NOR MAY ANY OF THE DRAWINGS OR WRITTEN MATERIALS APPEARING WITHIN, BE INCORPORATED INTO ANOTHER WORK FOR ANY REASON WITHOUT THE WRITTEN CONSENT OF REGENERON PHARMACEUTICALS. THIS SHEET MUST BE RETURNED UPON THE REQUEST OF REGENERON PHARMACEUTICALS. IF REGENERON MAKES OR AUTHORIZES REUSE OF ANY SUCH DOCUMENTS OR INFORMATION PRODUCED BY DESIGN PROFESSIONAL OUTSIDE OF THE PROJECT WITHOUT THE EXPRESS WRITTEN CONSENT OF DESIGN PROFESSIONAL, REGENERON ASSUMES FULL RESPONSIBILITY FOR ANY AND ALL RISKS INVOLVED IN SUCH Professional Seal and Signature Vendor Name: Vendor Project No.: Drawn By: Discipline: FIRE ALARM SYMBOLS, GENERAL NOTES,

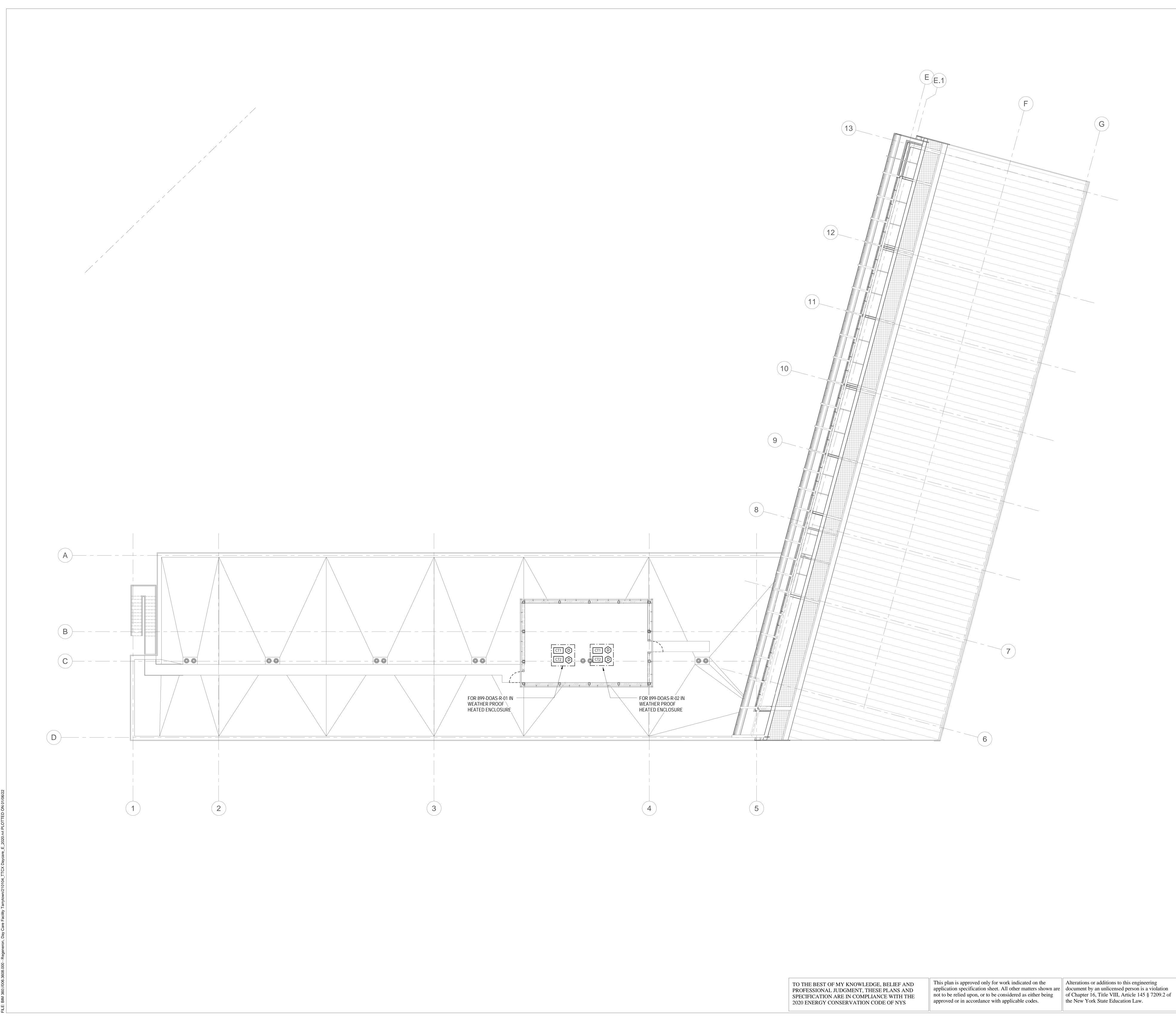
Alterations or additions to this engineering document application specification sheet. All other matters shown are by an unlicensed person is a violation of Chapter 16 Title VIII, Article 145 § 7209.2 of the New York State Education Law.

Scale: NTS



AND DRAWING LIST





REGENERON REAL ESTATE & Facilities management

777 Old Saw Mill River Road Tarrytown, NY 10591-6707 T: 914.847.7400 F: 914.847.7991 www.regeneron.com

Building #17 Campus Expansion Child Day-care Center

777 Old Saw Mill River Road Mount Pleasant, NY 10591 Project No. B17-DAYCARE

Architect **Gensier** 1700 Broadway, Suite 400 New York, NY 10019 (212) 492-1400 Phone (212) 492-1472 Fax

Structural Engineer

Thornton Tomasetti 120 Broadway, 15th Floor New York, NY 10271 (917) 661-7800 Phone (917) 661-7801 Fax MEP / IT / Security Engineer

Cosentini Associates 498 Seventh Avenue New York, NY 10018 (212) 615-3600 Phone (212) 615-3700 Fax

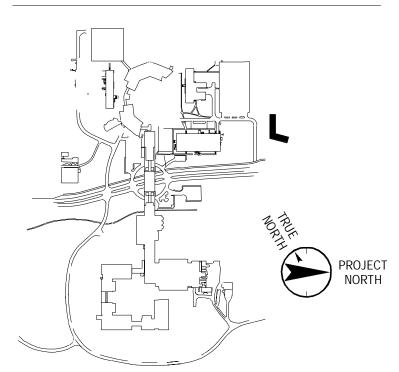
Civil Engineer

JMC 120 Bedford Road Armonk, NY 10504 (914) 273-5225 Phone (914) 273-2102 Fax

Landscape Architect

Langan 21 Penn Plaza, 360 West 31st Street, 8th Floor New York, NY 10001 (212) 479-5400 Phone (212) 479-5444 Fax

Key Plan



No. Date Description 0 05.20.2022 ISSUED FOR PERMIT

Plot Date: 01/06/22

_____ _____

-----_____ -------------

THE PROJECT WITHOUT THE EXPRESS WRITTEN CONSENT OF DESIGN PROFESSIONAL, REGENERON ASSUMES FULL RESPONSIBILITY FOR ANY AND ALL RISKS INVOLVED IN SUCH REUSE.

ALL DRAWINGS AND WRITTEN MATERIALS REPRESENTED ON THIS SHEET CONSTITUTE THE

COPYRIGHTED WORK AND ARE THE SOLE PROPERTY OF REGENERON PHARMACEUTICALS.

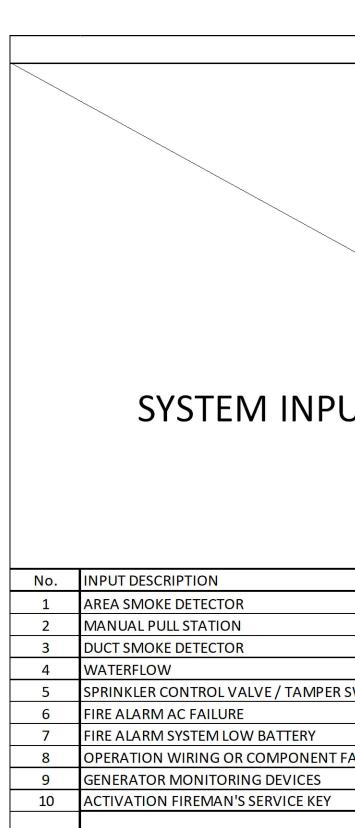
THIS SHEET MAY NOT BE REPRODUCED OR COPIED IN WHOLE OR IN PART, NOR MAY ANY OF THE DRAWINGS OR WRITTEN MATERIALS APPEARING WITHIN, BE INCORPORATED INTO ANOTHER WORK FOR ANY REASON WITHOUT THE WRITTEN CONSENT OF REGENERON PHARMACEUTICALS. THIS SHEET MUST BE RETURNED UPON THE REQUEST OF REGENERON PHARMACEUTICALS. IF REGENERON MAKES OR AUTHORIZES REUSE OF ANY SUCH DOCUMENTS OR INFORMATION PRODUCED BY DESIGN PROFESSIONAL OUTSIDE OF

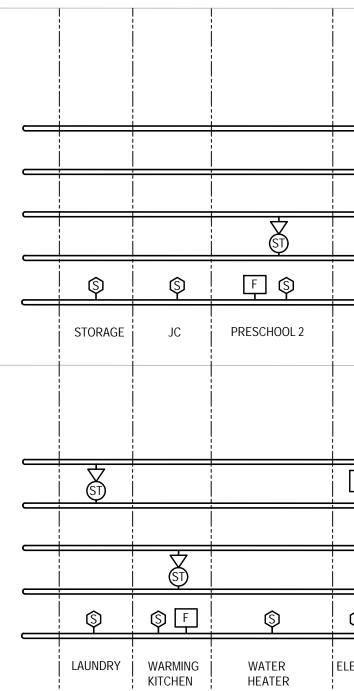
Professional Seal and Signature

Vendor Name: GENSLER Vendor Project No.: 006.3608.000 Discipline: Drawn By: Author FIRE ALARM PLAN - ROOF

Scale: 1/8" = 1'-0" Floor:

FA-101





							OL	JTPUT DESCRIPTI	ON						
SYSTEM OUTPUTS			CONTROLU	JNIT ANN	UNCIATION				NOTIFICATION						Y CONTRO
SYSTEM OUTPUTS	E VISIBLE ALARM SIGNAL INDICATOR &	ACTUATE AUDIBLE ALARM SIGNAL AT FACP	ACTUATE VISIBLE SUPERVISORY SIGNAL INDICATOR & VISUALLY ANNUNCIATE THE DEVICE AT FACP	ACTUATE AUDIBLE SUPERVISORY SIGNAL AT FACP	ACTUATE VISIBLE TROUBLE SIGNAL INDICATOR & VISUALLY ANNUNCIATE THE DEVICE AT FACP	ACTUATE AUDIBLE TROUBLE SIGNAL AT FACP	DISPLAY/PRINT CHANGE OF STATUS AT FACP AND CHANGE OF STATUS	ACTIVATE AUDIBLE DEVICES IN THREE PULSE TEMPORAL PATTERN AND ACTIVATE VISIBLE DEVICES THROUGHOUT BUILDING FOR A PERIOD THAT IS APPROPORATE FOR PURPOSES OF EVACUATION THE BUILDING, BUT NOT LESS THAN 180 SECONDS	TRANSMIT AUTOMATIC ALARM SIGNAL TO CENTRAL MONITORING STATION	TRANSMIT WATERFLOW SIGNAL TO CENTRAL MONITORING STATION	TRANSMIT SUPERVISORY SIGNAL TO CENTRAL MONITORING STATION	TRANSMIT TROUBLE SIGNAL TO CENTRAL MONITORING STATION	RELEASE ELECTROMAGNETICALLY HELD DOORS	UNLOCK FAIL SAFE DOORS	SHUT DOWN ALL FANS 2000 CFM
	A	B	C C	D	E	 F	G		<u> </u>	1 - 01	K K		M	P	Q
	Х	Х					Х	Х	Х				Х	Х	X
	Х	Х					Х	Х	Х				Х	Х	Х
		Х					Х	х	Х				Х	X	X
	Х	Х					Х	X	Х	Х			Х	Х	Х
			Х	Х		20.007	X				Х				
	_				X	X	X					X			
					X	X	X					X			
			x	Х	X	Х	X X				х	Х			
			X	X			X				^			x	
	Α	В	C C	D	F	F	G	Н			K	L	M	P	Q

																								ROOF
					c	CT1 CT2 899-DOAS -R-01 D D	CT1 C 899-DOAS -R-02 D		V ST WP					5	Г Т		ST	ST -	ST	ST	GT	ST .	=] ; ; = ; ; ; ; ; ; ; ; ; ; ; ; ; ; ; ; ; ;	
	LOCA	TED IN			2]					TS L) F (ণ	Ś	F \$					F¢		
1	WATE ROOM	R HEATER		OUTDOOR GENERATOR			ROOF		PLUMBING						ř <u> </u>	STORAGE			TOILET	TOILET	TOILET	K-PREP 1	=]	1ST FLOOR (CONTINUATION)
									ARCS															
5		ST		5	1		Š			Å			Å			↓ SŢ	P Š		A		5		=	
	57		57			ST WP	ě	Ż	Ś		V	7			ST	∑ sī v	P	ST		Ś		S	=	
				F¢			F©) \$ \$ \$	\$	Ş	Ş	F		Ş			\$F		\$F	\$F		\$F	=	
TOILET	TOILET	TOILET	TOILET	PRESCHOO	L 1	PRESCHOOL/K-PREP PLAYGROUND	C	ORRIDOR	STORAGE	STEM LAB	STAFF L	OUNGE	STORAGE	ELEC. CLOSET	STAFF TOILET	INFANT/TOD Playgroui		1	TODDLER 3	TODDLER 2		TODDLER 1		1ST FLOOR (CONTINUATION)
																				RA		ACP	=	
ST		(ST)		S		S	5		(ST)		ST			জ)	S S	<u>\$</u>	5			Ś	ST	=	
					5			र्द्र		5		(st)	Å	<u> </u>	KIT KIT	T2		WP	ST ST			=	TO CENTRAL STATION
\$F	¢ F			\$F		\$F \$	\$	\$ \$							<u> </u>	<u> </u>				پ ۹ ۴] \$	F \$ CT1	=	┿ <mark>╢╼</mark> ┿╫╼╴
	L INFANT 4			INFANT 2		INFANT 1 MOVEMENT MATTERS ZONE	COPY/ WORK	HEALTH AND SAFETY DIRECTOR	WELLNESS	TOILET	TOILET	то	DILET			RRIDOR		E DIRECTOR'S OFFICE			ECEPTION	TELE/DATA	GROUND TO COLD	I20V POWER FEED FROM ELECTRICAL PANEL 1ST FLOOR

