

## NOTES

1 LOCAL INTERCONNECTING WIRING MAY BE REQUIRED AT FIELD DEVICES AND/OR HEAD END DEVICES WHICH MAY NOT BE DEPICTED ON DRAWINGS. THIS WORK SHALL BE CONSIDERED WITHIN THE BASE SCOPE OF THIS PROJECT.

2 ALL MECHANICAL DOOR HARDWARE SHALL MEET APPROVAL OF LOCAL AUTHORITY HAVING JURISDICTION AND SHALL NOT IN ANY WAY DELAY OR IMPEDED EGRESS AS REQUIRED BY LAW.

3 INSTALLING CONTRACTOR SHALL FILE FOR AND RECEIVE PERMITS AND ARRANGE FOR INSPECTIONS. SYSTEM SHALL NOT BE ACTIVATED UNTIL FINAL APPROVAL IS RECEIVED FROM INSTALLING CONTRACTOR.

4 ALL PENETRATIONS OF FIRE WALLS AND MEMBRANES SHALL BE FIRE STOPPED TO MEET LOCAL BUILDING CODE. INSTALLATION OF DEVICES, CABLES, CONDUIT, POWER SHALL MEET ALL LOCAL BUILDING CODES.

5 ALL ELECTROMAGNETIC LOCKS AND FAIL SAFE ELECTRIC LOCKS SHALL BE TIED INTO FIRE ALARM SYSTEM INTERFACE.

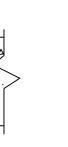
6 THE MOUNTING HEIGHTS FOR THE DEVICES WILL CONFORM TO ADA REQUIREMENTS.

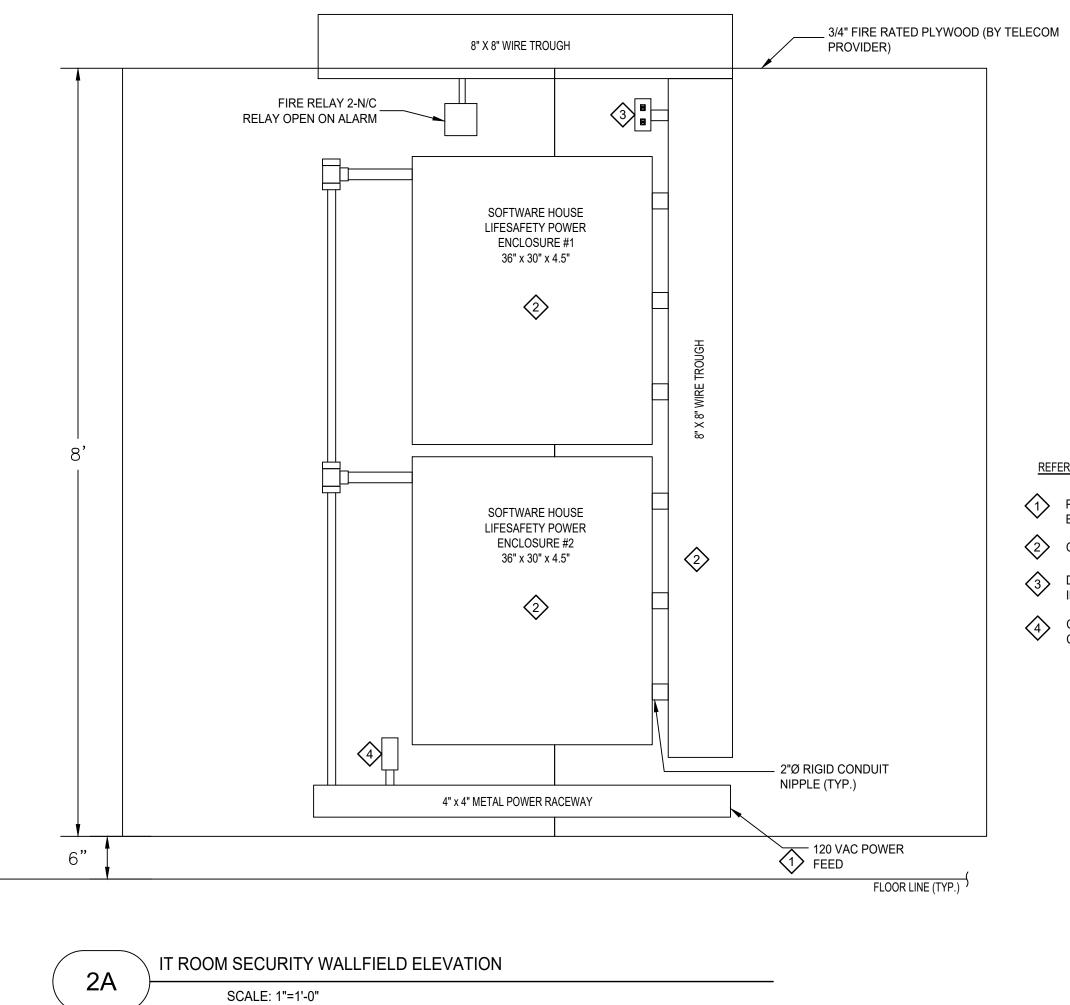
7 1-120VAC 20AMP BREAKER ON EMERGENCY POWER CIRCUIT REQUIRED TO POWER EACH DGP PANEL. 8 DGP PANELS TO BE LOCATED IN THE FIELD BY A

REPRESENTATIVE OF REGENERON. 9 1-120VAC 20AMP BREAKER REQUIRED TO POWER EACH

AUTOMATIC DOOR OPENER 10 POWER SUPPLY TO BE INSTALLED ABOVE CEILING IN AN

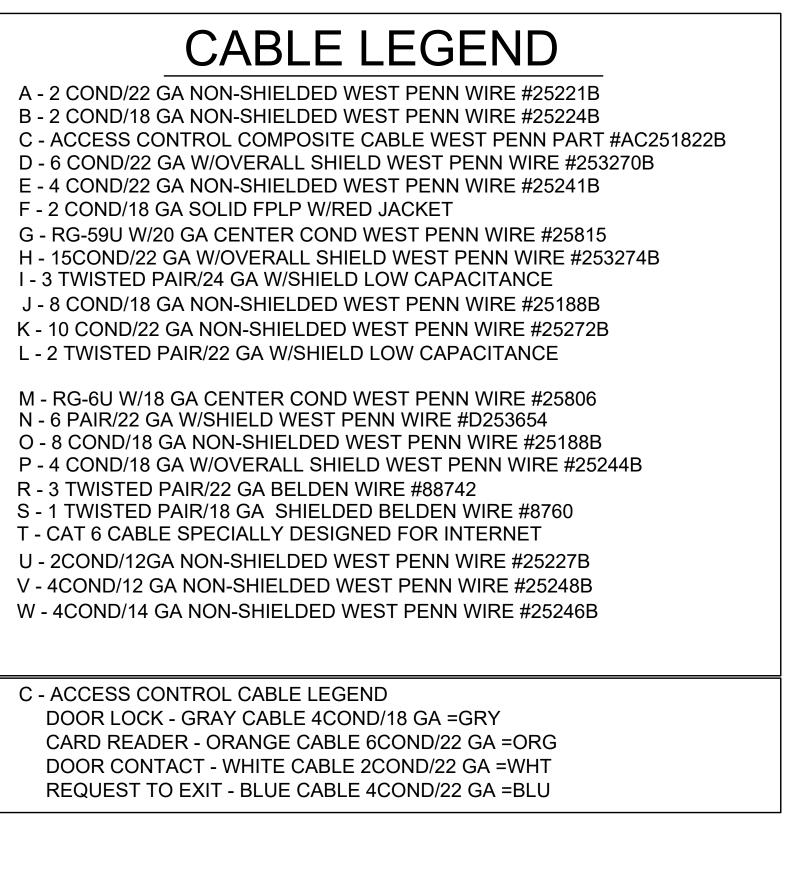
ACCESSIBLE LOCATION. 1-120VAC 20AMP BREAKER REQUIRED.

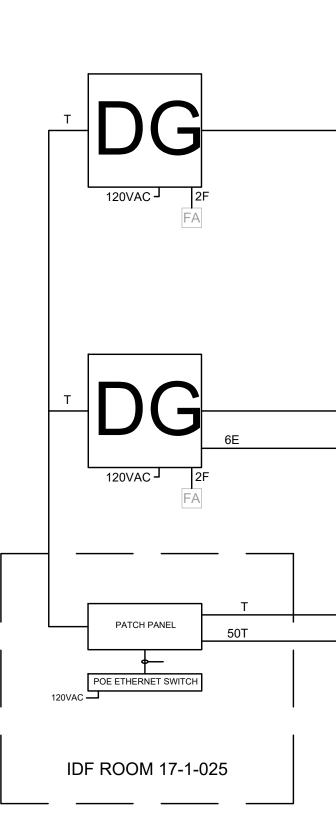




SEE TELECOMMUNICATIONS DRAWINGS FOR THE RACK

TELE/DATA OUTLET WITH (2) RJ-45 NETWORK DROPS PROVIDED BY TELECOMMUNICATION SERVICE CONTRACTOR.





This plan is approved only for work indicated on the application specification sheet. All other matters shown are by an unlicensed person is a violation of Chapter 16 not to be relied upon, or to be considered as either being approved or in accordance with applicable codes.

		C R-17-01-037B	
	C JBORGCR EHGRY L9 GRY	C R-17-01-036B	
	C JBORGCR EHGRYL9	C R-17-01-027	
	C.4A.2P JBORGCR HPEL8 110VAC REQUIRED		С <u>wнт</u> с ID R-17-01-001B
 ]	C.4A.2P JBORGCR HP E L8 110VAC REQUIRE	WHT 4A,2P L9 W EH W L9 GRY 10VAC REQUIRED	ር <del>┉н</del> с R-17-01-001A
	WHT		
	E	—С M-17-001	
	E	—С M-17-002	
6E	Е	— <u>с</u> М-17-003	
	<u>E</u>	—С M-17-004	
	E	—PB M-17-005	
	E	— <sub>DR</sub> M-17-006	
	Т	—IM M-17-007	

C.	UBORGCR EHGRY L7	ି R-17-01-020A
C	UBORGER EHGRYL9	C R-17-01-020B
C	UBORGER EHGRYL9	С ЕН <sup>GRY</sup> L9 С R-17-01-018 <sub>GRY</sub>
C	UHT JBORGCR EHGRYL9 GRY	ि R-17-01-017B
C	WHT -JBORGCR EHGRYL9 	ि R-17-01-016B
C	UBORGER EHGRYL9	C R-17-01-015B
 сс	UBORGER EHGRYL9	C R-17-01-014B
C	UBORGER EHGRYL9	C R-17-01-010B
C	JBORGCR EHGRYL9	С ЕН <sup>GRY</sup> L9 С R-17-01-012 <sub>GRY</sub>
C		C EH <sup>GRY</sup> L7 C R-17-01-022A
C	UBORGER EHGRYL9	C R-17-01-025B
C	UHT JBORGCR EHGRY L9 GRY	C R-17-01-022B
С	UHT JBORGCR EHGRY L9 GRY	ि R-17-01-032B
<u>с</u>	WHT -JBORGCR EHGRYL9 GRY	្ត្រ R-17-01-033B
C	UHT -JBORGCR EHGRYL9 	ି R-17-01-034B
C	UHT JBORGCR EHGRYL9 GRY	ି R-17-01-035B
C		C EHGRYL9 C R-17-01-041B
C	JBORGCR EHGRYL9	C R-17-01-022C
C	UBORGCR EHGRYL6	C R-17-01-042
C		C EH <sup>GRY</sup> L9 C R-17-01-044B
С		C R-17-01-039B
C		ි R-17-01-038B
C		ි R-17-01-037B
C		C R-17-01-036B
C	-JBORGCR EHGRYL9 	© R-17-01-027
<u> </u>		
C,4A,2P		
F	110VAC REQUIRE	
<u> </u>		- <u>С</u> М-17-001

CONVENIENCE 120VC OUTLET . LOCATION SHOWN APPROXIMATELY. COORDINATE EXACT LOCATION IN THE FIELD

REFERENCE NOTES:

DATA OUTLET WITH (2) DATA JACKS. COORDINATE EXACT LOCATION
IN THE FIELD

CONNECT SECURITY EQUIPMENT TO THE TELECOM GROUNDING SYSTEM.

PROVIDE (2) 120 VAC 20A EMERGENCY CIRCUIT FOR SECURITY EQUIPMENT. PROVIDED BY ELECTRICAL CONTRACTOR.

Tarrytown, NY 10591-6707 T: 914.847.7400 F: 914.847.7991 www.regeneron.com Building #17 Campus Expansion Child Day-care Center 899 Old Saw Mill River Road Mount Pleasant, NY 10591 Project No. B17-DAYCARE Architect Gensler 1700 Broadway, Suite 400 New York, NY 10019 (212) 492-1400 Phone (212) 492-1472 Fax Structural Engineer Thornton Tomasetti 120 Broadway, 15th Floor New York, NY 10271 (917) 661-7800 Phone (917) 661-7801 Fax MEP / IT / Security Engineer Cosentini Associates 498 Seventh Avenue New York, NY 10018 (212) 615-3600 Phone (212) 615-3700 Fax Civil Engineer JMC 120 Bedford Road Armonk, NY 10504 (914) 273-5225 Phone (914) 273-2102 Fax Landscape Architect Langan 21 Penn Plaza, 360 West 31st Street, 8th Floor New York, NY 10001 (212) 479-5400 Phone (212) 479-5444 Fax Key Plan No. Date Description 0 06.20.2022 100% CONSTRUCTION DOCUMENTS 07.01.2022 100% CONSTRUCTION DOCUMENTS Plot Date: 07.01.2022 ALL DRAWINGS AND WRITTEN MATERIALS REPRESENTED ON THIS SHEET CONSTITUTE THE COPYRIGHTED WORK AND ARE THE SOLE PROPERTY OF REGENERON PHARMACEUTICALS. THIS SHEET MAY NOT BE REPRODUCED OR COPIED IN WHOLE OR IN PART, NOR MAY ANY OF THE DRAWINGS OR WRITTEN MATERIALS APPEARING WITHIN, BE INCORPORATED INTO ANOTHER WORK FOR ANY REASON WITHOUT THE WRITTEN CONSENT OF REGENERON PHARMACEUTICALS. THIS SHEET MUST BE RETURNED UPON THE REQUEST OF REGENERON PHARMACEUTICALS. IF REGENERON MAKES OR AUTHORIZES REUSE OF ANY SUCH DOCUMENTS OR INFORMATION PRODUCED BY DESIGN PROFESSIONAL OUTSIDE OF THE PROJECT WITHOUT THE EXPRESS WRITTEN CONSENT OF DESIGN PROFESSIONAL. REGENERON ASSUMES FULL RESPONSIBILITY FOR ANY AND ALL RISKS INVOLVED IN SUCH Professional Seal and Signature

REGENERON

REAL ESTATE &

FACILITIES MANAGEMENT

777 Old Saw Mill River Road

	-C3	1-027.R2.B.01
Т		1-027.R2.A.48
Т		1-027.R2.A.47
т		1-027.R2.A.46
т	-C1	1-027.R2.A.45
т	-C1	1-027.R2.A.44
Т		1-027.R2.A.44
т	-C1	
T	- <u>C3</u>	1-027.R2.A.42
		1-027.R2.A.41
		1-027.R2.A.40
	-C3	1-027.R2.A.39
		1-027.R2.A.38
<u> </u>	-C1	1-027.R2.A.37
Т	-C1	1-027.R2.A.36
Т	-C1	1-027.R2.A.35
Т	C2	1-027.R2.A.34
Т	-C1	1-027.R2.A.33
Т	-C1	1-027.R2.A.32
Т	-C1	1-027.R2.A.31
Т	- <u>C2</u>	1-027.R2.A.30
Т	_C3	1-027.R2.A.29
т	_C2	1-027.R2.A.28
т		1-027.R2.A.27
Т		1-027.R2.A.26
Т	C2	1-027.R2.A.25
Т	-C1	1-027.R2.A.24
т		1-027.R2.A.23
т		
		1-027.R2.A.22
		1-027.R2.A.21
	-C1	1-027.R2.A.20
	- <u>C</u> 3	1-027.R2.A.19
		1-027.R2.A.18
		1-027.R2.A.17
<u> </u>	-C2	1-027.R2.A.16
	-C1	1-027.R2.A.15
	-C1	1-027.R2.A.14
T	-C1	1-027.R2.A.13
	-C1	1-027.R2.A.12
<u> </u>	-C1	1-027.R2.A.11
<u></u> Τ	-C1	1-027.R2.A.10
<u> </u>	-C1	1-027.R2.A.09
Т	-C1	1-027.R2.A.08
Т	-C1	1-027.R2.A.07
Т	-C1	1-027.R2.A.06
Т		1-027.R2.A.05
Т		1-027.R2.A.04
Т		1-027.R2.A.03
Т		1-027.R2.A.02
Т		1-027.R2.A.01
	Ľ	

Scale: AS NOTED

ELEVATIONS

Vendor Name: COSENTINI Vendor Project No.: 210104 Discipline: SECURITY Drawn By:PG SECURITY WIRING RISER

DIAGRAM & EQUIPMENT

