Door and Frame Schedule Door Frame Detail Hardware Door Frame Frame Door No. From Room: Name Width | Height | Elev. | Material Finish Type Finish Set No. Material Head BOYS RESTROOM #231 WD 5/A800 4/A800 5/A800 | 3' - 0" | 6' - 8" | A BOYS RESTROOM #427 PT 5/A800 | 4/A800 | 5/A800 | GIRLS RESTROOM #427 3'-0" | 6'-8" | A WD 5/A800 | 4/A800 | 5/A800 | 01 ADA SHOWER WD VRN WD VRN 02 Α 7/A800 | 6/A800 | 7/A800 | GIRLS RESTROOM #322 3' - 0" 6' - 8" A WD PT Α WD PT 5/A800 4/A800 5/A800

WIDTH

 	077 1000	111 1000	0,, 1000
	-1 1/2"		
1 1/2"			
	П	Α	Ц

2 DOOR FRAME TYPES
1/2" = 1'-0"

Window Schedule						
Mark	Width	Height	Sill	Jamb	Head	
Α	9' - 0"	3' - 0"	1/A600	4/A800	1/A600	
В	3' - 4"	3' - 0"	1/A600	4/A800	1/A600	
С	1' - 2"	3' - 0"	1/A600	4/A800	1/A600	
D	9' - 0"	1' - 0"	1/A600	4/A800	1/A600	
E	6' - 7"	1' - 0"	1/A600	4/A800	1/A600	
F	8' - 11"	3' - 0"	1/A600	4/A800	1/A600	
G	4' - 2"	3' - 0"	1/A600	4/A800	1/A600	
Н	2' - 2"	3' - 0"	1/A600	4/A800	1/A600	
J	5' - 7"	3' - 0"	1/A600	4/A800	1/A600	
K	4' - 11"	3' - 0"	1/A600	4/A800	1/A600	
L	3' - 7"	1' - 0"	1/A600	4/A800	1/A600	
М	4' - 2"	1' - 0"	1/A600	4/A800	1/A600	

TEE HINGES, CENTER

ALUMINUM SCREEN

WITH HARDWARE

SIDE OF OPENING

BUTT HINGES,

REQUIRED.

EQUALLY SPACED

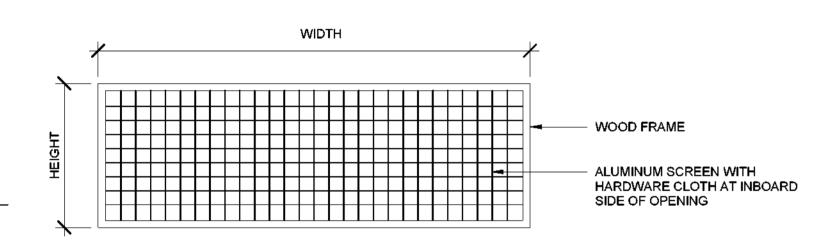
SEE SPECIFICATIONS

SECTION 08 71 00 FOR

ADDITIONAL HARDWARE

CLOTH AT INBOARD

OF HORIZONTAL RAILS



3 TYP. WINDOW ELEVATION 1/2" = 1'-0"

1 DOOR ELEVATIONS

[/] 1/2" = 1'-0"

FINISH LEGEND

CWD	COMPOSITE WOOD DECKING
FG	FIBERGLASS
FRP	FIBER REINFORCED PANEL
N/A	NOT APPLICABLE
PT	PAINT
PVC	POLYVINYL CHLORIDE
VRN	VARNISH
WD	WOOD

A800

GLAZING -

EXTERIOR

GALV. STEEL

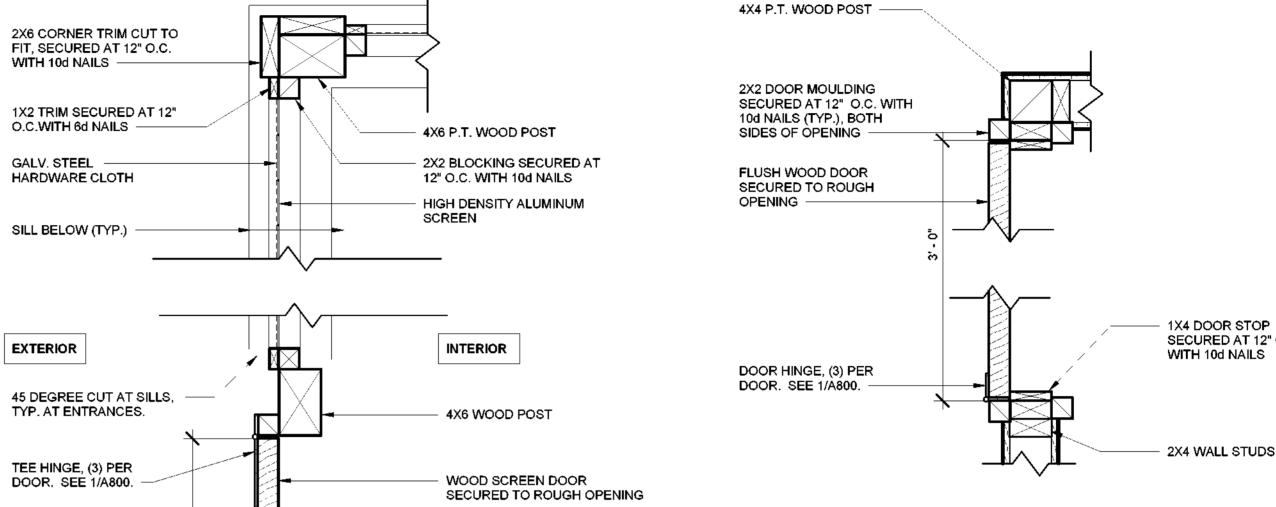
DOOR AND WINDOW NOTES:

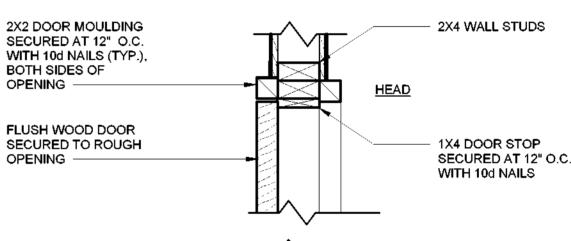
- CONTRACTOR SHALL FIELD VERIFY AND COORDINATE ALL DIMENSIONS PRIOR TO CONSTRUCTION AND
- ORDERING MATERIALS. PAINT ALL EXPOSED EXTERIOR WOOD TRIM AT DOORS AND WINDOWS. SEAL ALL EXPOSED INTERIOR
- WOOD TRIM WITH VARNISH. REFER TO SPECIFICATIONS SECTION 08 71 00 FOR DOOR HARDWARE SCHEDULE.

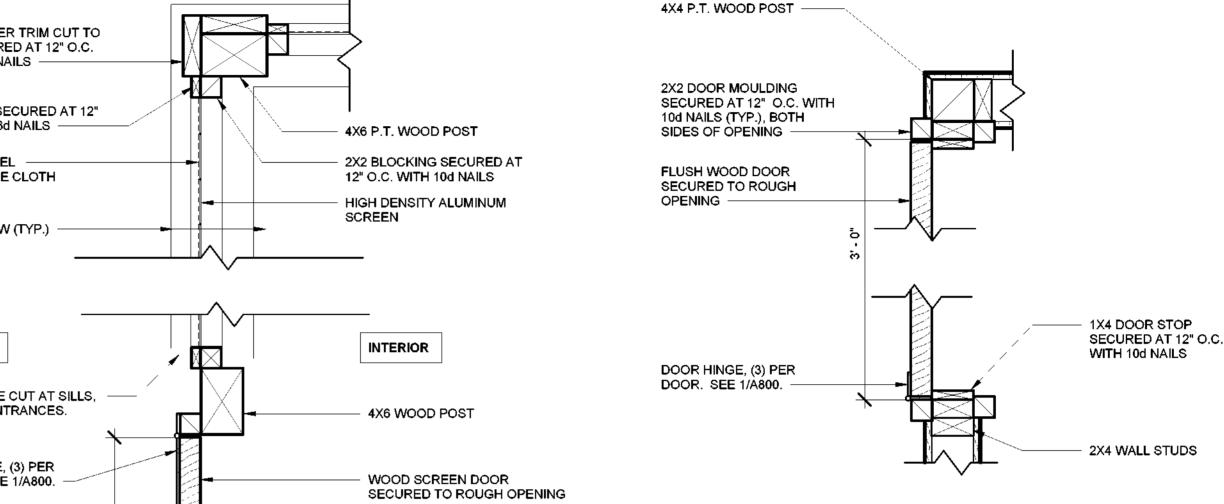
1X2 DOOR STOP SECURED AT

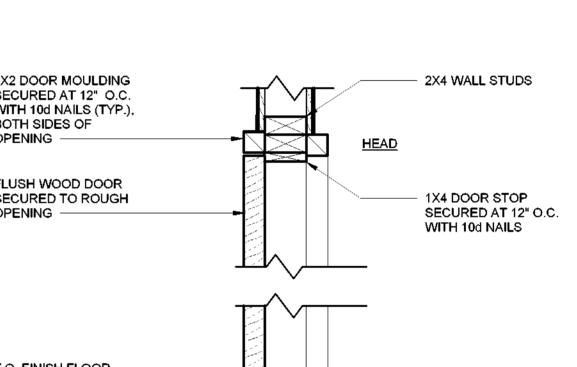
12" O.C.WITH 10d NAILS

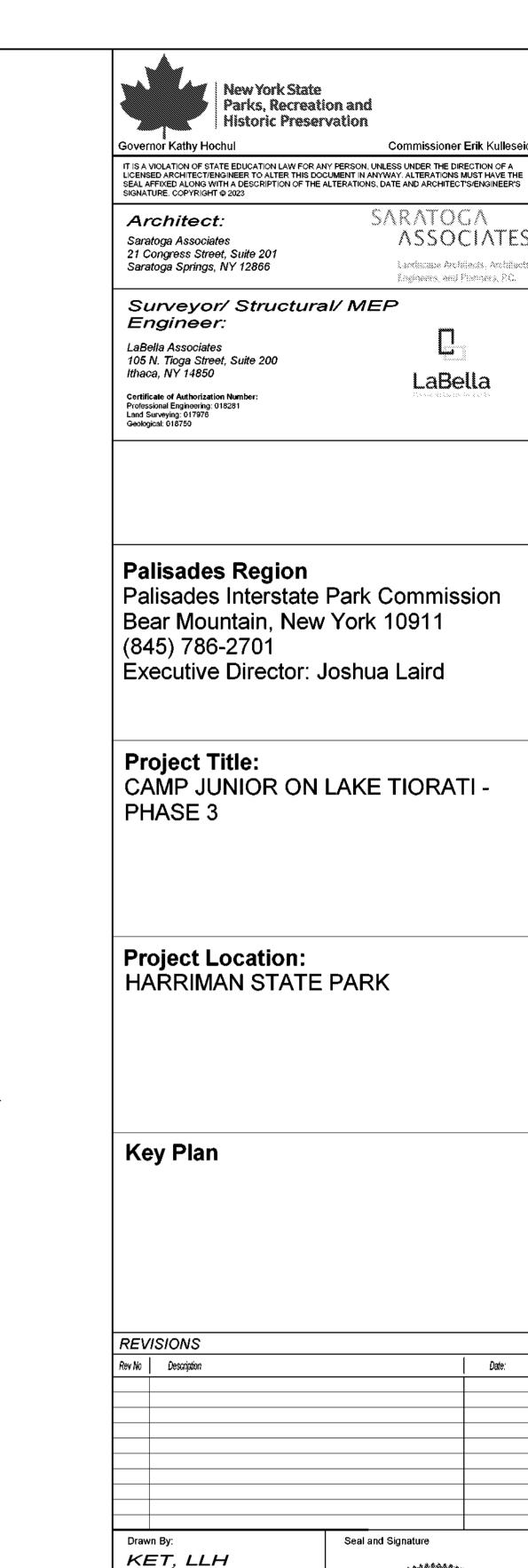
4X6 WOOD POST











Bid Documents

Project Number: 21059.23 Date:

Commissioner Erik Kulleseid

ASSOCIATES

Lastinuase Archileots, Archilects

Engioeers, and Phansers, P.C.

LaBella

SARATOGA



4 DOOR AND WINDOW SCREEN JAMB DETAIL 1 1/2" = 1'-0" T.O. FINISH FLOOR PLASTIC CORRUGATED 7 DOOR HEAD/ SILL DETAIL 1 1/2" = 1'-0" WOOD BEAM, REFER TO STRUCT. DWGS <u>HEAD</u> WOOD SCREEN DOOR SECURED TO ROUGH OPENING HIGH DENSITY ALUMINUM SCREEN HARDWARE CLOTH Design By: INTERIOR Checked By: T.O. FINISH FLOOR CTS Approved By: CTS Date: 3/16/23 5 DOOR HEAD/ SILL DETAIL
1 1/2" = 1'-0" Sheet Title: DOORS AND WINDOWS

6 DOOR JAMB DETAIL 1 1/2" = 1'-0"