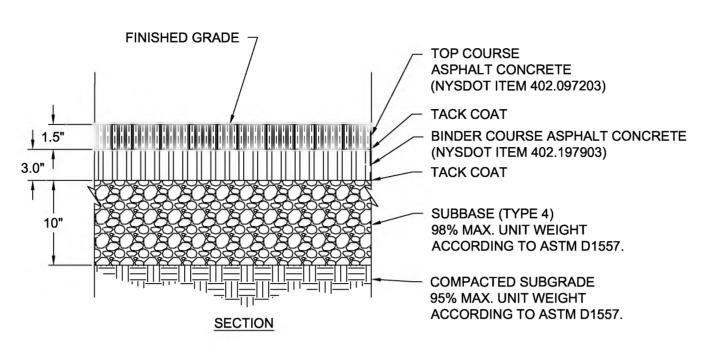
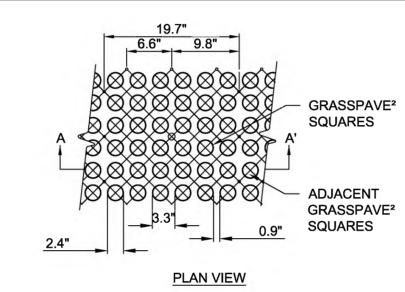


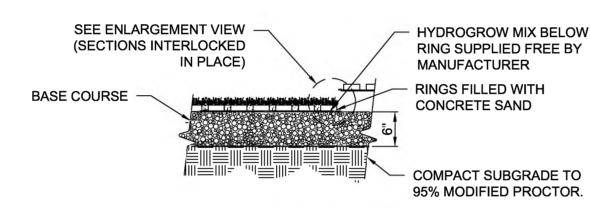
- INSET

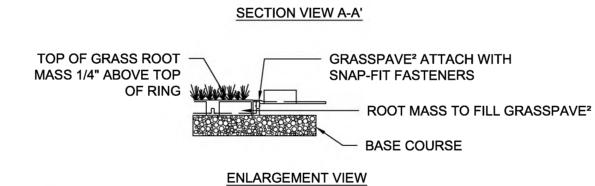
 1. EXPANSION JOINTS SHALL BE PROVIDED AT EQUAL DISTANCES OF NO MORE THAN 20 FEET. ALL EXISTING AND PROPOSED BUILDINGS, CURBING AND EXISTING PAVEMENT JOINTS SHALL BE FILLED WITH 3/4" PREMOLDED EXPANSION JOINT FILLER MATERIAL (PMF). THE JOINT SHALL BE RECESSED 1/4" FROM THE TOP OF THE SLAB.
- TOOLED CONTRACTION JOINTS SHALL BE PROVIDED AT EQUAL DISTANCES OF NO MORE THAN 5 FEET.
 JOINTS SHALL BE SPACED TO RESULT IN A NEAT AND ORDERLY ARRAY OF CONCRETE PAVERS.
- 3. CONCRETE SHALL ATTAIN A MINIMUM fc = 4,000 PSI @ 28 DAYS
- 6 PAVEMENT CONTROL JOINT AND EXPANSION JOINT
 N.T.S.



1 HEAVY DUTY ASPHALT PAVEMENT SECTION N.T.S.







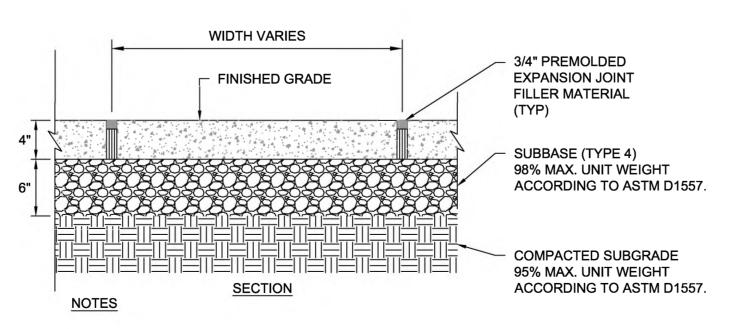
- NOTES (SECTION)
- ARCHITECT OR LANDSCAPE DESIGNER.

 2. REFER TO SPECIFICATIONS SECTION "GRASS PAVERS" FOR

1. GRASS/PLANT TYPES SHALL BE SPECIFIED BY A LANDSCAPE

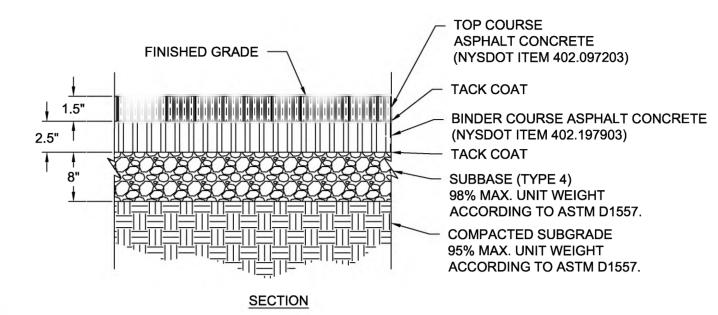
- REFER TO SPECIFICATIONS SECTION "GRASS PAVERS" FOR MATERIAL AND INSTALLATION REQUIREMENTS.
- 3. CONCRETE SAND: OBTAIN CLEAN SHARP SAND (WASHED CONCRETE SAND) TO FILL THE 1 INCH (25.4 MM) HIGH RINGS AND SPACES BETWEEN THE RINGS WHEN SEEDING OR USING 1/2 INCH (12.7 MM) THICK SOD (SOIL THICKNESS).

GRASS PAVE DETAIL N.T.S.

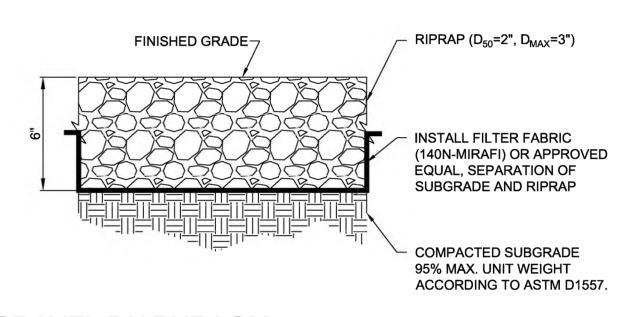


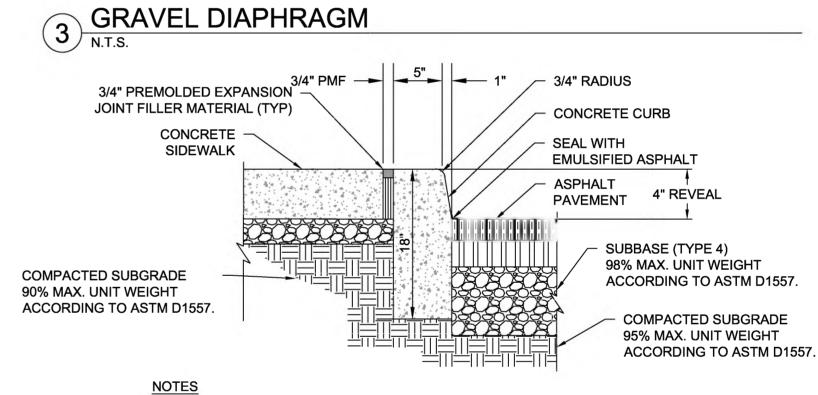
- 1. CONTRACTOR TO CONSTRUCT SIDEWALK IN ACCORDANCE WITH THE CONCRETE SIDEWALK & PAVEMENT JOINT DETAIL.
- 2. PROVIDE 3/4" PREMOLDED EXPANSION JOINT FILLER MATERIAL (PMF) AT ALL INTERSECTION AND AT STOP OF EACH PLACEMENT.
- 3. CONCRETE SHALL ATTAIN A MINIMUM fc = 4,000 PSI @ 28 DAYS.

7 CONCRETE SIDEWALK



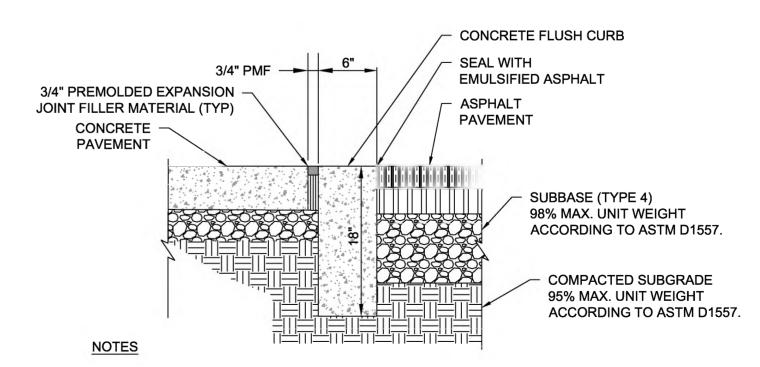
2 STANDARD DUTY ASPHALT PAVEMENT SECTION





- PROVIDE 3/4" PREMOLDED EXPANSION JOINT FILLER MATERIAL (PMF) AT ALL INTERSECTION AND AT STOP OF EACH PLACEMENT.
- 2. CONCRETE SHALL ATTAIN A MINIMUM fc = 4,000 PSI @ 28 DAYS.

5 4" CONCRETE CURB DETAIL



- PROVIDE 3/4" PREMOLDED EXPANSION JOINT FILLER MATERIAL (PMF) AT ALL INTERSECTION AND AT STOP OF EACH PLACEMENT.
- 2. CONCRETE SHALL ATTAIN A MINIMUM fc = 4,000 PSI @ 28 DAYS.

8 CONCRETE FLUSH CURB

APPLICANT

EMPIRE RESORTS REAL ESTATE I, LLC 204 STATE ROUTE 17B MONTICELLO, NY 12701

SITE/CIVIL ENGINEER

AKRF ENGINEERING, F

AKRF ENGINEERING, P.C. 34 SOUTH BROADWAY, SUITE 401 WHITE PLAINS, NY 10601 (914) 949-7336

SURVEYOR

CONTRACTORS' LINE & GRADE SOUTH, LLC 23 NEPPERHAN AVENUE ELMSFORD, NY 10523 (914) 347-3141

SURVEYOR

INSITE ENGINEERING, SURVEYING, & LANDSCAPE ARCHITECTURE, P.C. 3 GARRET PLACE CARMEL, NY. 10512 (845) 225-9690



REVISIONS

No. DATE DESCRIPTION

PROJECT

MONSTER GOLF
MAINTENANCE BUILDING
FINAL DESIGN

DRAWN BY	CHECKED BY
JWH	SK
SCALE	DATE
AS NOTED	06/28/2019

SHEET TITLE

DETAILS

SHEET NO.

C-903

SHEET 12 OF 18