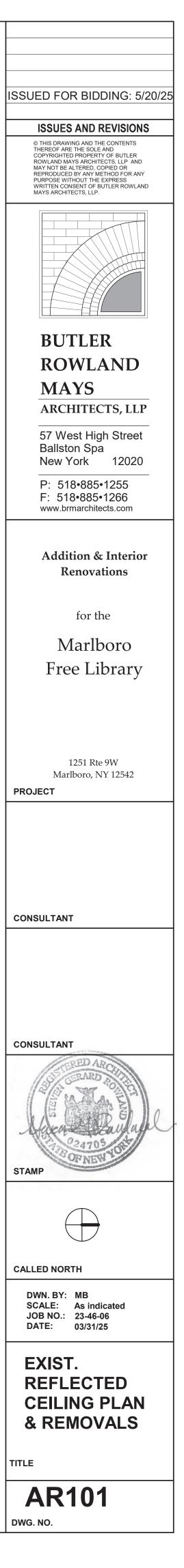
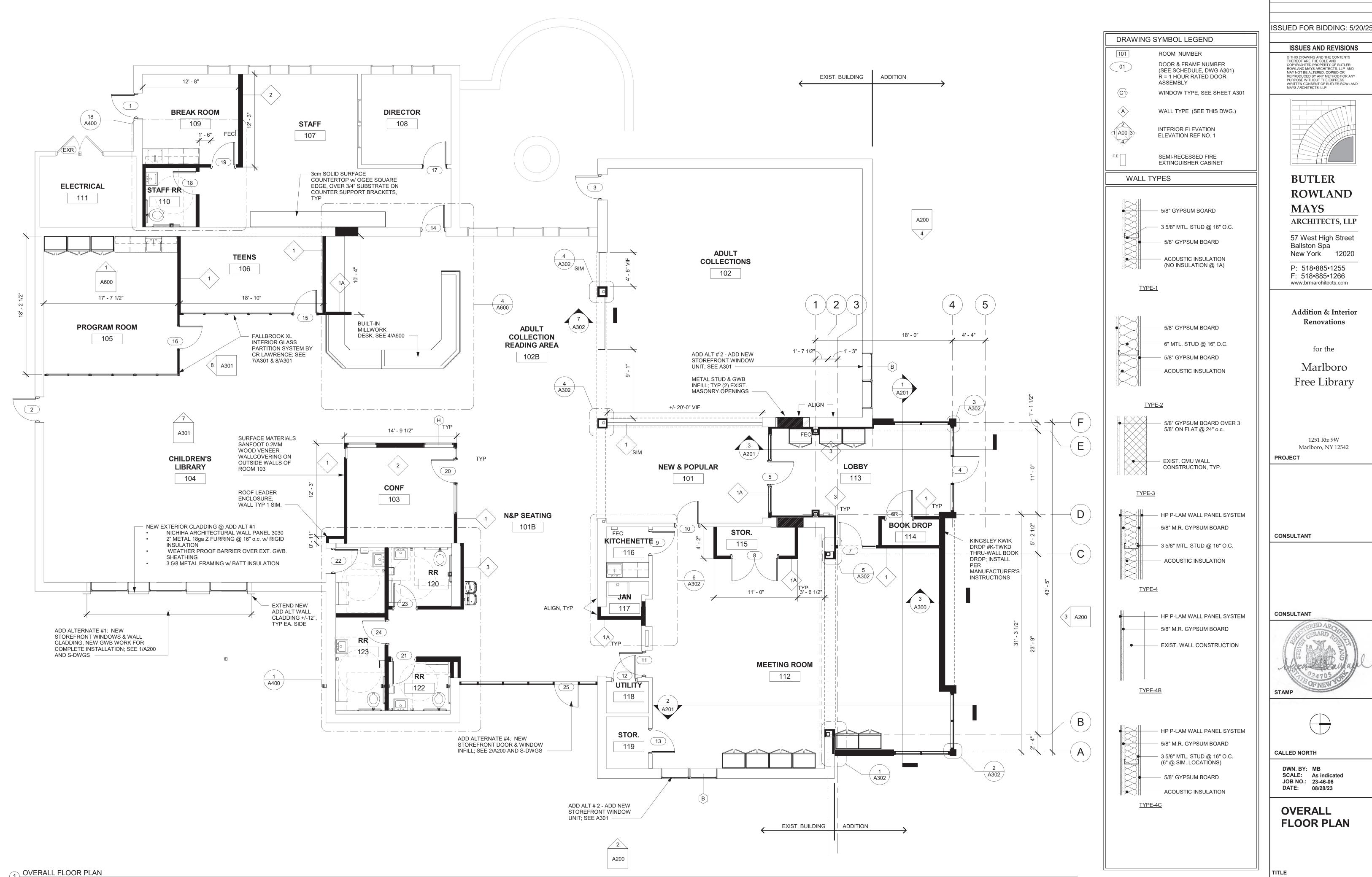
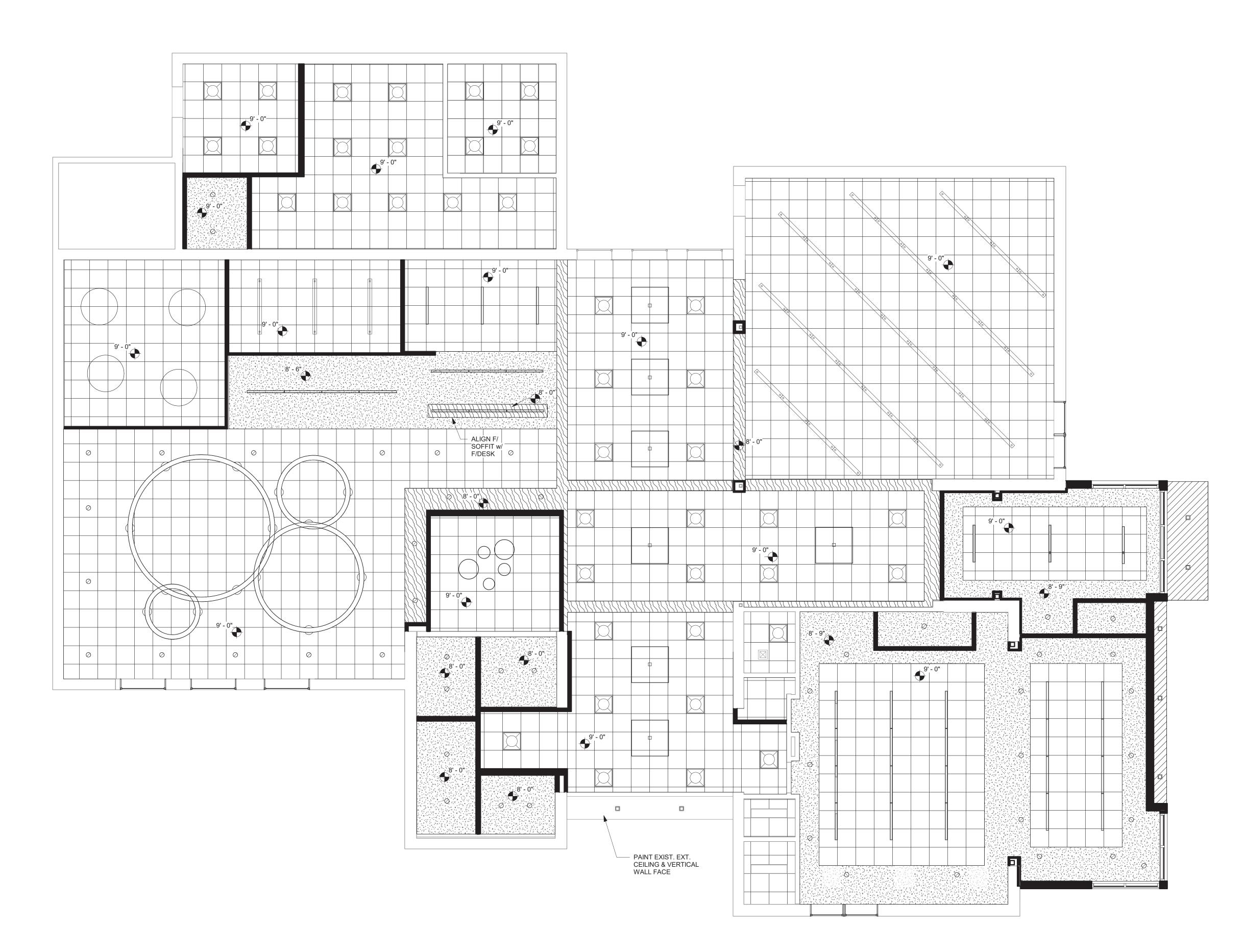


GENERAL REMOVAL NOTES 1 ALL FINISH CEILING SYSTEMS TO BE REMOVED IN ENTIRETY; COORD. w/ M & E DRAWINGS 2 ALL MECHANICAL SYSTEM DIFFUSERS AND ETC. TO BE REMOVED; COORD. w/ M DRAWINGS 3 ALL LIGHT FIXTURES TO BE REMOVED; COORD. w/ M DRAWINGS 4 REFER TO E DRAWINGS FOR FIRE ALARM, SECURITY SYSTEM, AND OTHER ELECTRICAL REMOVALS WORK 5 EXACT LOCATIONS AND QUANTITIES SHOULD BE FIELD VERIFY FOR ALL SYSTEMS, DEVICES, EQUIPMENT, ETC. NOTED FOR REMOVAL

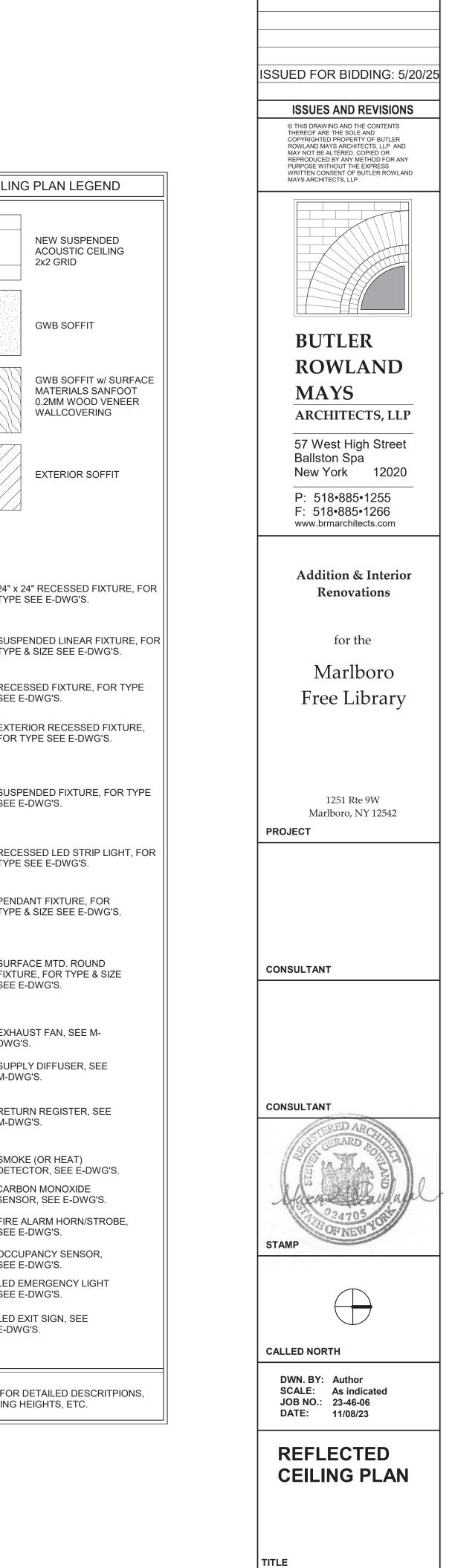




OVERALL FLOOR PLAN A100 DWG. NO.



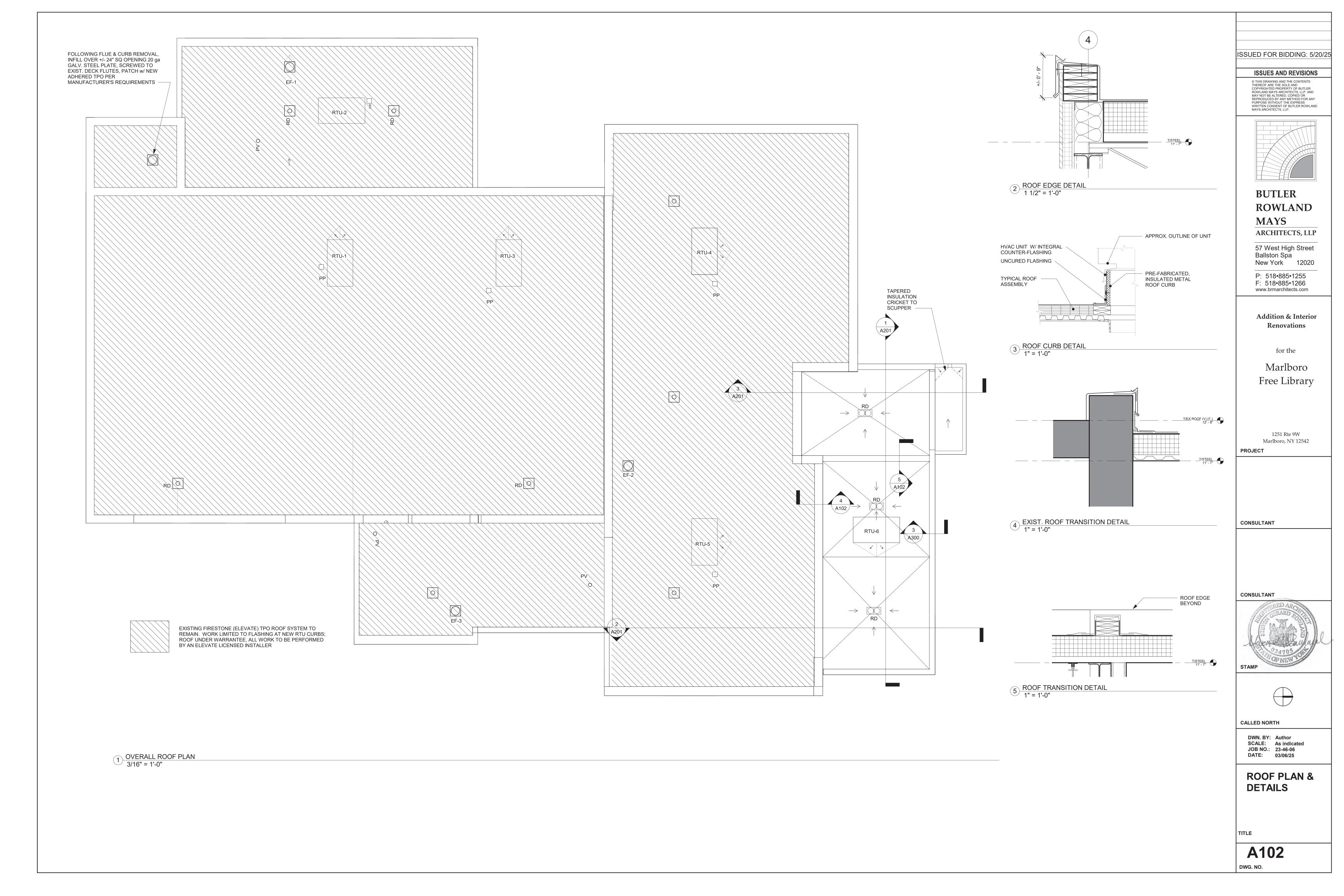
1 REFLECTED CEILING PLAN 3/16" = 1'-0"

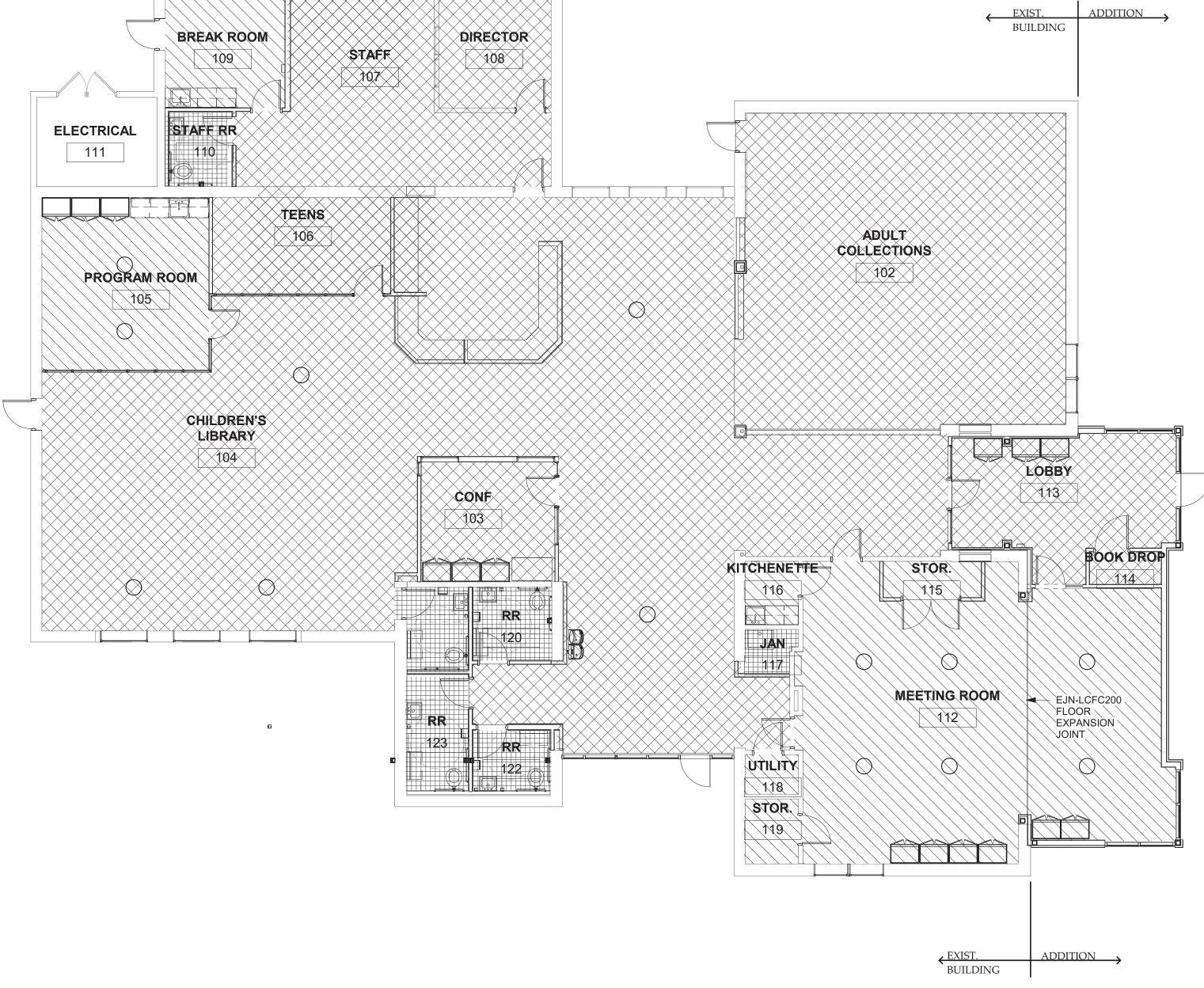


A101

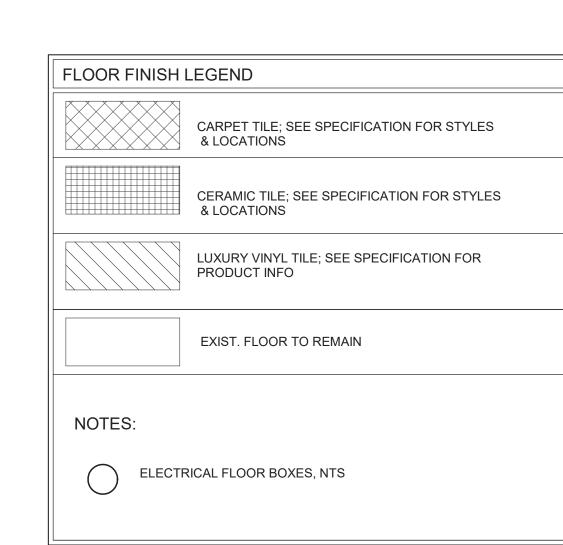
DWG. NO.


REFLECTED C	EILING PLAN LEGEND
	NEW SUSPENDED ACOUSTIC CEILING 2x2 GRID
	GWB SOFFIT
	GWB SOFFIT w/ SURFACE MATERIALS SANFOOT 0.2MM WOOD VENEER WALLCOVERING
	EXTERIOR SOFFIT
	24" x 24" RECESSED FIXTURE, FOR TYPE SEE E-DWG'S.
<u> </u>	SUSPENDED LINEAR FIXTURE, FOR TYPE & SIZE SEE E-DWG'S.
\bigcirc	RECESSED FIXTURE, FOR TYPE SEE E-DWG'S.
	EXTERIOR RECESSED FIXTURE, FOR TYPE SEE E-DWG'S.
	SUSPENDED FIXTURE, FOR TYPE SEE E-DWG'S.
	RECESSED LED STRIP LIGHT, FOR TYPE SEE E-DWG'S.
	PENDANT FIXTURE, FOR TYPE & SIZE SEE E-DWG'S.
	SURFACE MTD. ROUND FIXTURE, FOR TYPE & SIZE SEE E-DWG'S.
EF	EXHAUST FAN, SEE M- DWG'S.
	SUPPLY DIFFUSER, SEE M-DWG'S.
	RETURN REGISTER, SEE M-DWG'S.
(s) $\langle co \rangle$	SMOKE (OR HEAT) DETECTOR, SEE E-DWG'S. CARBON MONOXIDE SENSOR, SEE E-DWG'S.
V F	FIRE ALARM HORN/STROBE, SEE E-DWG'S.
	OCCUPANCY SENSOR, SEE E-DWG'S. LED EMERGENCY LIGHT SEE E-DWG'S.
\bigotimes_{\perp}	LED EXIT SIGN, SEE E-DWG'S.
	'S FOR DETAILED DESCRITPIONS, NTING HEIGHTS, ETC.





							WA	ALLS				PAINT	CEI	ILING	REMARKS	
	ROOM NAME	FLOOR	BASE	NOF	RTH	EA	AST	-	UTH	WE	ST				-	
NO				MAT.	FIN.	MAT.	FIN.	MAT.	FIN.	MAT.	FIN.	WALLS	TYPE	FIN.		
													GWB/A			
100	CIRC DESK	CPT	RB	GWB	PT	GWB	PT	GWB	PT	GWB	PT		CT	PT/FF		
-	NEW & POPULAR	CPT	RB	GWB	PT	GWB	PT	GWB	PT	GWB	PT					
	N&P SEATING	CPT	RB	GWB	PT	GWB	PT	GWB	PT	EX	PT		1.0T			
	ADULT COLLECTIONS ADULT COLLECTION READING AREA	CPT CPT	RB RB	EX/GWB	PT PT	EX/GWB GWB	PT PT	GWB GWB	PT PT	EX EX	PT PT		ACT	FF		
	CONF	CPT	RB	GWB	PT	GWB	PT	GWB	PT	GWB	PT PT		ACT	FF		
	CHILDREN'S LIBRARY	CPT	RB	GWB	PT	EX/GWB	PT	EX	PT	GWB	PT		ACT	FF		
105	PROGRAM ROOM	LVT	RB	GWB	PT	GWB	PT	EX	PT	GWB	PT		ACT	FF		
106	TEENS	CPT	RB	GWB	PT	GWB	PT	GWB	PT	EX	PT		ACT	FF		
	STAFF	CPT	RB	EX	PT	EX	PT	EX/GWB	PT	EX	PT		ACT	FF		
	DIRECTOR	CPT	RB	EX	PT	EX	PT	EX	PT	EX	FF		ACT	FF		
109	BREAK ROOM	LVT	RB	GWB	PT	GWB	PT	EX		EX	FF		ACT	FF		
110	STAFF RR	СТ	RB	MR/PLWC	PT/FF	MR/PLW C	PT/FF	MR/PLW C	PT/FF	MR/PLW C	PT/FF		GWB	PT		
111	ELECTRICAL	CONC	RB	EX		EX		EX		EX			EX			
112	MEETING ROOM	LVT	RB	GWB	PT	GWB	PT	GWB	PT	GWB	PT		GWB/A CT	PT/FF		
113	LOBBY	СРТ	RB	GWB	PT	GWB	PT	GWB	PT	GWB	PT		GWB/A	PT/FF		
				_									CT			
	BOOK DROP STOR.	CPT LVT	RB RB	GWB GWB	PT PT	GWB GWB	PT PT	GWB GWB	PT PT	GWB GWB	PT PT		GWB	PT		
	KITCHENETTE	LVT	RB	EX	PT	EX	PT	EX	PT	EX	PT PT		EX	PT		
													EX/GW			
117	JAN	СТ	RB	EX/GWB	PT	GWB	PT	EX/GWB	PT		FF		В	PT		
118	UTILITY	LVT	RB	EX	PT	EX	PT	EX	PT	EX	PT		EX			
119	STOR.	LVT	RB	EX	PT	EX	PT	EX	PT	EX	PT		EX			
120	RR	СТ	RB	MR/PLWC	PT/FF	MR/PLW C	PT/FF	MR/PLW C	PT/FF	MR/PLW C	PT/FF		GWB	PT		
121	RR	СТ	RB	MR/PLWC	PT/FF	MR/PLW C	PT/FF	MR/PLW C	PT/FF	MR/PLW C	PT/FF		GWB	РТ		
122	RR	СТ	RB	MR/PLWC	PT/FF	MR/PLW	PT/FF	MR/PLW	PT/FF	MR/PLW	PT/FF		GWB	PT		
						C MR/PLW										
123	RR	СТ	RB	MR/PLWC	PT/FF	C	PT/FF	C	PT/FF	C	PT/FF		GWB	PT		
		I						-		4		1			L	
NOT	E0.						EY:									
1.						A	ACT ACOUSTIC CEILING TILE					F	FF FACTORY FINISH			
2.	 OTHERWISE. CONFIRM PATTERNS WITH ARCHITECT PRIOR TO INSTALLATION. 3. SEE PLUMBING DRAWINGS FOR FLOOR DRAIN AND CLEAN-OUT INFORMATION. 4. SEE ELECTRICAL DRAWINGS FOR FLOOR OUTLET INFORMATION. 5. SEE SITE AND STRUCTURAL DRAWINGS FOR EXTERIOR CONCRETE SLAB DETAILS. 6. ALL RUNNING TRIMS TO RECEIVE PAINT COLOR P1. 7. ALL HOLLOW METAL FRAMES TO RECEIVE PAINT COLOR P2. 8. ALL FINISHES TO BE CLASS A. 						PT				ICATION	FOR F	RB RESILIENT BASE			
								PRODUC	I SELE	JION)		G	GWB or G GYPSUM WALL BOARD			
							IR	MOISTU	RE RESI	STANT GW	/B					
							т	CERAM		EE SPECI			VWCVINYL WALL COVERINGWDWOOD			
7.										ELECTION						
8. 9.																
10.	ALL EXISTING WOOD TRIMS TO BE AND	ARPET TO BE CLASS 1. XISTING WOOD TRIMS TO BE AND RECEIVE NEW TRIM PAINT COLOR 3.						C CONCRE				L	LVT LUXURY VINYL TILE PLWC PLASTIC LAMINATE WALL COVERING			
11.	EXISTING MAIN LEVEL CEILING TO RECE CEILING TO RECEIVE PAINT COLOR 5 & A						PT or P PAINTED					F				
							x	FYICTIN	2					WET W	ALL PRO BY WILSONART	
12.	 COLOR 6 IN ROOM 209 AND PAINT COLOR 7 IN ALL OTHER LOCATIONS. PAINT ALL EXPOSED PLUMBING PIPING (INSULATED AND NON-INSULATED), EXPOSED FIRE PROTECTION PIPING, AND ELECTRICAL CONDUITS WITH CEILING; PAINT EXPOSED DUCTWORK - 1 ACCENT PAINT COLOR FOR SUPPLY AND 1 ACCENT PAINT COLOR FOR RETURN. 						EX EXISTING									





for the

Marlboro Free Library

1251 Rte 9W Marlboro, NY 12542 PROJECT

CONSULTANT

CONSULTANT

STAMP



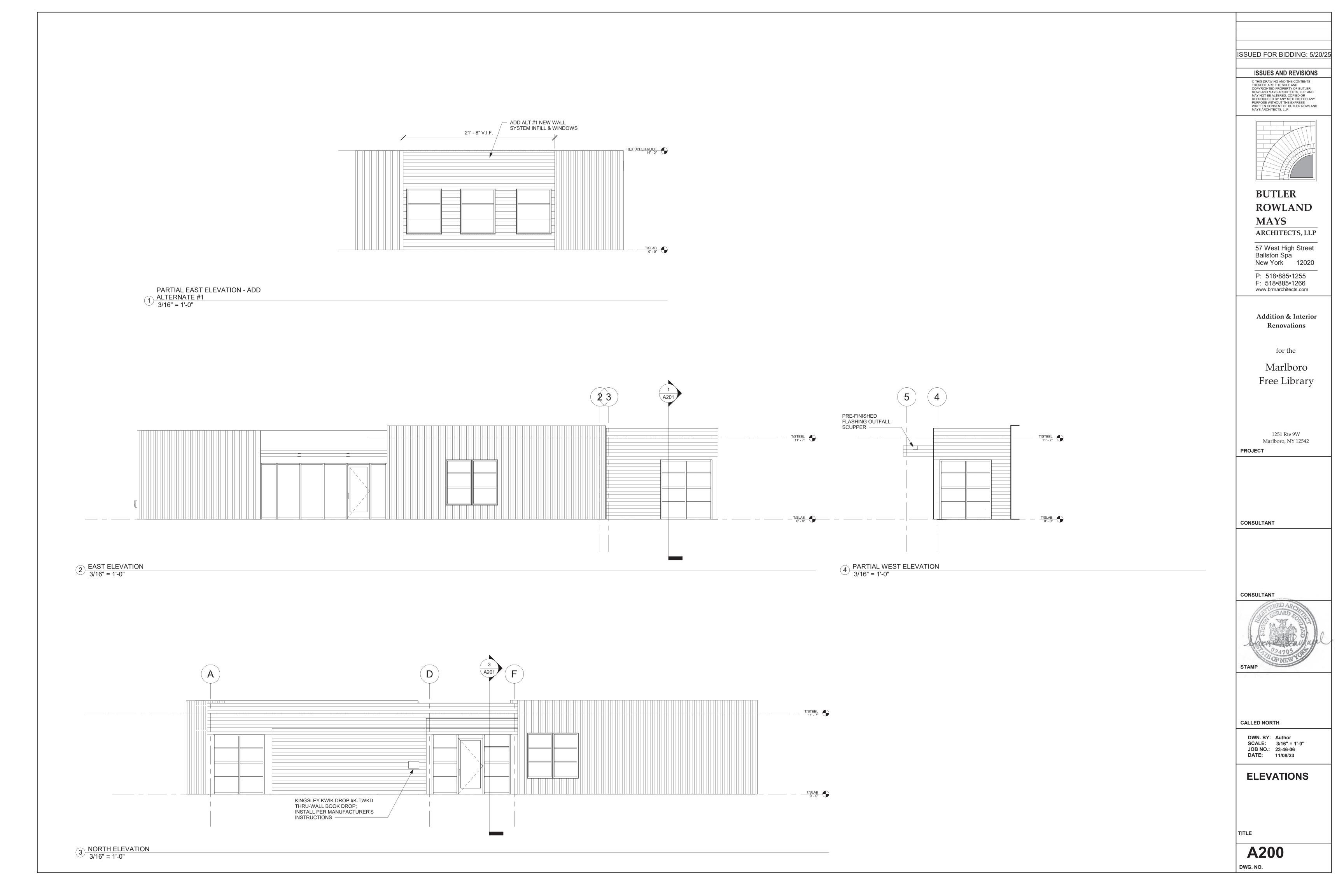
CALLED NORTH

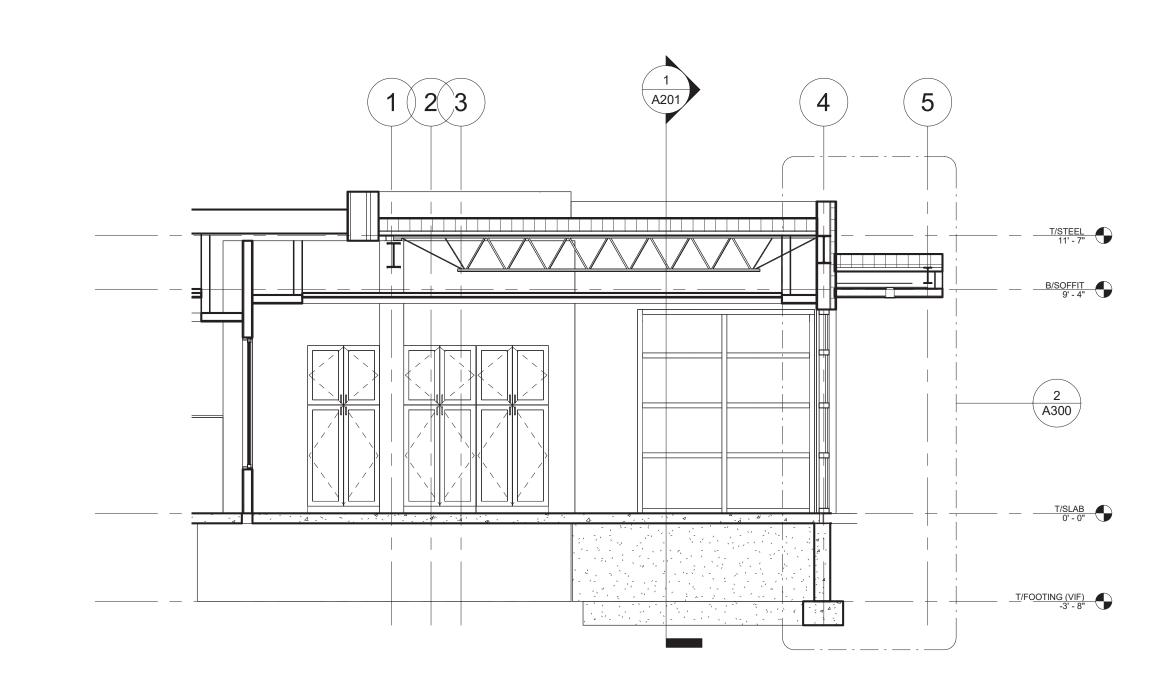
DWN. BY: Author SCALE: As indicated JOB NO.: 23-46-06 DATE: 03/28/19

FLOOR FINISH PLAN

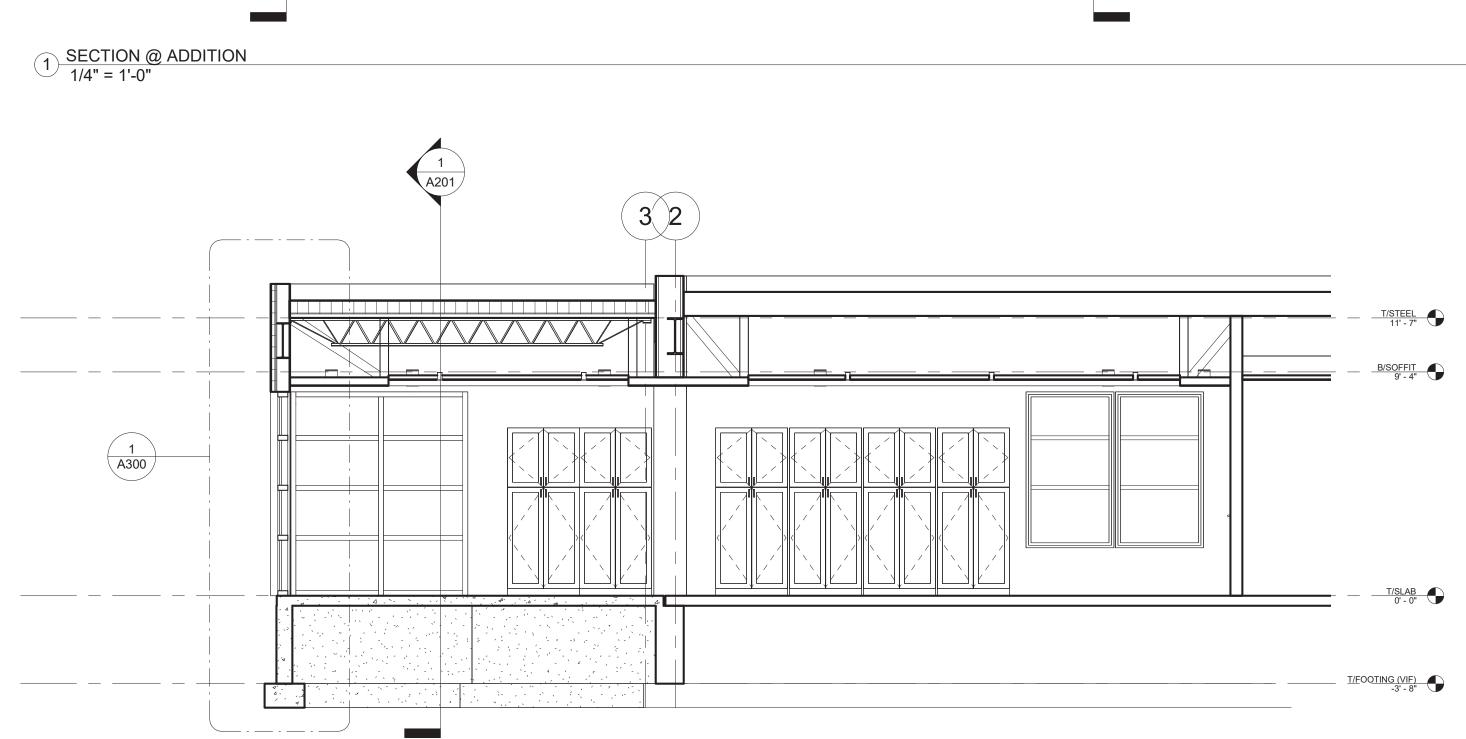
TITLE

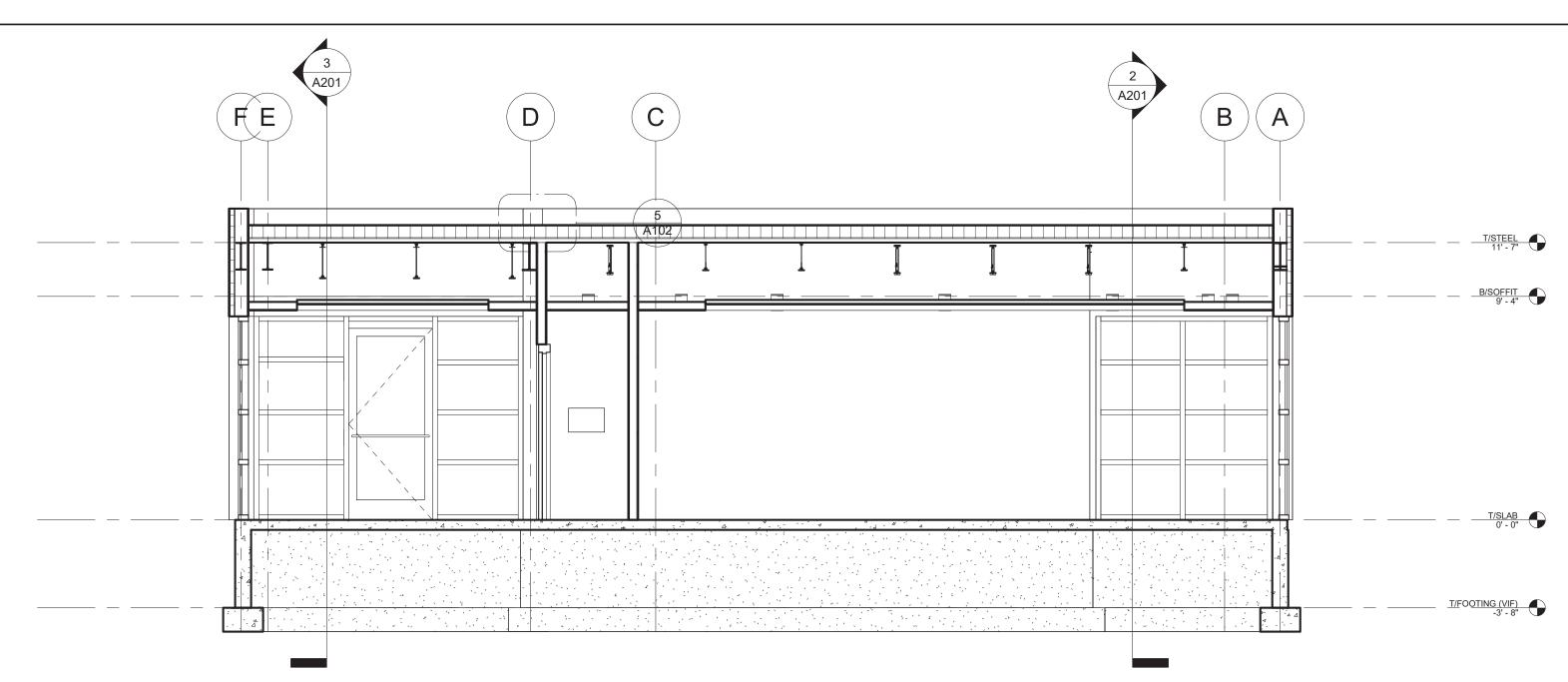


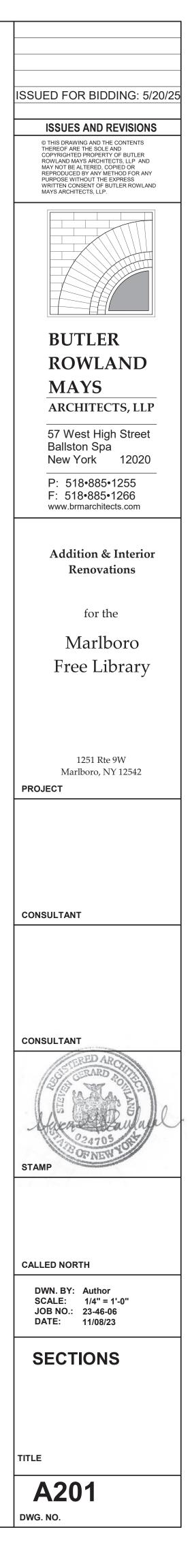


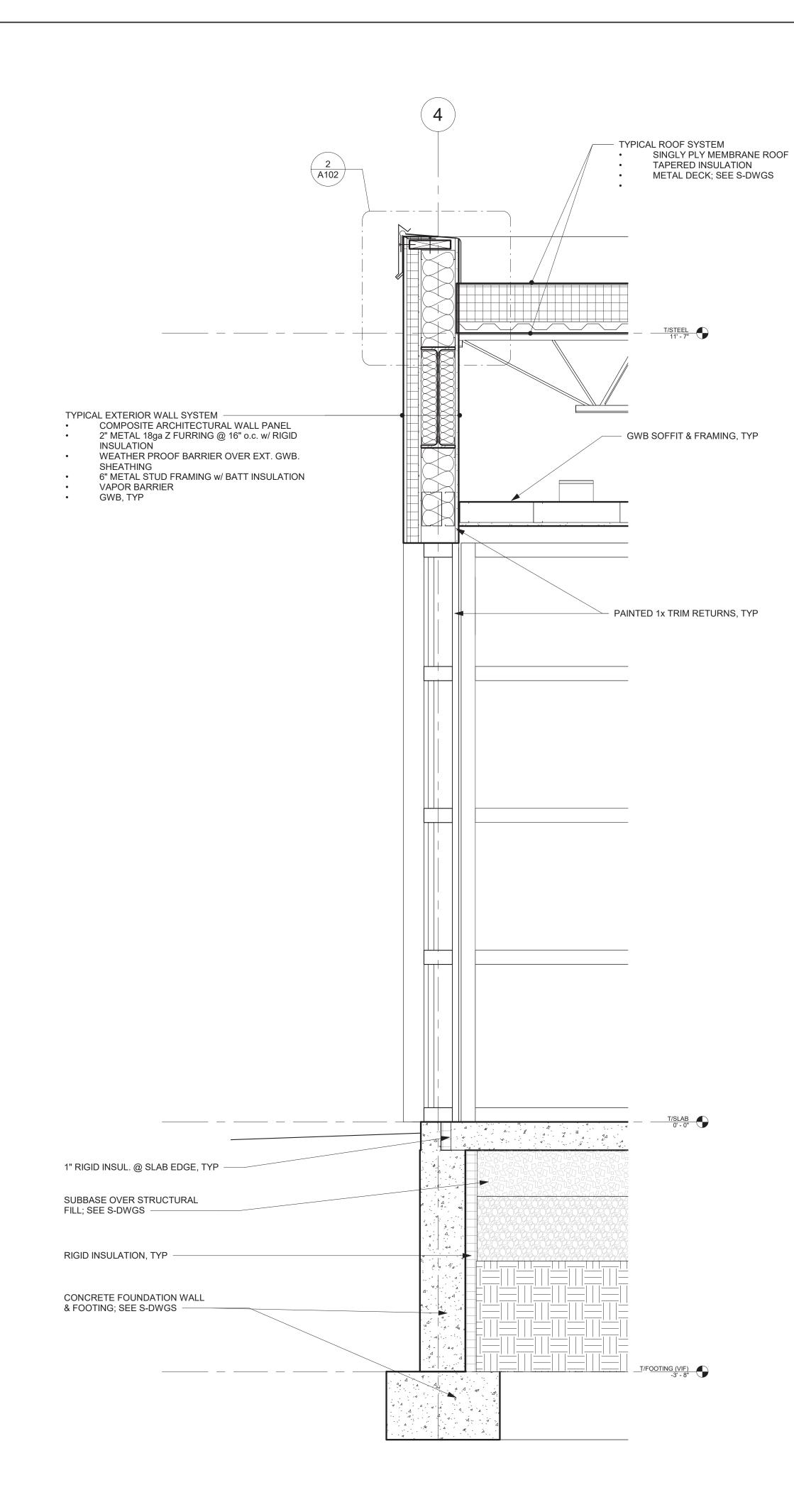


2 SECTION @ MEETING ROOM 1/4" = 1'-0"





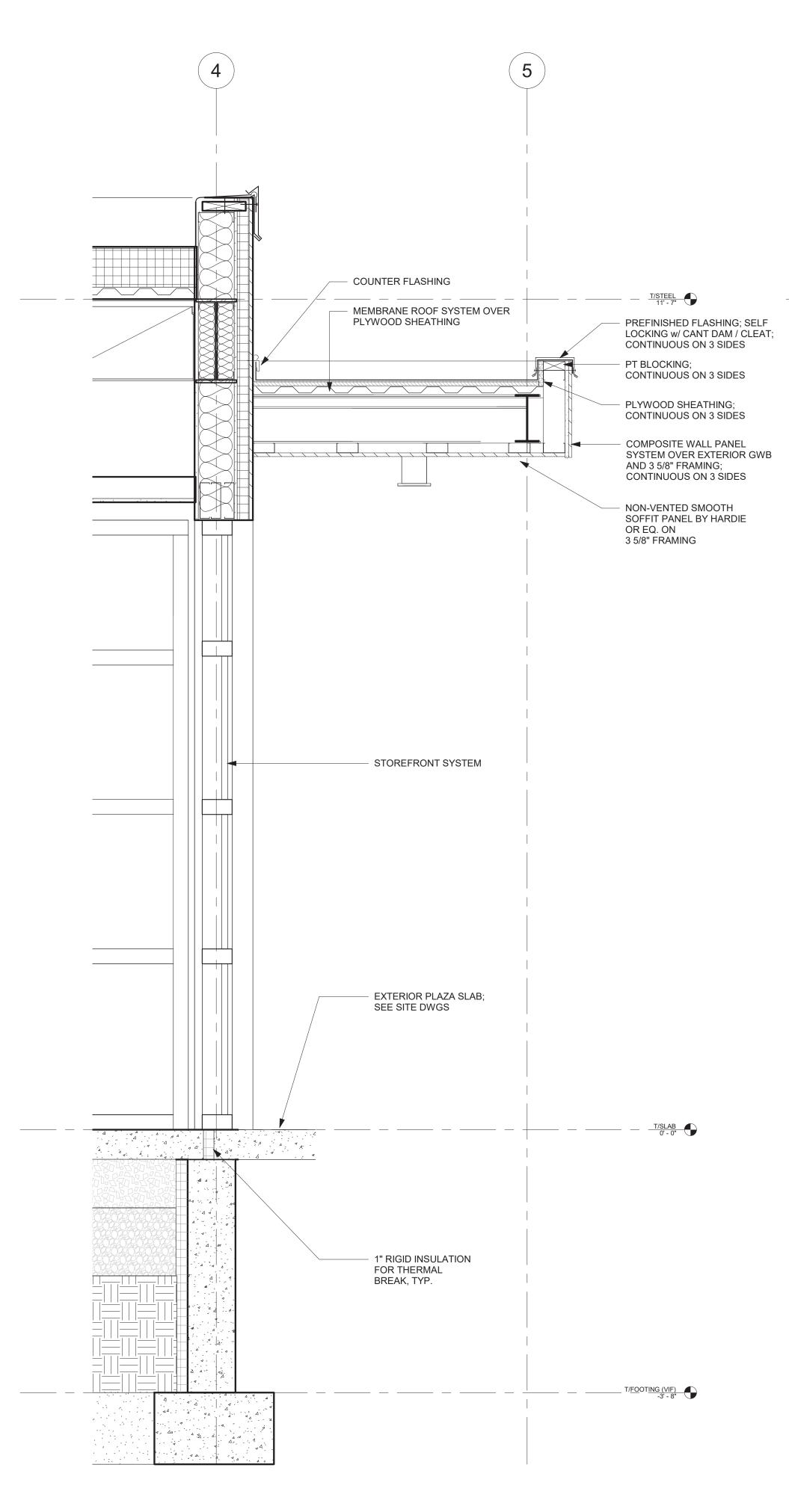





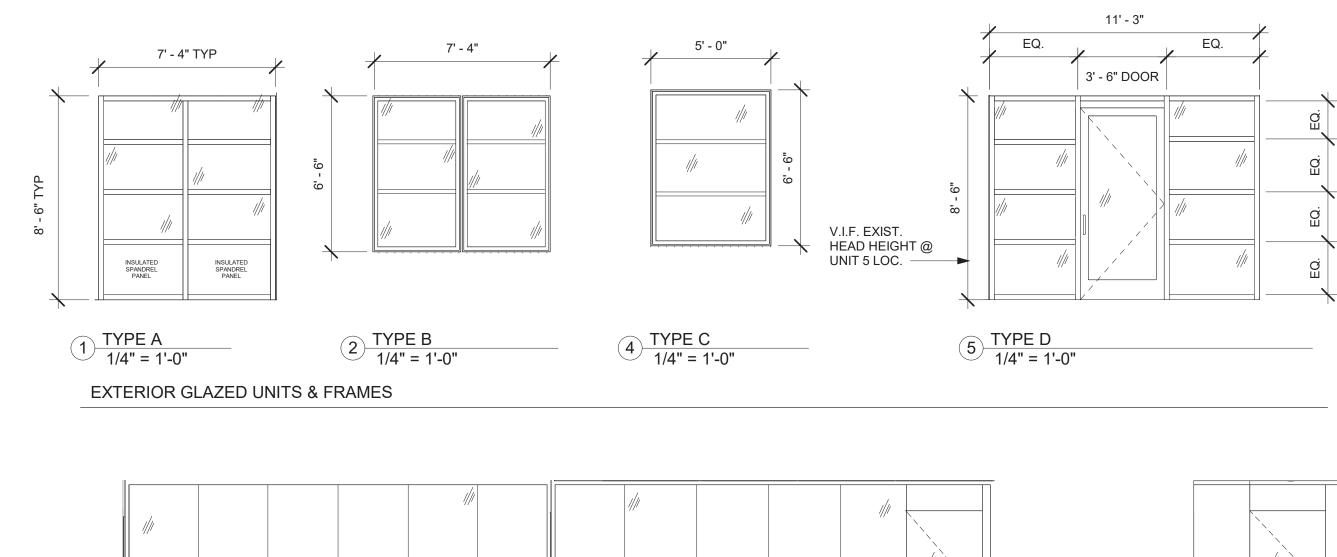
1 WALL SECTION 1" = 1'-0"









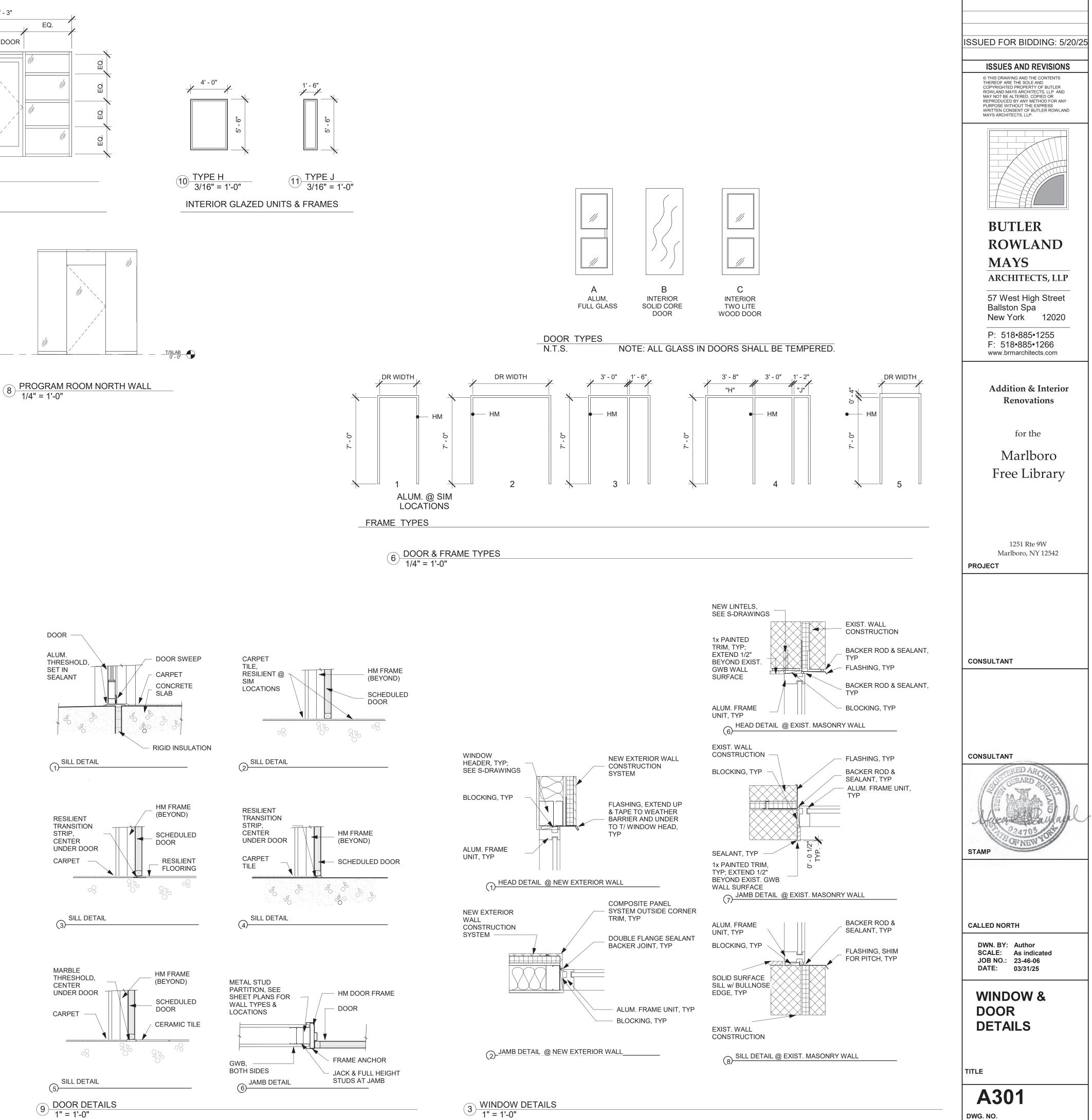


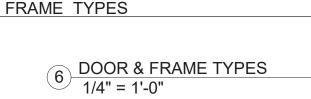


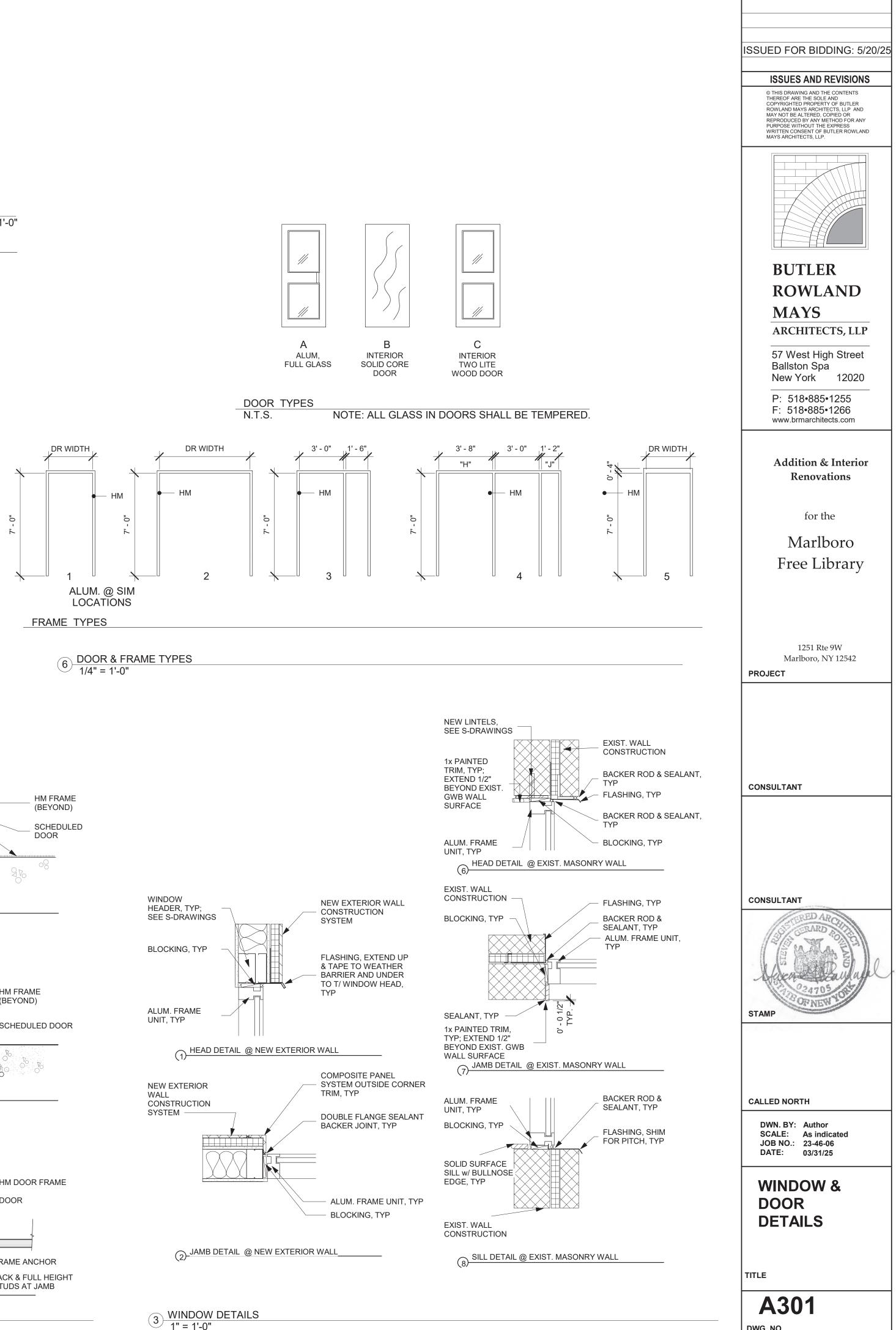
7 WALL 1/4" = 1'-0"

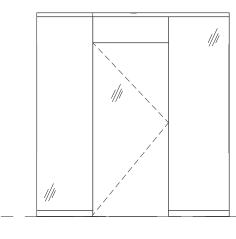
PROVIDE LAMINTED GLAZING, HARDWARE, & ALL COMPONENTS FOR COMPLETE SYSTEM INSTALLATION

B 2 C 10 N 2 C 2 C 10 N	BREAKROOM CHILDREN'S LIBRARY ADULT COLLECTIONS LOBBY LOBBY BOOK DROP MEETING ROOM STORAGE	ELEV TYPE A A A A A B C	Width 3' - 0" 3' - 0" 3' - 0" 3' - 6" 3' - 0"	Height 8' - 0" 7' - 0" 8' - 0"	DOOR MATERIAL ALUM ALUM ALUM	Frame Type 1 SIM 1 SIM	Frame Material ALUM ALUM	JAMB EX EX	SILL 1 SIM 1	Comments
B 2 C 1 C 3 A 4 L 5 L 6R B 7 N 8 S 9 K 10 N	BREAKROOM CHILDREN'S LIBRARY ADULT COLLECTIONS LOBBY LOBBY BOOK DROP MEETING ROOM STORAGE	A A A A B	3' - 0" 3' - 0" 3' - 6"	7' - 0" 8' - 0"	ALUM					
B 2 C 1 C 3 A 4 L 5 L 6R B 7 N 8 S 9 K 10 N	BREAKROOM CHILDREN'S LIBRARY ADULT COLLECTIONS LOBBY LOBBY BOOK DROP MEETING ROOM STORAGE	A A A A B	3' - 0" 3' - 0" 3' - 6"	7' - 0" 8' - 0"	ALUM					
L 3 A C 4 L 5 L 6R B 7 N 8 S 9 K 10 N	LIBRARY ADULT COLLECTIONS LOBBY LOBBY BOOK DROP MEETING ROOM STORAGE	A A A B	3' - 0" 3' - 6"	8' - 0"		1 SIM	ALUM	EX	1	
C 4 L 5 L 6R B 7 N 8 S 9 K 10 N	COLLECTIONS LOBBY LOBBY BOOK DROP MEETING ROOM STORAGE	A A B	3' - 6"		ALUM					
5 L 6R B 7 N 8 S 9 K 10 N	LOBBY BOOK DROP MEETING ROOM STORAGE	A B				1 SIM	ALUM	EX	1	
6R B 7 N 8 S 9 K 10 N	BOOK DROP MEETING ROOM STORAGE	В	3' - 0"	8' - 0"	ALUM	1 SIM	ALUM	2	1	
7 N 8 S 9 K 10 N	MEETING ROOM STORAGE		-	7' - 0"	ALUM	D	ALUM	2	2	
8 S 9 K 10 N	STORAGE	С	3' - 6"	7' - 0"	WD	D	HM	1 SIM	2	1 HR RATED UNIT
9 K 10 N			3' - 0"	7' - 0"	WD	3	HM	1 SIM	3	
9 K 10 N	KITCHENETTE	В	6' - 0"	7' - 0"	WD	2	HM		2 SIM	
		В	3' - 0"	7' - 0"	WD	EX	HM	EX	2 SIM	RE-USE EXIST. HM FRAME
11 N	MEETING ROOM	С	3' - 0"	7' - 0"	WD	EX	HM	EX	3	RE-USE EXIST. HM FRAME
	MEETING ROOM	С	3' - 0"	8' - 0"	WD	EX	HM	EX	3	RE-USE EXIST. HM FRAME
12 U	JTILITY	В	3' - 0"	7' - 0"	WD	EX	HM	EX	3	RE-USE EXIST. HM FRAME
13 S	STOR.	В	3' - 0"	7' - 0"	WD	EX	НМ	EX	2 SIM	RE-USE EXIST. HM FRAME
	STAFF WORKROOM	С	3' - 0"	7' - 0"	WD	1	НМ	EX	2	RE-USE EXIST. HM FRAME
15 T	TEENS		3' - 0"	7' - 0"	FALBROO K SYS	FALBRO OK SYS		N/A	2	COORD. KEYING
	PROGRAM ROOM		3' - 0"	7' - 0"	FALBROO K SYS	FALBRO OK SYS		N/A	3	COORD. KEYING
17 D	DIRECTOR	С	3' - 0"	7' - 0"	WD	EX	НМ	EX	2	RE-USE EXIST. HM FRAME
-	STAFF RESTROOM	В	3' - 0"	7' - 0"	WD	1	НМ	2	5	
19 B	BREAKROOM	С	3' - 0"	7' - 0"	WD	1	HM	2	3	
	CONFERENCE	C	3' - 0"	7' - 0"	WD	K	HM	2	2	
		B	3' - 0"	7' - 0"	WD	1	HM	2	5	
		B	3' - 0"	7' - 0"	WD	1	HM	2	5	+
		B	3' - 0"	7' - 0"	WD	1	HM	2	5	
		B	3' - 0"	7' - 0"	WD	1	HM	2	5	
		A	3' - 1 1/2"	7' - 7"	ALUM	1 SIM	ALUM	EX	1	+
27 J.		В	3' - 0"	7' - 0"	WD	1	HM	2	5	
EXR E		EX				1		1	1	



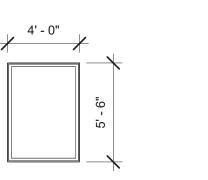


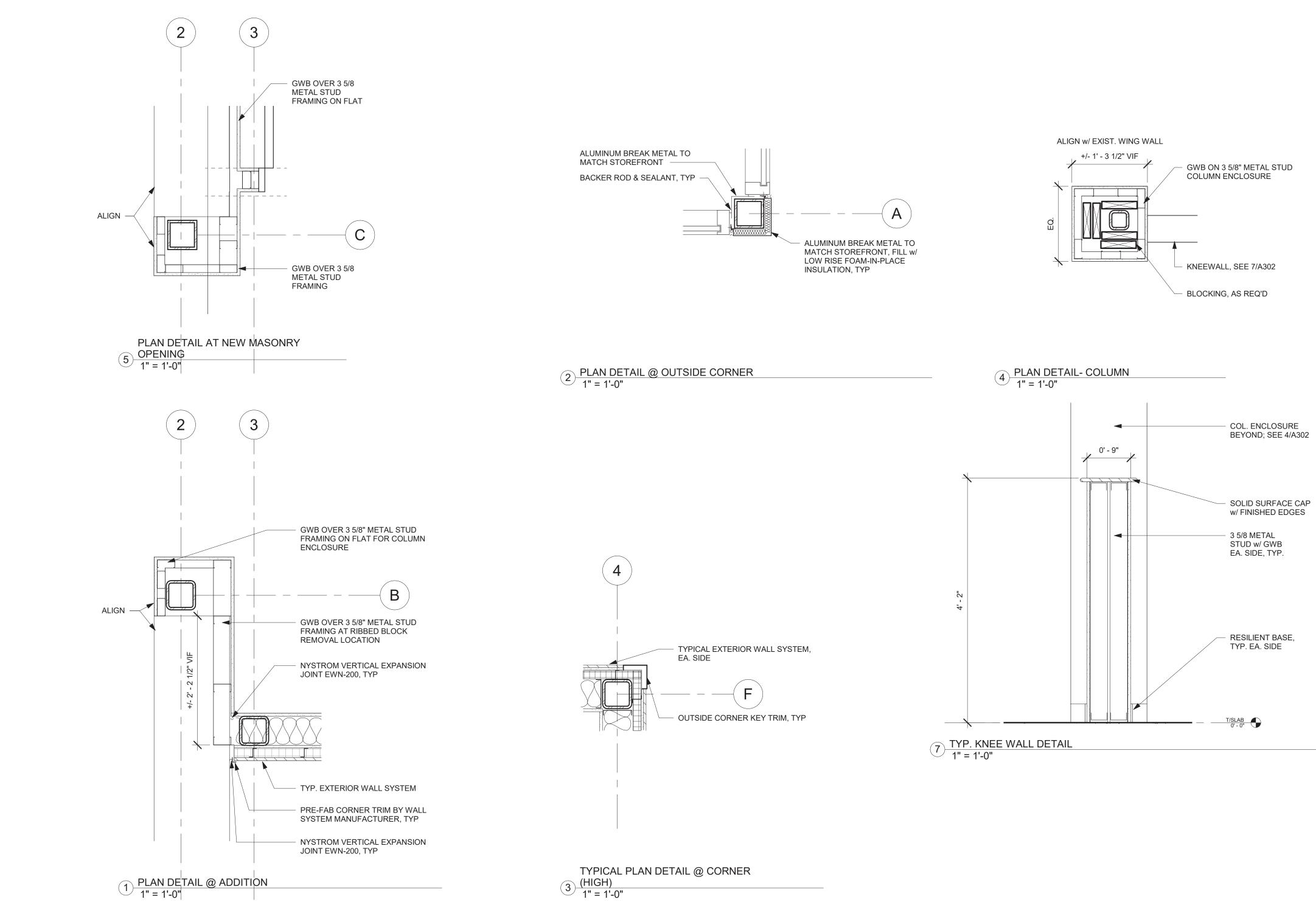


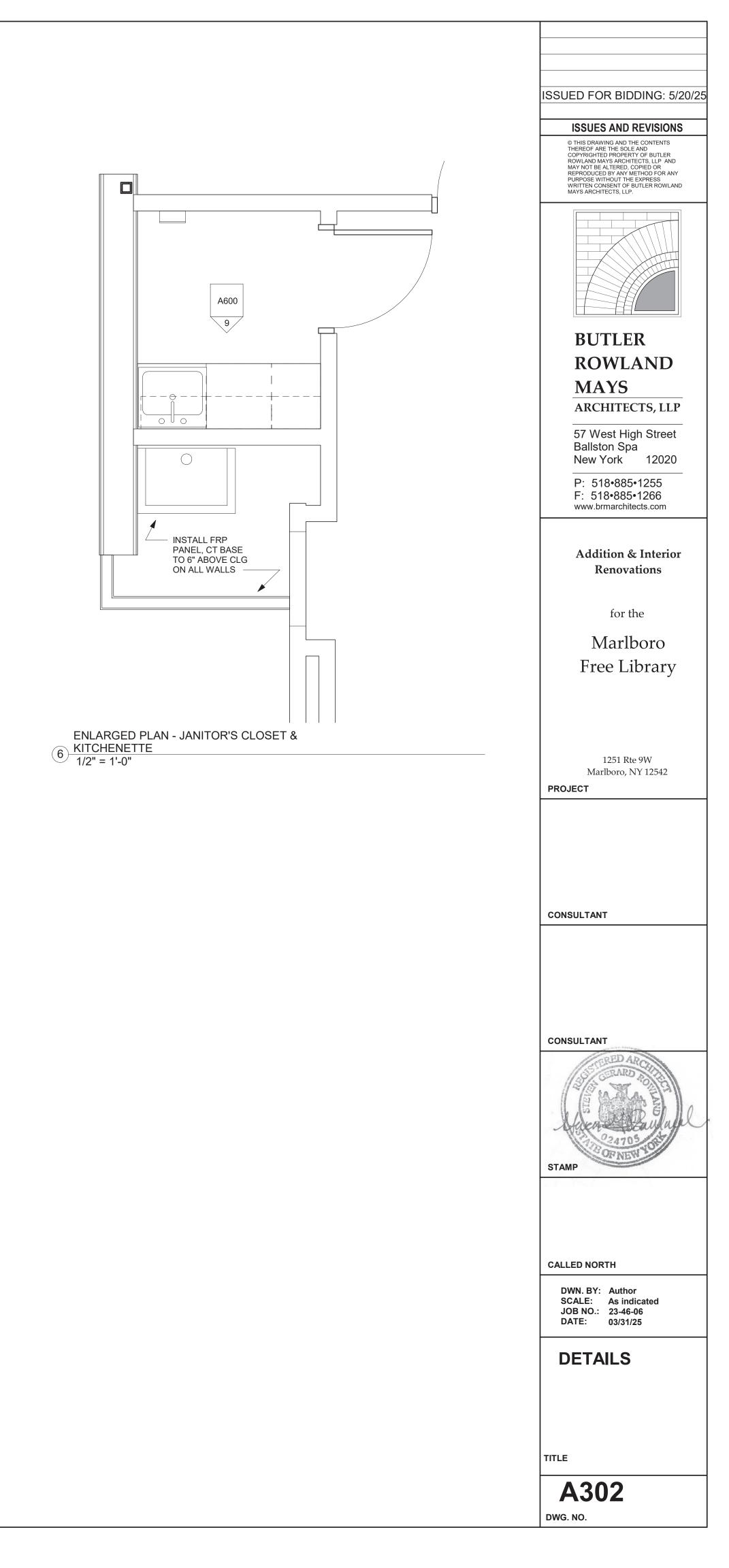


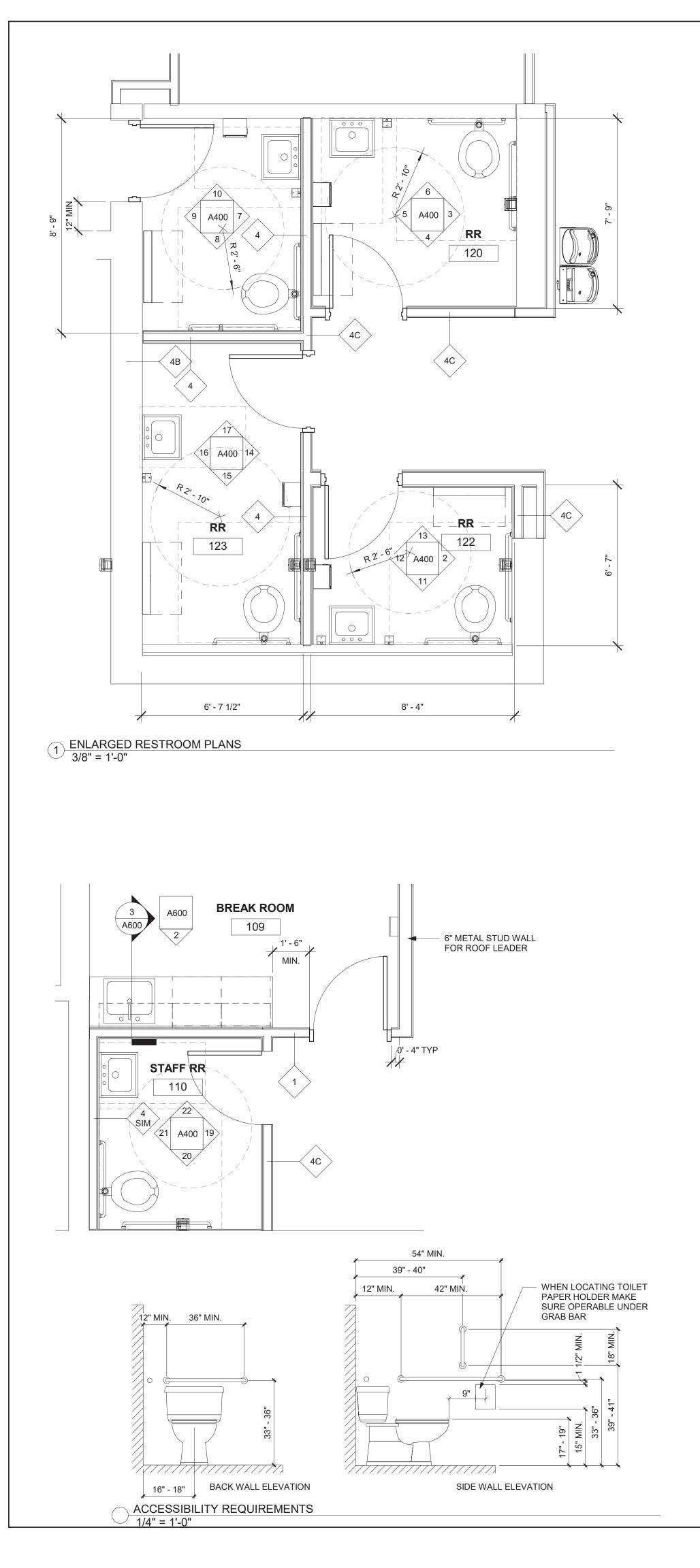


T/SLAB 0' - 0"






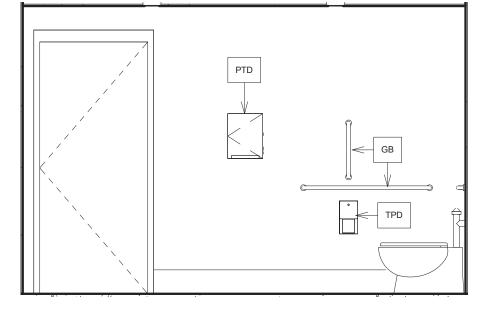




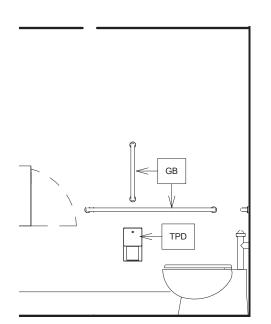
19 STAFF RR NORTH ELEVATION 3/8" = 1'-0"



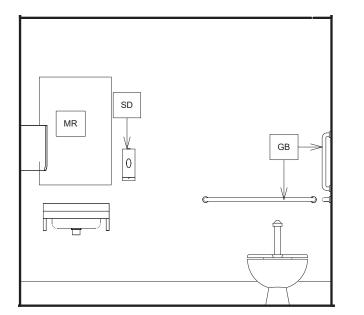
(14) RR 123 NORTH ELEVATION 3/8" = 1'-0"



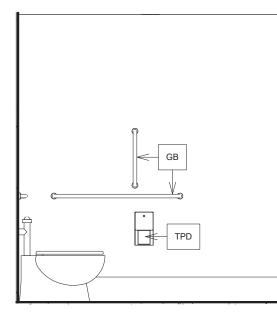
2 RR 122 NORTH ELEVATION 3/8" = 1'-0" (1) RR 122 EAST ELEVATION 3/8" = 1'-0"



7 RR 121 NORTH ELEVATION 3/8" = 1'-0"



3 RR 120 NORTH ELEVATION 3/8" = 1'-0"



- GB

(4) RR 120 EAST ELEVATION 3/8" = 1'-0"

GB

8 RR 121 EAST ELEVATION 3/8" = 1'.0"

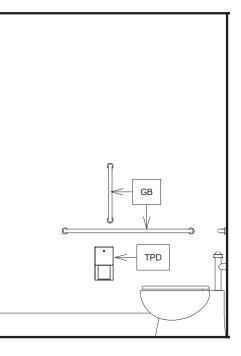
MR

3/8" = 1'-0"

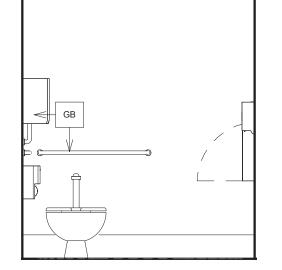
SD

<── GB

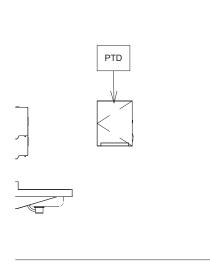
 $20 \frac{\text{STAFF RR EAST ELEVATION}}{3/8" = 1'-0"}$



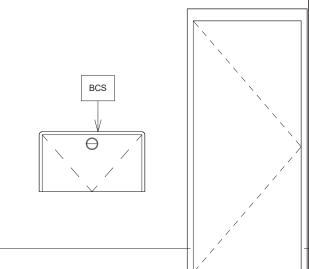
(15) RR 123 EAST ELEVATION 3/8" = 1'-0"

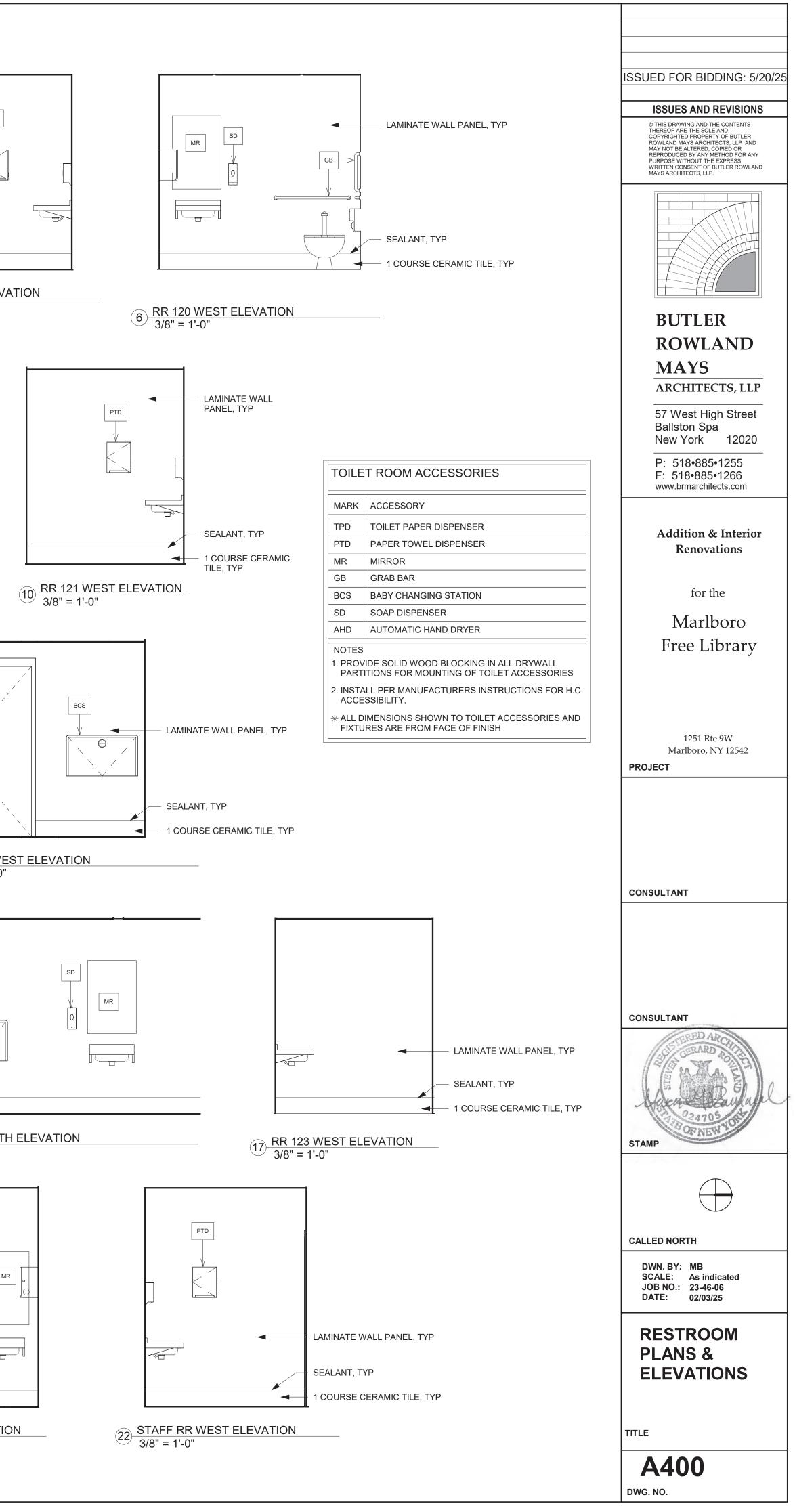


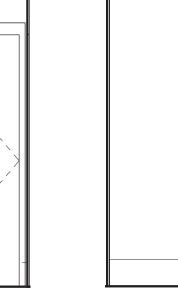
(12) RR 122 SOUTH ELEVATION 3/8" = 1'-0"

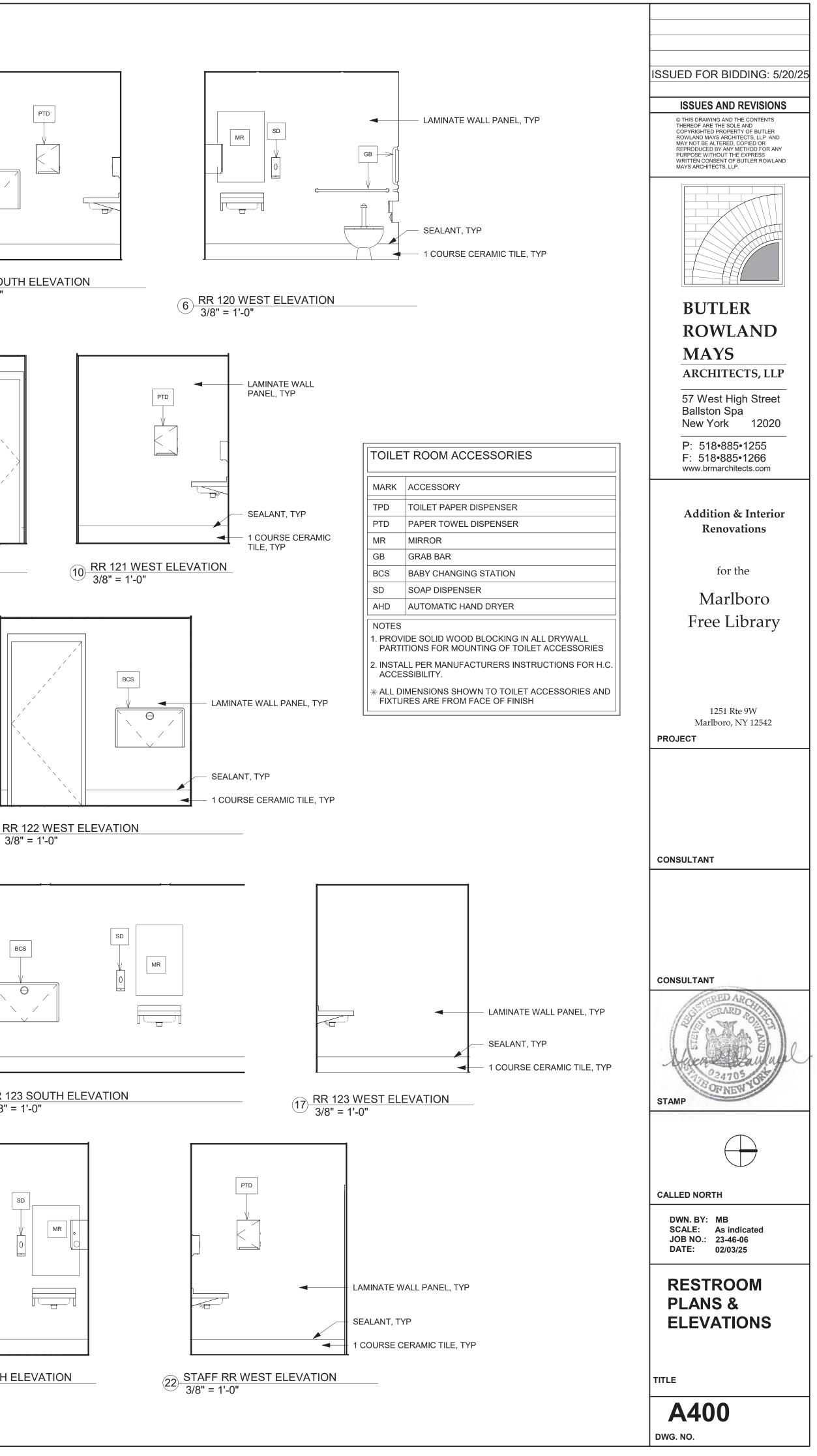


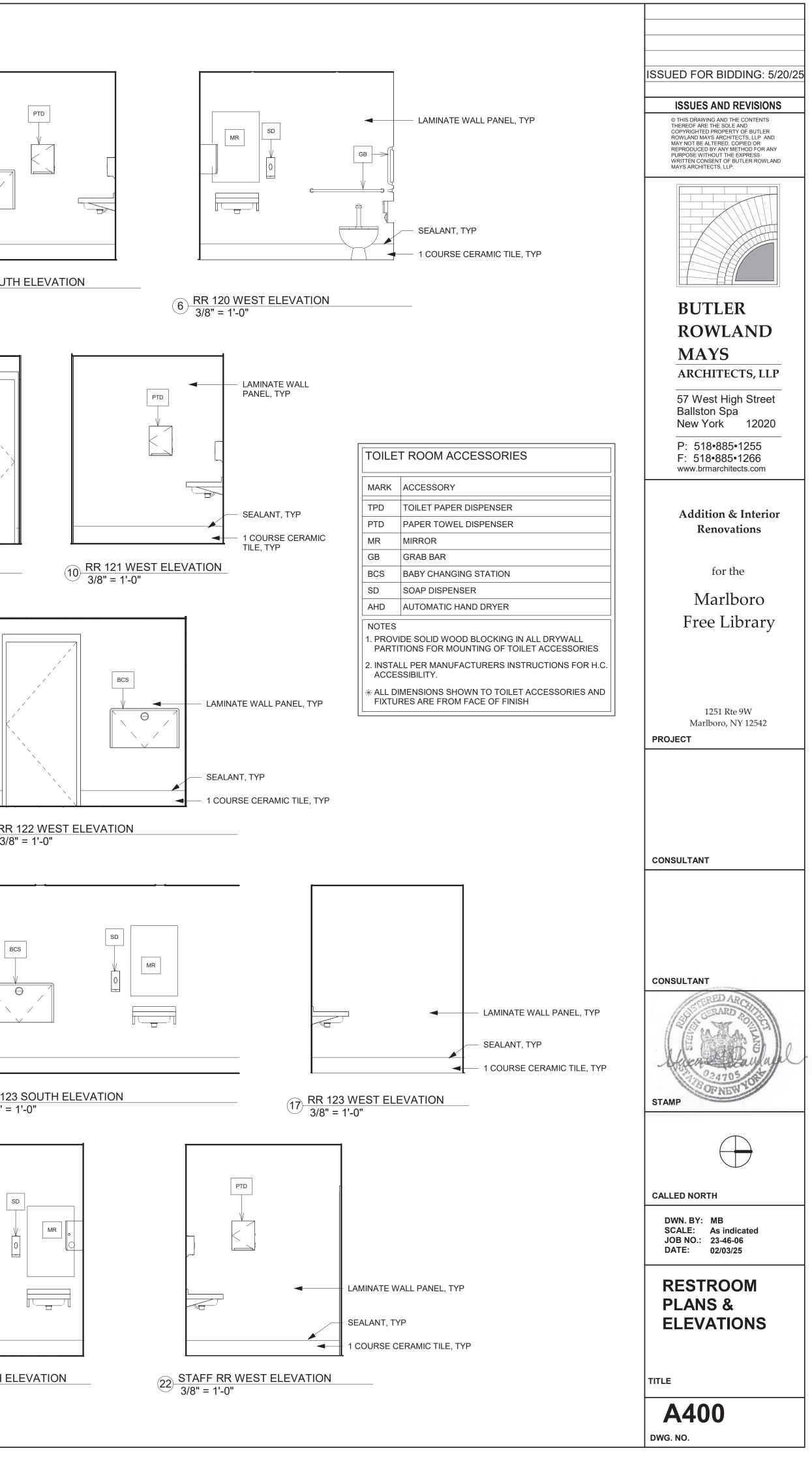
9 RR 121 SOUTH ELEVATION 3/8" = 1'-0"

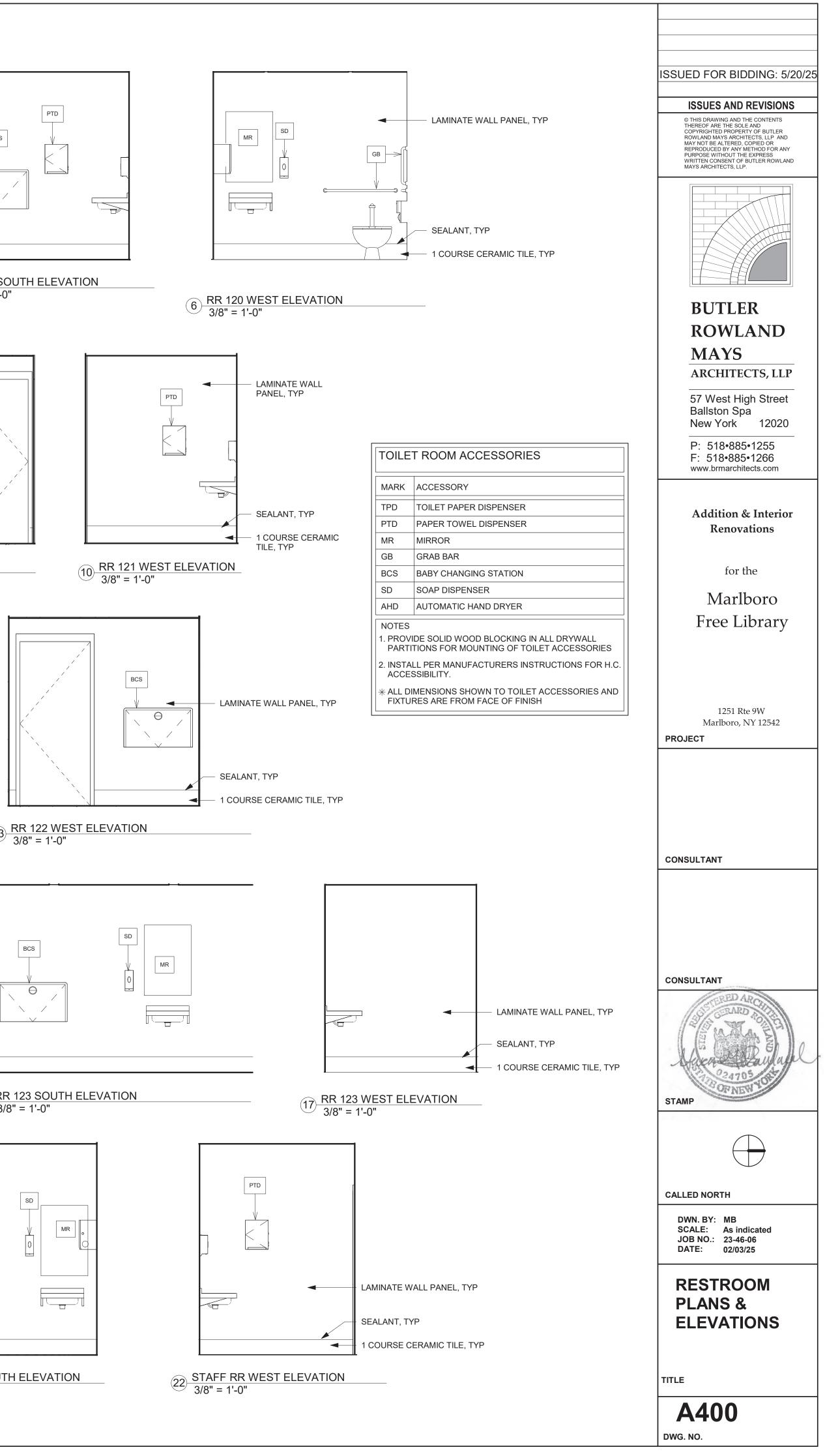


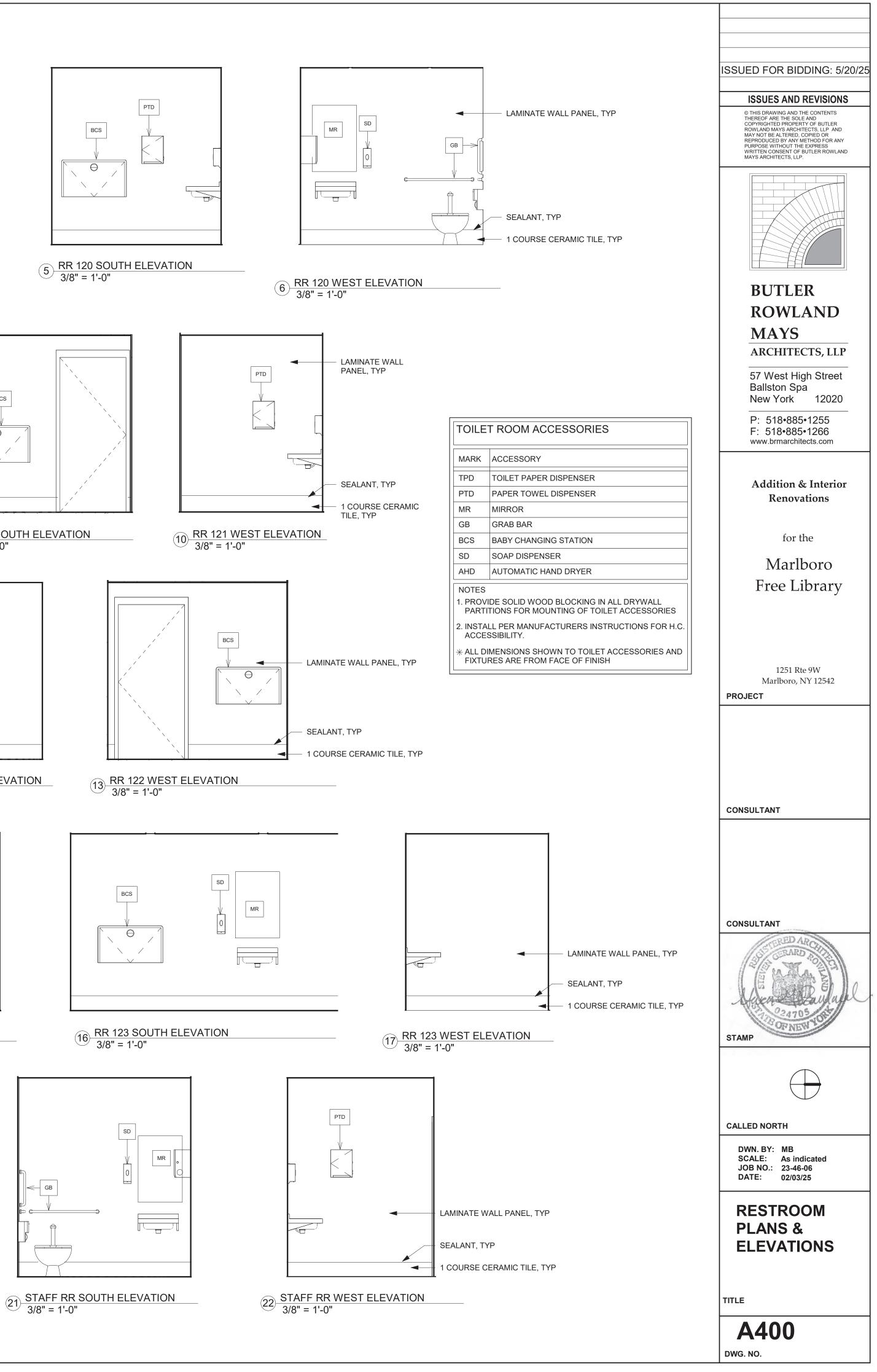


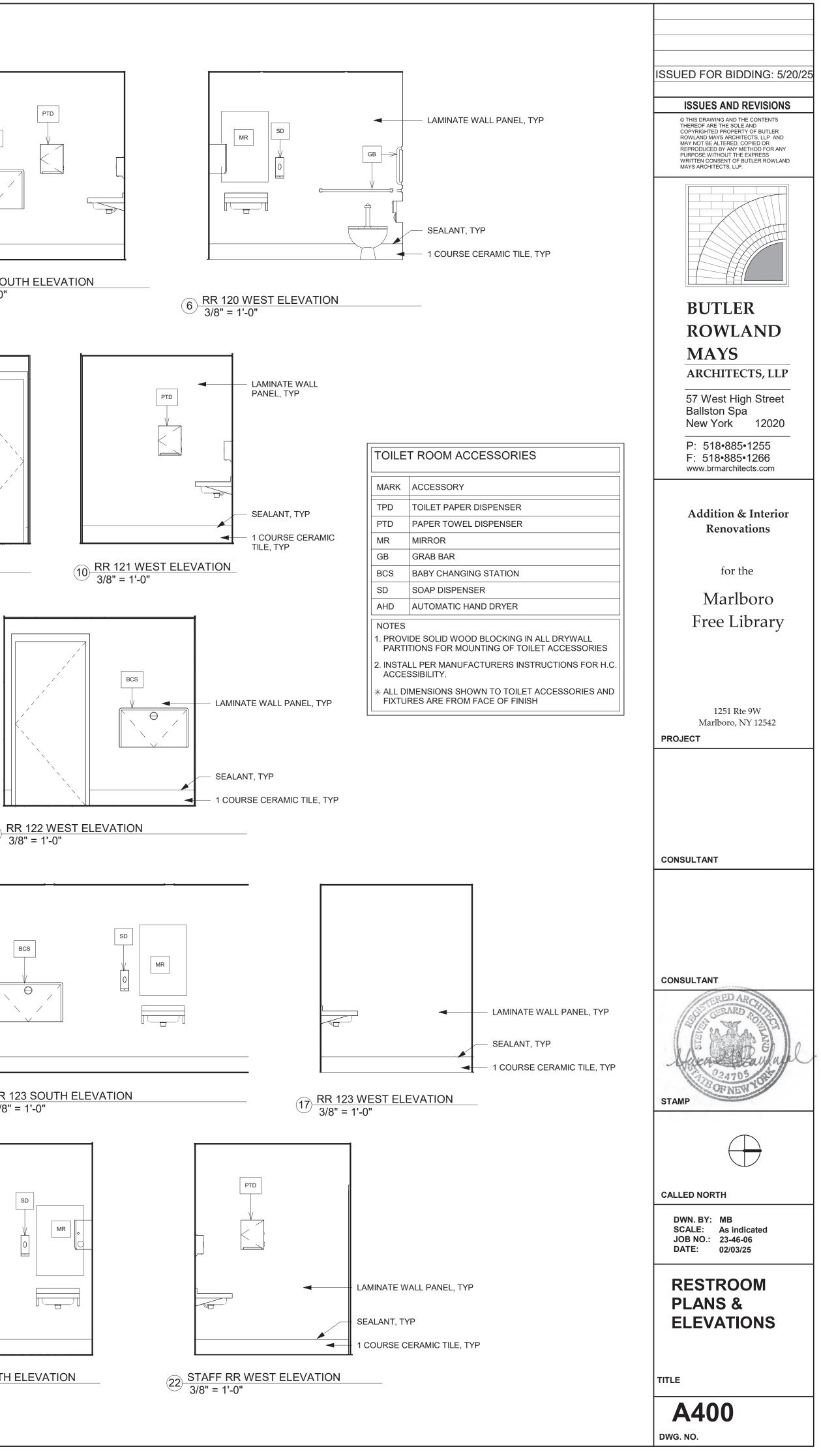


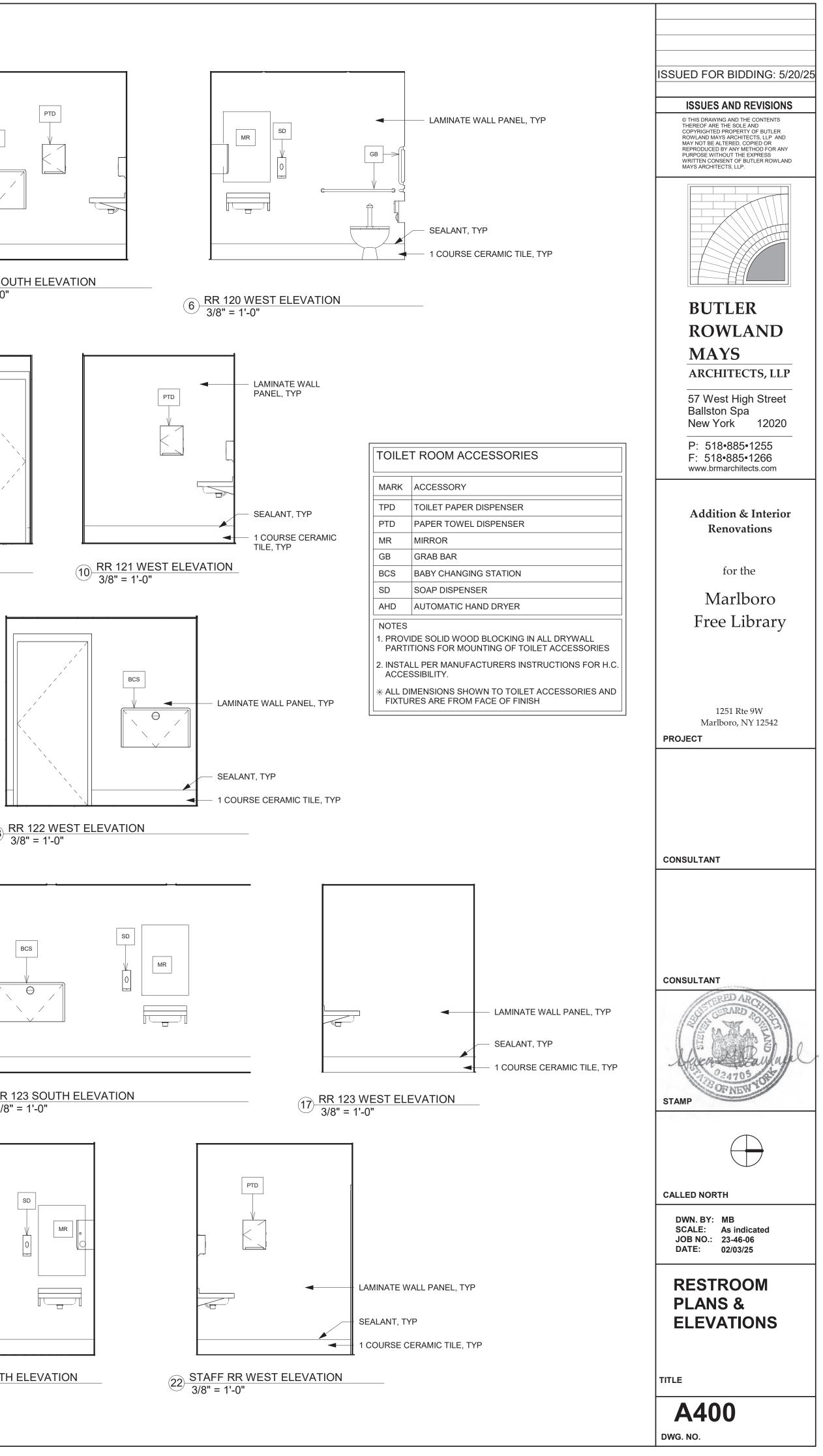


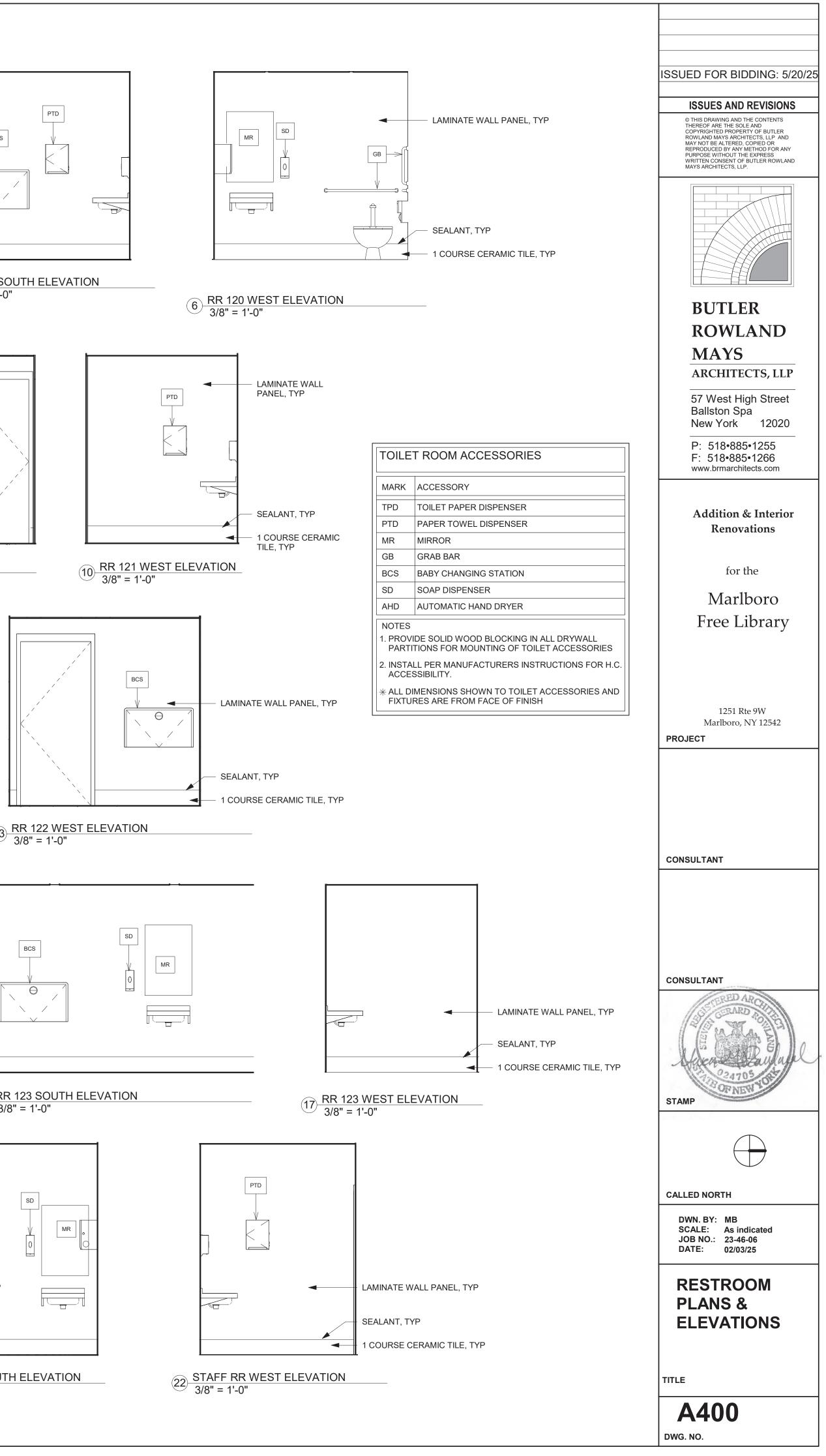















<── GB

7
BCS

