VINYL COMPOSITION				
		Dec durat O and	Standard	
VCT-1	TARKETT	Product Series:	Standard	
	www.tarkett.com	Number / Color:	1786 Cloudy Day	
	Destad Oscialia	Size:	12" x 12"	TYPICAL BACK OF HOUSE
	Rachel Cesario 610-301-5058	Thickness:	0.125"	FLOORING
	Rachel.Cesario@gmail.com	Installation:	Per Manufactures Recommendation	
		Remarks:		-
WALK-OFF MAT				
		Developed		I
WOM-1		Product Name:	All Access	VESTIBULE 019 & 027
		Number:	5T035 Portal Tile	
	SHAW CONTRACT	Size:	24" x 24"	
		Color:	Lava 34549	
	www.shawcontract.com	Finished Pile Thickness:	0.129"	
	Jigna Shah	Construction:	Multi-Level Pattern Loop	
	215-896-9508			
	jigna.shah@shawcontract.com	Backing:	Synthetic (Standard)	
		Installation Method:	Monolithic	
		Remarks:		
WALL COVERING				
WC-1				
				-
				NOT
				NOT USED
WC-2				
				NOT USED
				-
WC-3				
WC-3				-
				-
				-
				NOT USED
				-
				1
				1
WALL PROTECTION				
WP-1	MARLITE	Product Style:	Standard FRP (Fiberglass Reinforced Plastic)	
				4
	www.marlite.com	Size:	4' x 10' Panels; Edge Trim: M370	CATERING KITCHEN 103
	GREG LEARY	Color:	P440N Biscuit	
	330-243-7187	Thickness:	3/32"	
	gleary@marlite.com	Installation:	Install per manufacturer's installation insturctions with	
			recommended adhesive.	
		Remarks:	Install on all walls at 4'-0" AFF. Use edge trim above at top of	
			panel.	
WOOD				
WD-1		Style:	See Detail on Sheet 1/A9.2	
		Color:	Stained, STN-2	
		Size:	See Detail on Sheet 1/A9.2	MULTI-PURPOSE 111 -
		Installation:		WAINSCOTING
		Remarks:		
		Style:	See Detail on Sheet 1/A9.2	MULTI-PURPOSE 111 -
WD-2		Color:	Stained, STN-2	
WD-2		Color.		
WD-2		Size:	See Detail on Sheet 1/A9.2	
WD-2		Size:		WOOD BASE
WD-2			See Detail on Sheet 1/A9.2 Per Manufactures Recommendation	



LUXURY VINYL TILE

SUBFLOOR LEVELER-

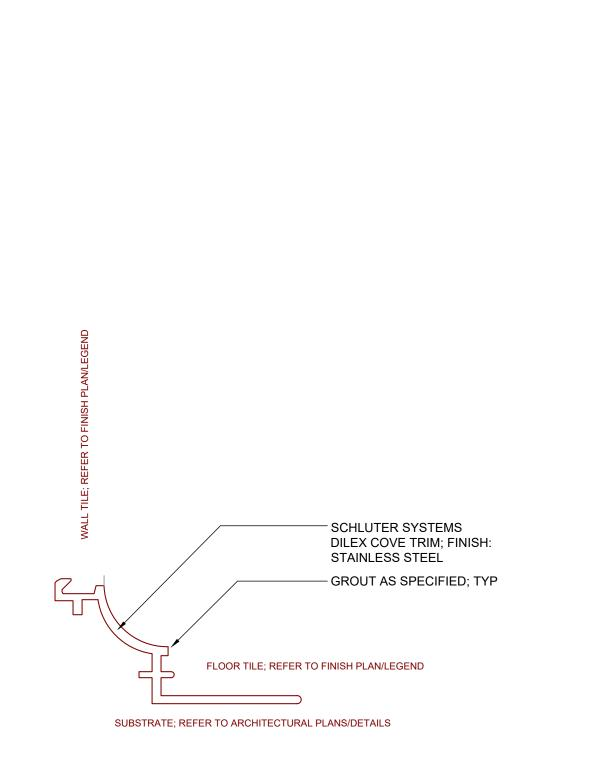
SYSTEM. IF SLOPE IS

NOT EXCEED 1:20


REQUIRED FOR FLUSH TRANSITION, SLOPE TO











2 \ 

4

A-11.4 NOT TO SCALE

A-11.4 NOT TO SCALE

## **CERAMIC TILE TO CERAMIC TRANSITION TS-1**

WHERE APPLICABLE

- SCHLUTER SYSTEMS

JOLLY TRIM; FINISH:

BRUSHED ANTIQUE

- GROUT AS SPECIFIED; TYP

BRONZE (ABGB)

CERAMIC TILE

WHERE APPLICABLE

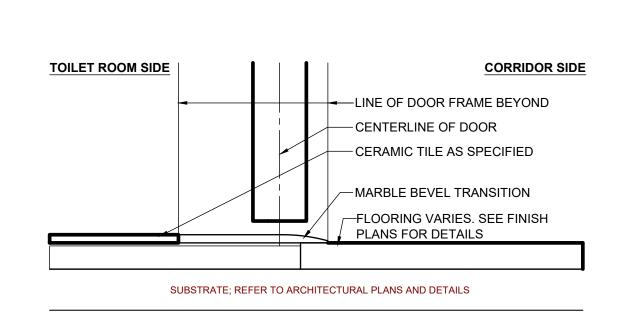
JOLLY TRIM; FINISH:

BRUSHED ANTIQUE

LUXURY VINYL TILE

- GROUT AS SPECIFIED; TYP

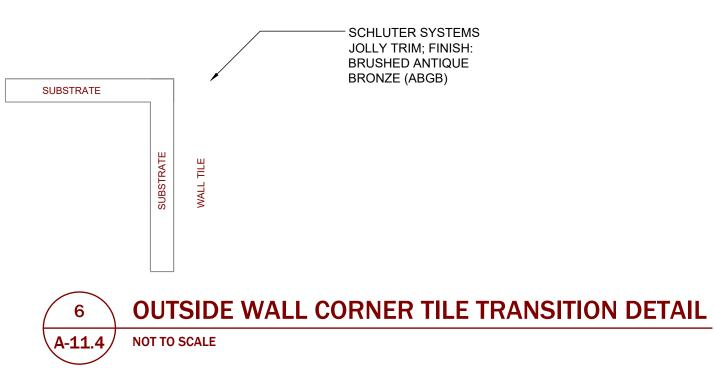
BRONZE (ABGB)



SINGLE HOLLYWOOD BEVEL TS-4

# SUBSTRATE; REFER TO ARCHITECTURAL PLANS AND DETAILS

### LVT TO CERAMIC TILE TRANSITION TS-3 A-11.4 NOT TO SCALE



#### VCT TO LVT TRANSITION TS-5 A-11.4 NOT TO SCALE

SUBSTRATE; REFER TO ARCHITECTURAL PLANS AND DETAILS

\_\_\_\_\_

VINYL COMP. TILE

SUBFLOOR LEVELER SYSTEM. IF SLOPE IS

REQUIRED FOR FLUSH TRANSITION, SLOPE TO NOT EXCEED 1:20

## -SEALANT -WALL PROTECTION W WP-1 ₹ б \_\_ ∧ -ALTRO SANITARY SEALANT AT EDGE -SHEET VINYL FLOORING F SV-1 CO -COVE FORMER

FLOOR FINISH; REFER TO FINISH PLAN/LEGEND

**INSIDE CORNER TILE TRANSITION DETAIL** 



#### FINISH SCHEDULE GENERAL NOTES

- - I. GC TO PROVIDE THE DOCUMENTED FINISHES OR APPROVED EQUAL. 2. GC TO HAVE PRE-PAINTING MEETING PRIOR TO START OF PAINTING.
  - 3. LOCATIONS NOTED IN SCHEDULE ARE FOR REFERENCE ONLY. REFER TO FINISH PLANS FOR FINISH LOCATIONS.

WALK-OFF MAT TO CERAMIC TILE TRANSITION TS-2

