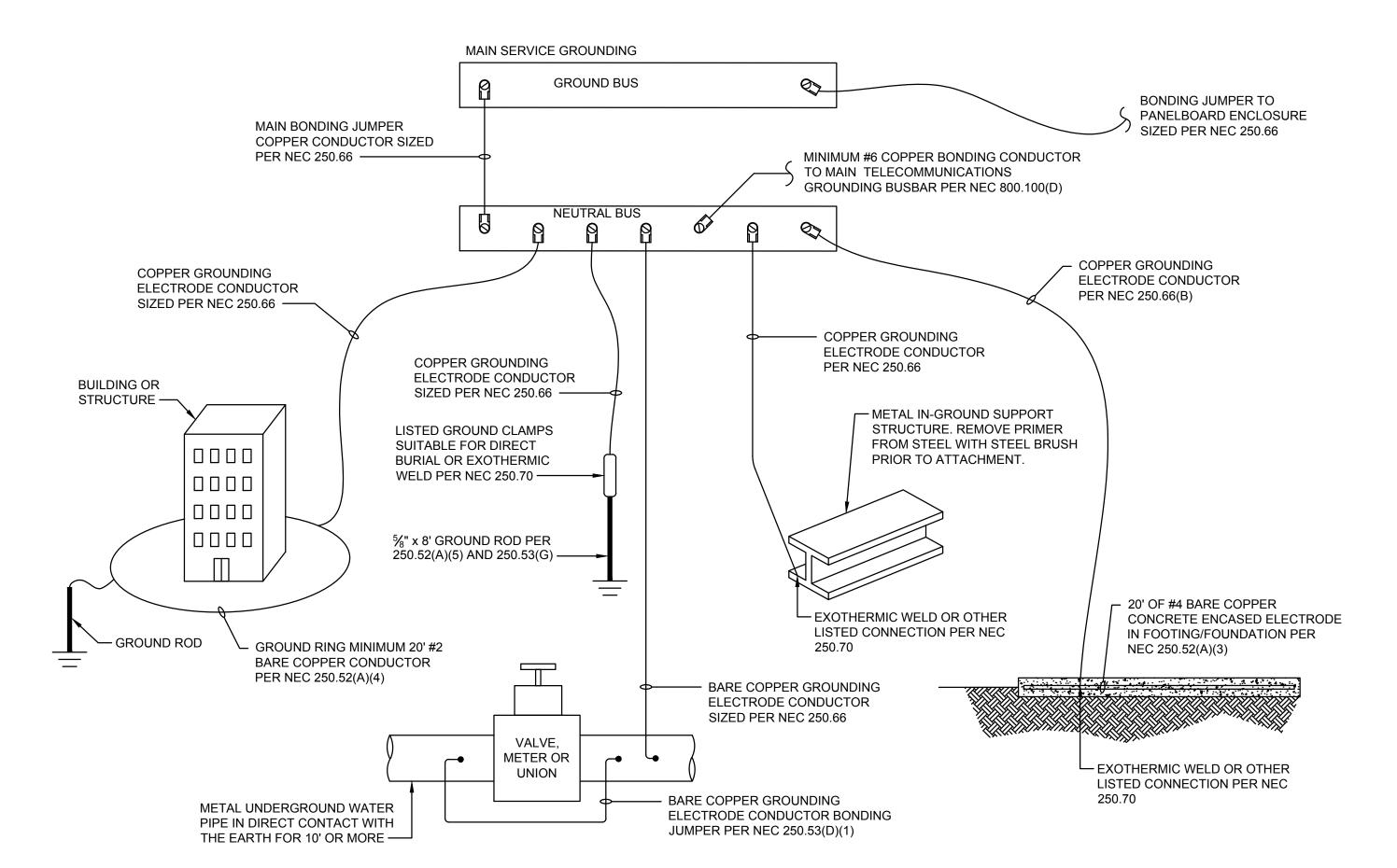
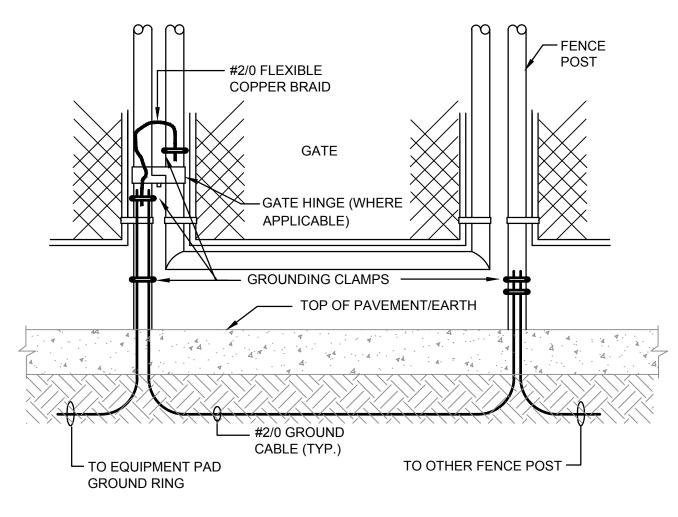
ALL GROUNDING ELECTRODES THAT ARE PRESENT SHALL BE BONDED TOGETHER TO FORM THE GROUNDING ELECTRODE SYSTEM. WHERE NONE OF THESE GROUNDING ELECTRODES EXIST. ONE OR MORE OF THE GROUNDING ELECTRODES SHALL BE INSTALLED. FURTHERMORE, IF THE ONLY ELECTRODE AVAILABLE IS THE WATER PIPE, A SUPPLEMENTAL ELECTRODE IS REQUIRED.





1. CONTRACTOR TO COORDINATE FENCE LOCATION AND INSTALLATION WITH ARCHITECT.

FENCE GROUNDING DETAIL

NOTES:

1. REFER TO CONTRACT DRAWING F-001 FOR ELECTRICAL LEGEND, ABBREVIATIONS, GENERAL NOTES, AND DRAWING LIST.

ARCHITECT

Architecture Landscape Architecture Planning

3743 Crescent Street, 3rd Floor Long Island City, New York 11101 Tel 212-337-0400 Fax 212-337-3567

di Domenico + Partners LLP

CIVIL PLANNING ENGINEER



JMC Planning Engineering Landscape Architecture & Land Surveying, PLLC 120 Bedford Road Armonk, New York 10504 Tel 914-273-5225 Fax 914-273-2102

MEP ENGINEER



Burns Engineering, PC. 1261 Broadway, Suite 708 New York, New York 10001 Tel 212-962-3503

STRUCTURAL ENGINEER



1385 Broadway, 20th FL New York, New York 10018



MANHATTAN BEER DISTRIBUTORS 20 DUNNIGAN DRIVE SUFFERN, NEW YORK

KEY PLAN

REV	DESCRIPTION	DATE
	ISSUED FOR DOB SUBMISSION	09/10/2021
	ISSUED FOR BID	10/15/2021
	ISSUED FOR PROGRESS	01/18/2022
	ISSUED FOR BID	08/30/2022

DI	RAWN BY :	M.DIMATTIA
CI	HECKED BY :	B.NEMCHEK
Al	PPROVED BY :	J.MIZRAHI
Di	ATE:	09/10/21
S	CALE:	NTS

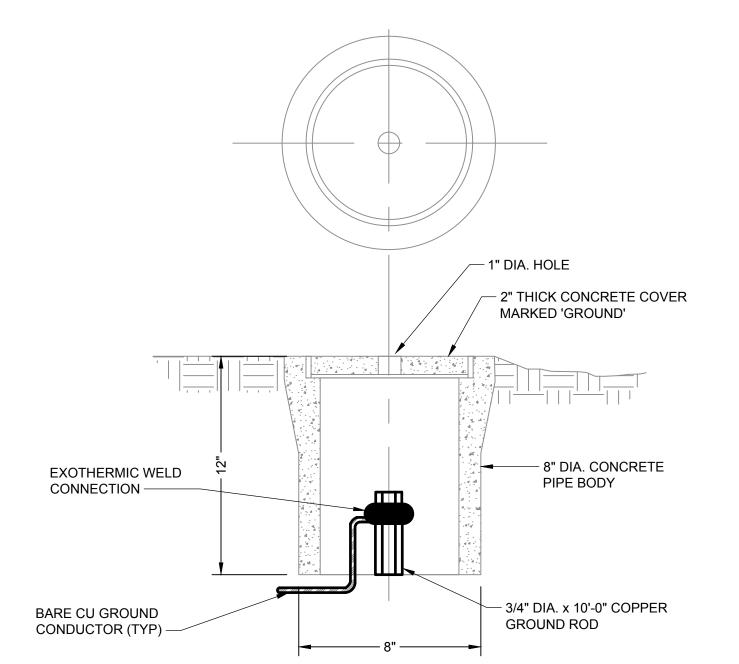
DRAWING TITLE:

ELECTRICAL GROUNDING DETAILS

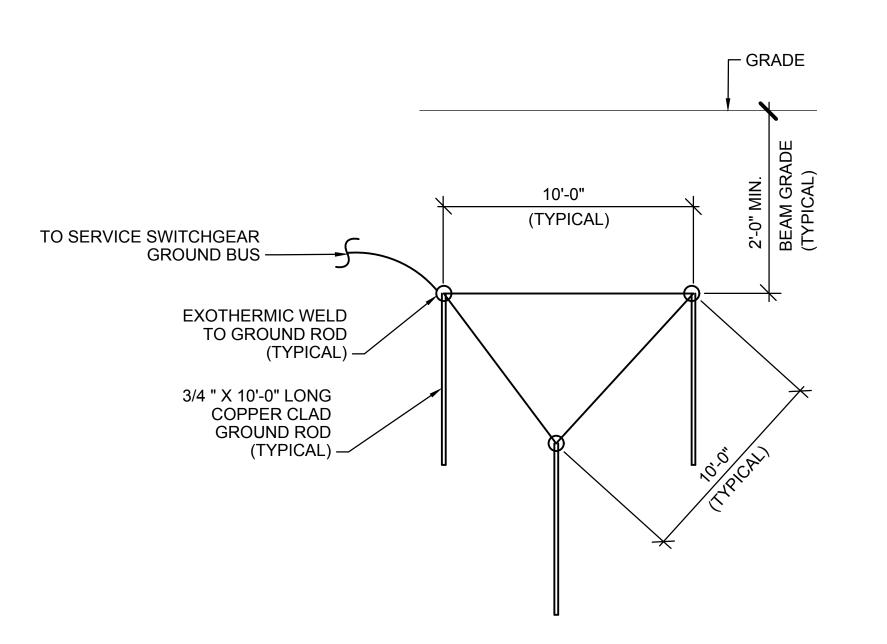
DWG NUMBER

E-501

GROUNDING ELECTRODE SYSTEM DETAIL







GROUND ROD COUNTERPOISE INSTALLATION DETAIL