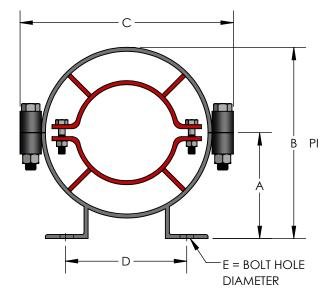
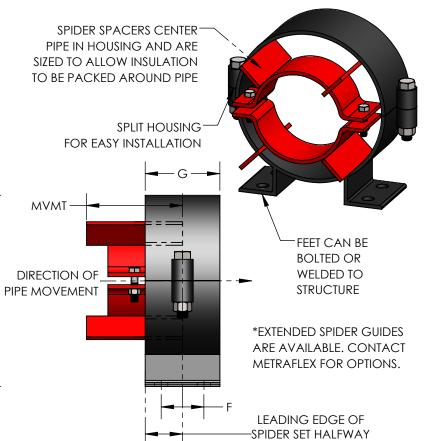
MODEL PGIV - 1.5" MAX INSULATION STYLE IV SPIDER TYPE GUIDE

GUIDE HARDWARE

MATERIAL: CARBON STEEL FINISH: ONE COAT OF PAINT MODELS 23-28 HAVE 2 BOLTS MODELS 29-36 HAVE 4 BOLTS

FOR COPPER TUBE CLAMPS USE MODEL PGIVC





PROVIDES LATERAL STABILITY TO THE PIPE TO PREVENT "BOWING".
GUIDES ARE NOT DESIGNED TO SUPPORT THE WEIGHT OF THE PIPE.

QTY	SIZE	INS	MODEL	Α	В	С	D	Е	F	G	MVMT	WEIGHT
	1/2"	1-1/2"	PGIV230050	3-1/2"	5-7/8"	6-1/8"	4-1/8"	5/8"	1-3/4"	3"	4"	7 LBS
	3/4"	1-1/2"	PGIV240075	4"	6-3/4"	7-1/8"	4-3/8"	5/8"	1-3/4"	3"	4"	8 LBS
	1"	1-1/2"	PGIV240100	4"	6-3/4"	7-1/8"	4-3/8"	5/8"	1-3/4"	3"	4"	8 LBS
4	1-1/4"	1-1/2"	PGIV240125	4''	6-3/4"	7-1/8"	4-3/8"	5/8"	1-3/4"	3"	4''	8 LBS
	1-1/2"	1-1/2"	PGIV240150	4"	6-3/4"	7-1/8"	4-3/8"	5/8"	1-3/4"	3"	4"	8 LBS
	2"	1-1/2"	PGIV250200	4-3/8"	7-5/8"	8-1/8"	5-1/8"	5/8"	1-3/4"	3"	4"	9 LBS
	2-1/2"	1-1/2"	PGIV250250	4-3/8"	7-5/8"	8-1/8"	5-1/8"	5/8"	1-3/4"	3"	4''	9 LBS
	3"	1-1/2"	PGIV260300	5-1/4"	9-1/4"	10-1/8"	6-1/8"	5/8"	1-3/4"	3"	4"	11 LBS
	4''	1-1/2"	PGIV260400	5-1/4"	9-1/4"	10-1/8"	6-1/8"	5/8"	1-3/4"	3"	4"	11 LBS
	5''	1-1/2"	PGIV270500	6-1/4"	11-5/8"	12-1/8"	7''	5/8"	2-3/4"	4"	6"	17 LBS
	6''	1-1/2"	PGIV270600	6-1/4"	11-5/8"	12-1/8"	7''	5/8"	2-3/4"	4"	6"	17 LBS
	8''	1-1/2"	PGIV280800	7''	13-3/8"	14-1/8"	8-1/4"	5/8"	2-3/4"	4''	6"	20 LBS
	10"	1-1/2"	PGIV301000	8-7/8"	1 <i>7</i> ''	18-1/8"	10-7/8"	3/4"	4''	6"	8"	48 LBS
	12"	1-1/2"	PGIV311200	9-3/4"	18-3/4"	20-1/8"	11-7/8"	3/4"	4''	6"	8"	54 LBS
	14"	1-1/2"	PGIV321400	10-7/8"	21"	22-1/8"	11-3/4"	3/4"	4''	6"	8"	61 LBS
	16"	1-1/2"	PGIV331600	12-1/8"	23-1/8"	24-1/8"	14-1/2"	7/8"	6"	8"	8"	89 LBS
	18"	1-1/2"	PGIV341800	13"	25"	26-1/8"	15-1/2"	7/8"	6"	8"	8"	102 LBS
	20"	1-1/2"	PGIV352000	14-3/4"	27-3/4"	28-1/8"	17-1/8"	1-1/8"	6"	8"	12"	110 LBS
	24"	1-1/2"	PGIV362400	16-1/2"	31-1/2"	32-1/8"	19-1/4"	1-1/8"	6"	8"	12"	150 LBS

CUSTOMER:______
PROJECT:_____

ENGINEER:

REV. 1	INSTALL IMA	AGE UPDAT	ED	DATE	6/11/2020				
Me for pipes in		$\mathbf{I} \longrightarrow \mathbf{V}$	CHICA TEL: 312 FAX: 31	GO, IL 2-738-3 2-738-	3800				
MODEL DOW									

INTO HOUSING

MODEL PGIV

STYLE IV SPIDER TYPE GUIDE FOR 1-1/2" MAX INSULATION

DRAWN BY: DKISH

APPROVED: JC

DATE: 4/3/2018

SCALE: DRAWING NUMBER:

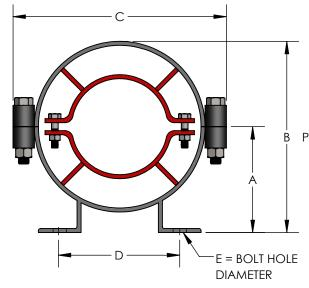
CALE: DRAWING NUMBER:
N/A PGIV-INS1.5-REV1

MODEL PGIV - 2" MAX INSULATION STYLE IV SPIDER TYPE GUIDE

GUIDE HARDWARE

MATERIAL: CARBON STEEL FINISH: ONE COAT OF PAINT MODELS 23-28 HAVE 2 BOLTS MODELS 29-36 HAVE 4 BOLTS

FOR COPPER TUBE CLAMPS USE MODEL PGIVC



SPIDER SPACERS CENTER PIPE IN HOUSING AND ARE SIZED TO ALLOW INSULATION TO BE PACKED AROUND PIPE SPLIT HOUSING FOR EASY INSTALLATION MVMT . FEET CAN BE **BOLTED OR** WELDED TO **DIRECTION OF STRUCTURE** PIPE MOVEMENT *EXTENDED SPIDER GUIDES ARE AVAILABLE. CONTACT METRAFLEX FOR OPTIONS. LEADING EDGE OF

PROVIDES LATERAL STABILITY TO THE PIPE TO PREVENT "BOWING". GUIDES ARE NOT DESIGNED TO SUPPORT THE WEIGHT OF THE PIPE.

QTY	SIZE	INS	MODEL	Α	В	С	D	Е	F	G	MVMT	WEIGHT
	1/2"	2"	PGIV240050	4''	6-3/4"	7-1/8"	4-3/8"	5/8"	1-3/4"	3"	4"	8 LBS
	3/4"	2"	PGIV250075	4-3/8"	7-5/8"	8-1/8"	5-1/8"	5/8"	1-3/4"	3"	4"	9 LBS
	1"	2"	PGIV250100	4-3/8"	7-5/8"	8-1/8"	5-1/8"	5/8"	1-3/4"	3"	4"	9 LBS
	1-1/4"	2"	PGIV250125	4-3/8"	7-5/8"	8-1/8"	5-1/8"	5/8"	1-3/4"	3"	4''	9 LBS
	1-1/2"	2"	PGIV250150	4-3/8"	7-5/8"	8-1/8"	5-1/8"	5/8"	1-3/4"	3"	4''	9 LBS
	2"	2"	PGIV260200	5-1/4"	9-1/4"	10-1/8"	6-1/8"	5/8"	1-3/4"	3"	4''	11 LBS
	2-1/2"	2"	PGIV260250	5-1/4"	9-1/4"	10-1/8"	6-1/8"	5/8"	1-3/4"	3"	4"	11 LBS
	3"	2"	PGIV260300	5-1/4"	9-1/4"	10-1/8"	6-1/8"	5/8"	1-3/4"	3"	4"	11 LBS
	4"	2"	PGIV270400	6-1/4"	11-5/8"	12-1/8"	7''	5/8"	2-3/4"	4"	6"	17 LBS
	5"	2"	PGIV270500	6-1/4"	11-5/8"	12-1/8"	7''	5/8"	2-3/4"	4"	6"	17 LBS
	6"	2"	PGIV280600	7''	13-3/8"	14-1/8"	8-1/4"	5/8"	2-3/4"	4''	6"	20 LBS
	8"	2"	PGIV290800	7-7/8"	15-1/8"	16-1/8"	9-7/8"	3/4"	4''	6"	8"	40 LBS
	10"	2"	PGIV301000	8-7/8"	1 <i>7</i> ''	18-1/8"	10-7/8"	3/4"	4''	6"	8"	48 LBS
	12"	2"	PGIV311200	9-3/4"	18-3/4"	20-1/8"	11-7/8"	3/4"	4''	6"	8"	54 LBS
	14"	2"	PGIV321400	10-7/8"	21"	22-1/8"	11-3/4"	3/4"	4''	6"	8"	61 LBS
	16"	2"	PGIV331600	12-1/8"	23-1/8"	24-1/8"	14-1/2"	7/8"	6"	8"	8"	89 LBS
	18"	2"	PGIV341800	13"	25"	26-1/8"	15-1/2"	7/8"	6"	8"	8"	102 LBS
	20"	2"	PGIV352000	14-3/4"	27-3/4"	28-1/8"	17-1/8"	1-1/8"	6"	8"	12"	110 LBS
	24"	2"	PGIV362400	16-1/2"	31-1/2"	32-1/8"	19-1/4"	1-1/8"	6"	8"	12"	150 LBS

CUSTOMER:_____

PROJECT:_

ENGINEER: SAGE - Engineering



2323 W. HUBBARD ST. CHICAGO, IL 60612 TEL: 312-738-3800 • FAX: 312-738-0415 WWW.METRAFLEX.COM

DATE 6/11/2020

SPIDER SET HALFWAY
INTO HOUSING

MODEL PGIV

STYLE IV SPIDER TYPE GUIDE FOR 2" MAX INSULATION

DRAWN BY: **DKISH**APPROVED: **JC**DATE: **4/3/2018**APPROVED: **JC**

SCALE: DRAWING NUMBER: PGIV-INS2-REV1